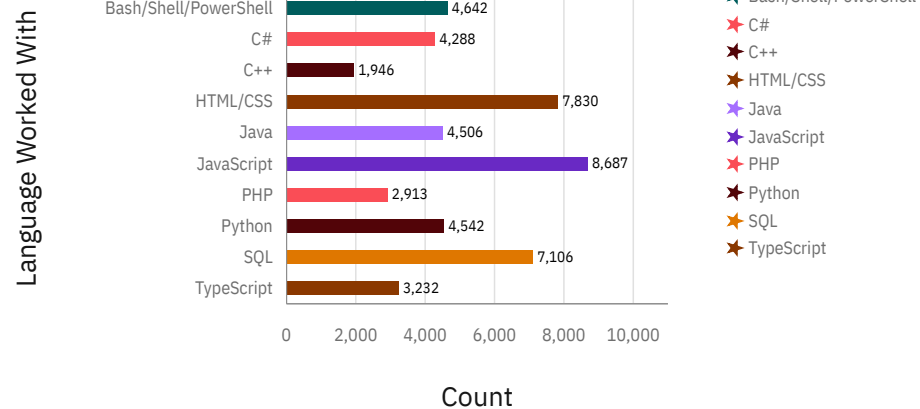


### Top Ten Languages Worked With By Respondents



Database	Count
Elasticsearch	1,954
Firebase	1,314
MariaDB	1,709
Microsoft SQL Server	4,110
MongoDB	3,016
MySQL	5,469
Oracle	1,744
PostgreSQL	4,097
Redis	2,508
SQLite	3,248

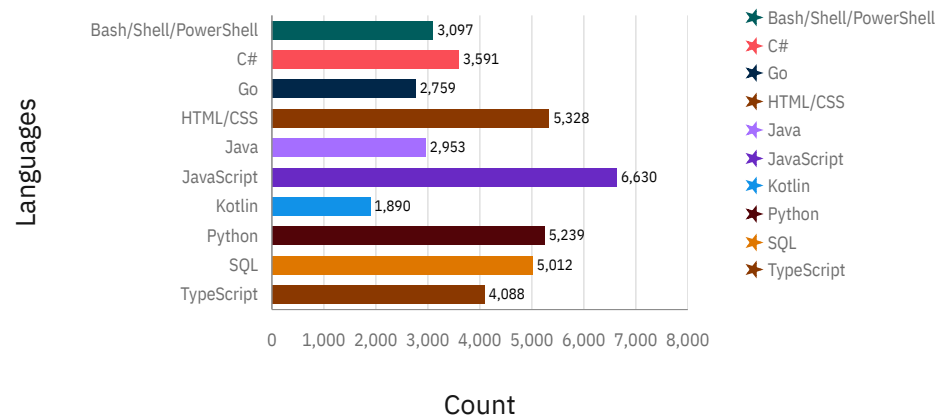
A word cloud of various technologies and platforms. The words are of different sizes and colors, arranged in a circular pattern. The largest words are 'Linux', 'Windows', 'Docker', 'Slack', 'AWS', 'Android', 'MacOS', 'Google Cloud Platform', 'Microsoft Azure', 'Heroku', 'WordPress', 'Raspberry Pi', 'Arduino', 'Kubernetes', 'iOS', 'IBM Cloud or Watson', and 'Other(s):'. The colors include blue, red, purple, green, brown, and pink.

A bubble chart illustrating the popularity of various JavaScript frameworks and libraries. The bubbles are arranged in a circular pattern, with jQuery being the largest, followed by Angular/An..., React.js, and ASP.NET. Other smaller bubbles include F..., V..., Expr..., D..., and Spr....

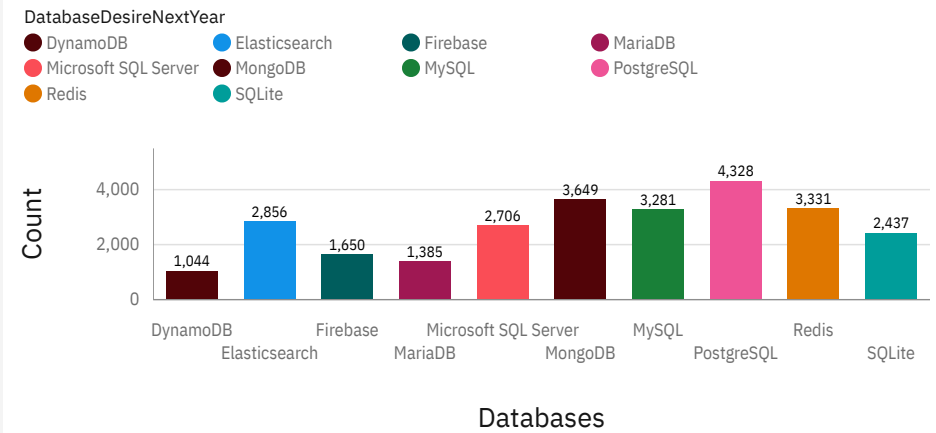
Framework/Library	Relative Popularity (Bubble Size)
jQuery	High
Angular/An...	Medium-High
React.js	Medium
ASP.NET	Medium
F...	Low
V...	Low
Expr...	Low
D...	Low
Spr...	Low

## Future Technology Trend

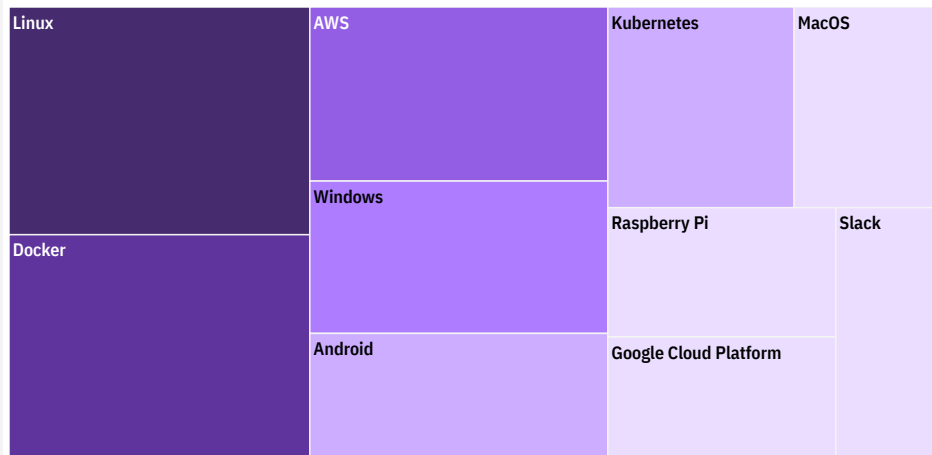
Top 10 Languages Desired Next Year By Respondents



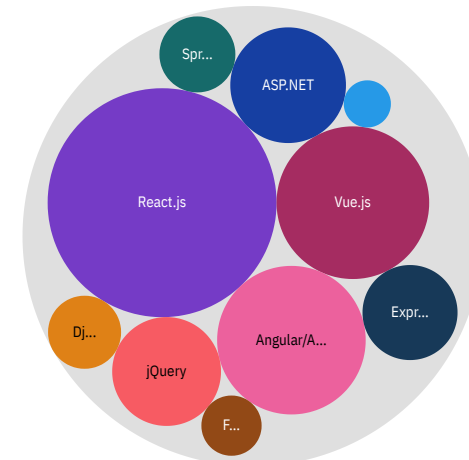
Top 10 Databases Desired by Respondents to Work With Next Year



Top 10 Platforms Desired by Respondents to Work With Next Year

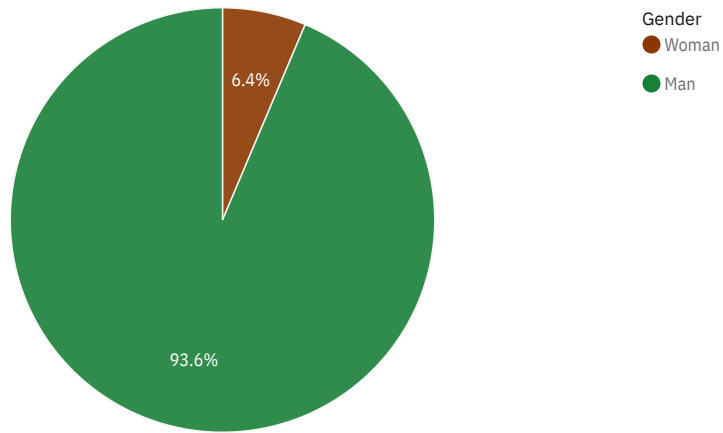


Top 10 WebFrame Desired By Respondents to Work With Next Year

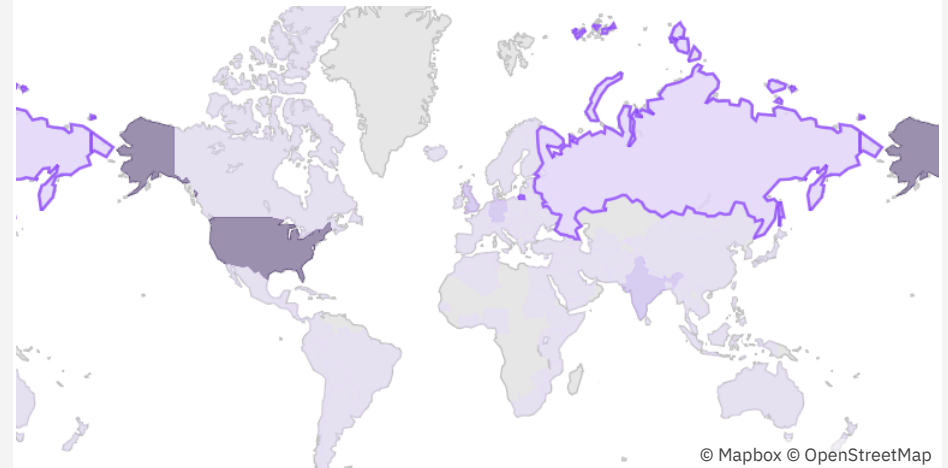


## Demographics

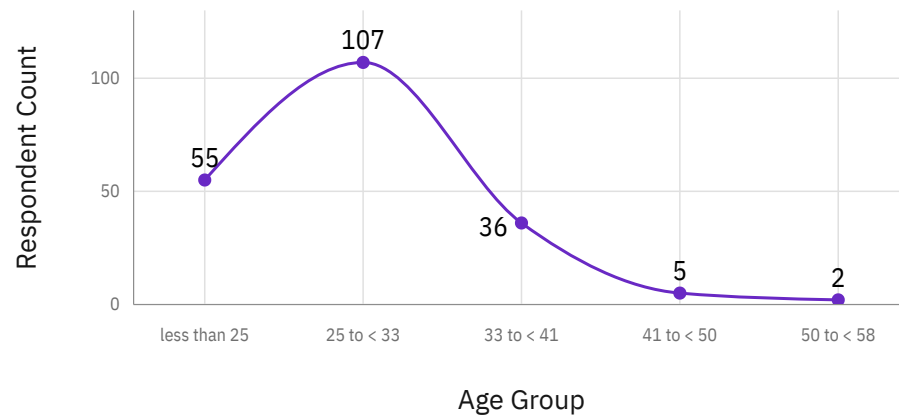
Respondent classified by Gender



Respondent By Regions



Respondent by Age Group



Respondents Count by Gender and classified by Formal Education Level

