

**FILTER PANEL**

Outlet Location Type  
All

Outlet Size  
All

Item Type  
All



Ecommerce  
Domain

\$1.20M

TOTAL SALES

\$141

AVG SALES

8523

NO OF ITEMS

3.9

AVG RATING

Total Sales Avg Sales No of Items Avg Rating Avg Rating

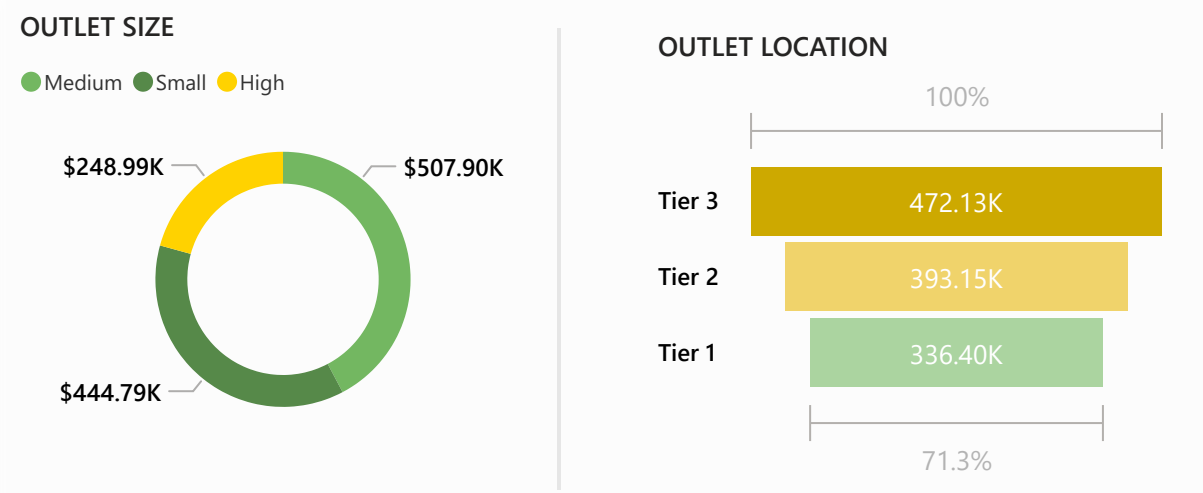
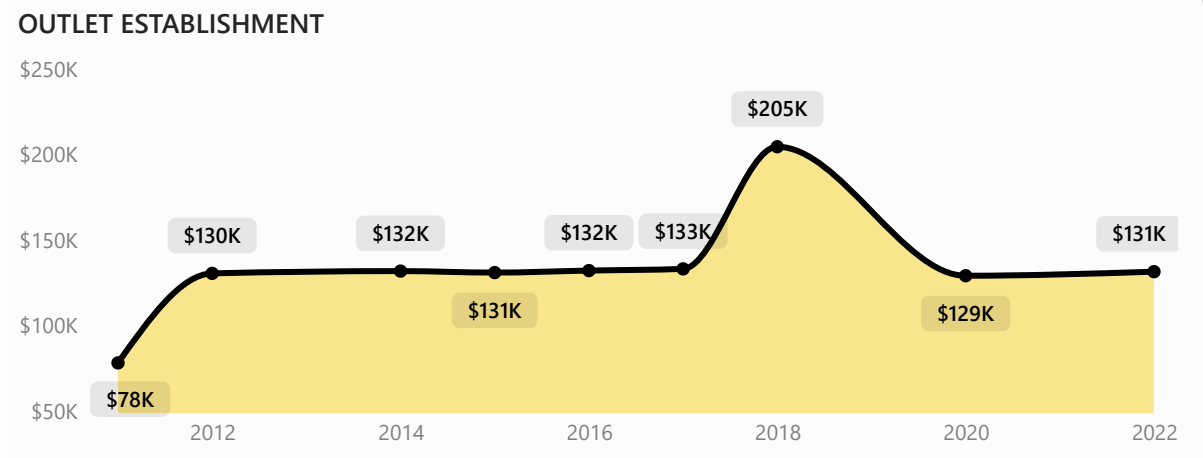
FAT CONTENT

Low Fat Regular

ITEM TYPE

FAT BY OUTLET

Outlet Location Type



OUTLET TYPE

Outlet Type	Total Sales	No of Items	Avg Sales	Avg Rating	Item Visibility
Supermarket Type3	\$130.71K	935	\$140	4	0.06
Supermarket Type2	\$131.48K	928	\$142	4	0.06
Supermarket Type1	\$787.55K	5577	\$141	4	0.06
Grocery Store	\$151.94K	1083	\$140	4	0.10

### FILTER PANEL

Outlet Location Type

All

Outlet Size

All

Item Type

All



Ecommerce  
Domain

**\$1.20M**

TOTAL SALES



**\$141**

AVG SALES



**8523**

NO OF ITEMS



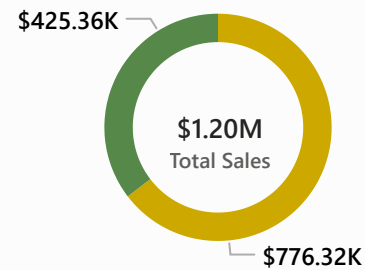
**3.9**

AVG RATING



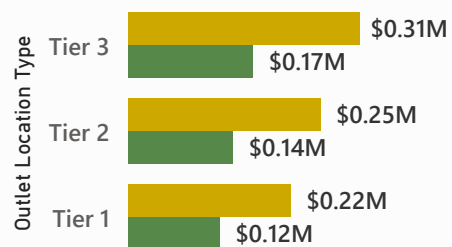
#### FAT CONTENT

Low Fat Regular

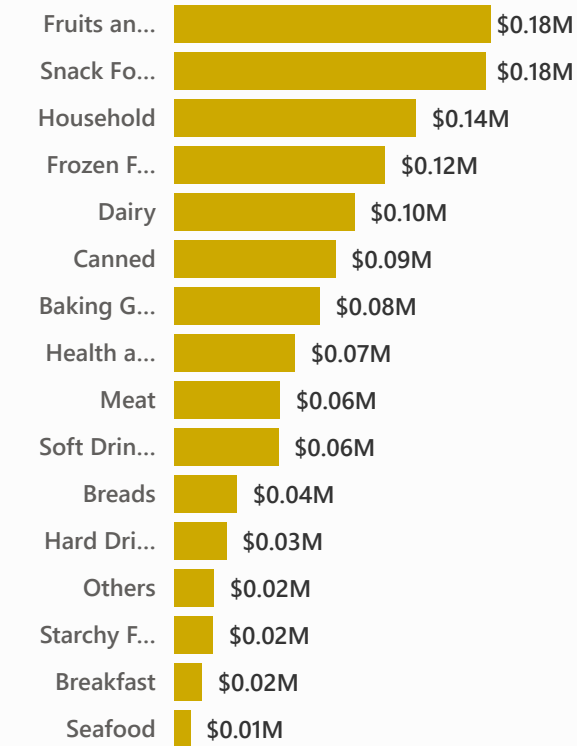


#### FAT BY OUTLET

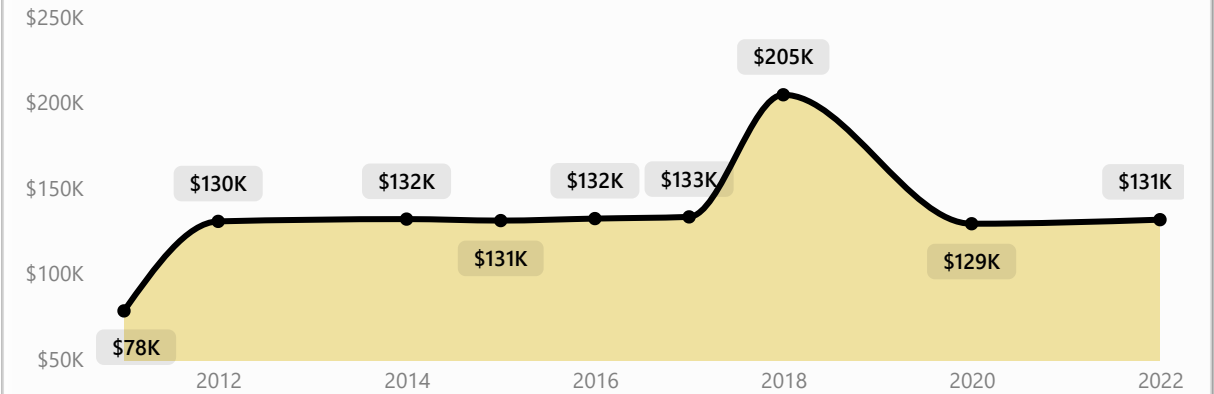
Low Fat Regular



#### ITEM TYPE

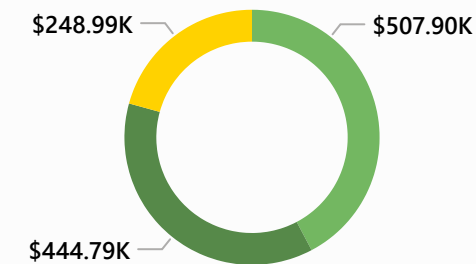


#### OUTLET ESTABLISHMENT

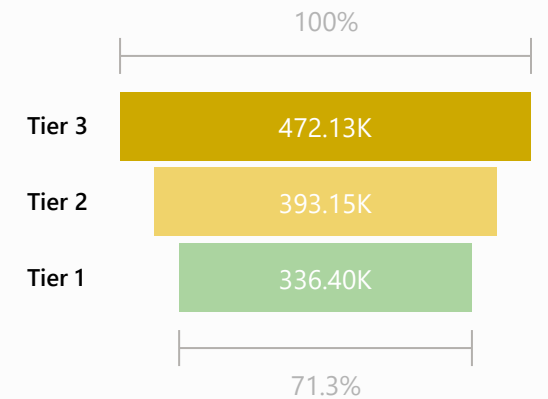


#### OUTLET SIZE

Medium Small High



#### OUTLET LOCATION



#### OUTLET TYPE

Outlet Type	Total Sales	No of Items	Avg Sales	Avg Rating	Item Visibility
Supermarket Type3	\$130.71K	935	\$140	4	0.06
Supermarket Type2	\$131.48K	928	\$142	4	0.06
Supermarket Type1	\$787.55K	5577	\$141	4	0.06
Grocery Store	\$151.94K	1083	\$140	4	0.10

**FILTER PANEL**

Outlet Location Type

Tier 2

Outlet Size

All

Item Type

All



Ecommerce  
Domain

**\$393.15K**

TOTAL SALES



**\$141**

AVG SALES



**2785**

NO OF ITEMS

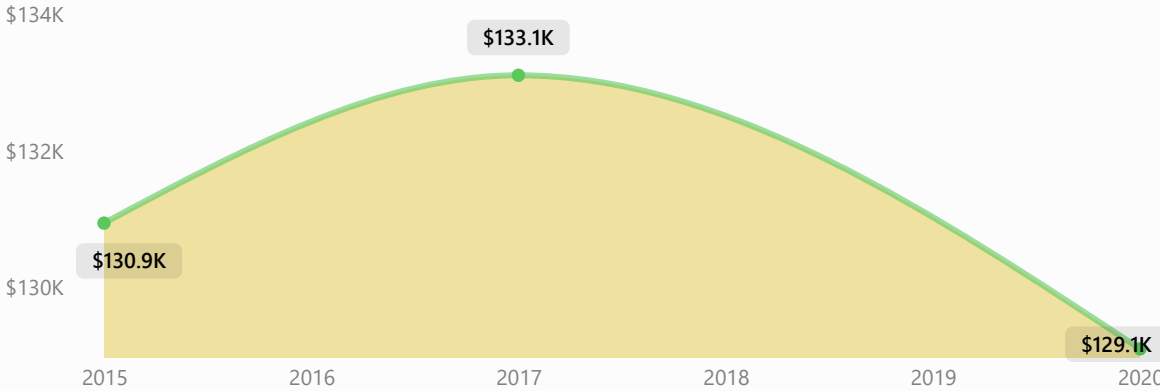


**3.9**

AVG RATING

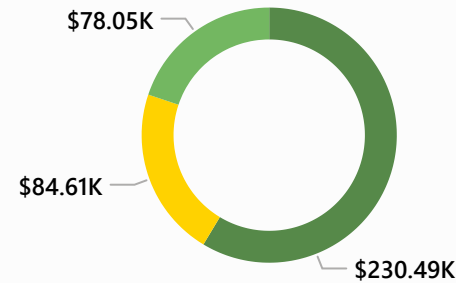


**OUTLET ESTABLISHMENT**



**OUTLET SIZE**

● Small ● High ● Medium



**OUTLET LOCATION**

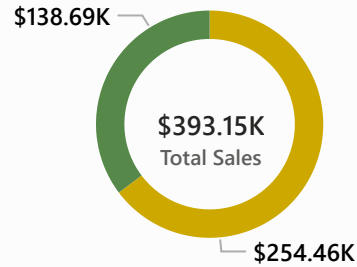
Tier 2 393.15K

**OUTLET TYPE**

Outlet Type	Total Sales	No of Items	Avg Sales	Avg Rating	Item Visibility
Supermarket Type1	\$393.15K	2785	\$141	4	0.06

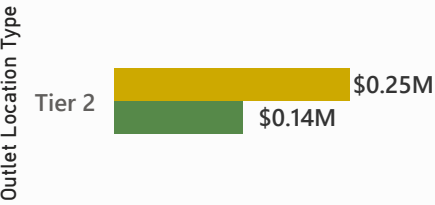
**FAT CONTENT**

● Low Fat ● Regular



**FAT BY OUTLET**

● Low Fat ● Regular



**ITEM TYPE**

