

BANK LOAN REPORT | SUMMARY



Total Loan Applications

38.6K

MTD

4.3K

Total Funded Amount

\$435.8M

MTD

\$54.0M

Total Amount Received

\$473.1M

MTD

\$58.1M

Average Interest Rate

12.05%

MTD

12.4%

Average DTI

13.3%

MTD

13.7%

SUMMARY

OVERVIEW

State

All



Grade

All

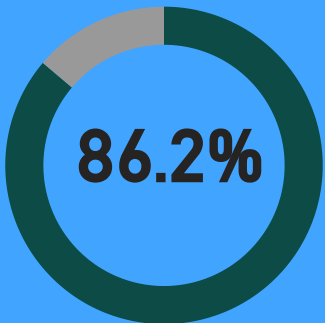


Purpose

All



Good Loan Issued



Good loan Application Count

33.2K

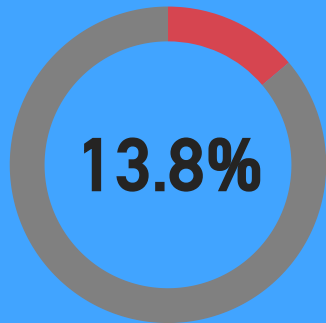
Good Loan Funded Amount

\$370.2M

Good Loan Received Amount

\$435.8M

Bad Loan Issues



Bad Loan Applications Count

5.33K

Bad Loan Funded Amount

\$65.5M

Bad Loan Amount Received

\$37.28M

Loan Status

loan_status	Count of id	Sum of loan_amount	Sum of total_payment	MTD Total Funded Amount	MTD Total Amount	Average of int_rate	Average of dti
Charged Off	5333	\$6,55,32,225	\$3,72,84,763	\$87,32,775	\$53,24,211	13.88%	14.00%
Current	1098	\$1,88,66,500	\$2,41,99,914	\$39,46,625	\$49,34,318	15.10%	14.72%
Fully Paid	32145	\$35,13,58,350	\$41,15,86,256	\$4,13,02,025	\$4,78,15,851	11.64%	13.17%
Total	38576	\$43,57,57,075	\$47,30,70,933	\$5,39,81,425	\$5,80,74,380	12.05%	13.33%

BANK LOAN REPORT | OVERVIEW



Total Loan Applications

38.6K

MTD

4.3K

Total Funded Amount

\$435.8M

MTD

\$54.0M

Total Amount Received

\$473.1M

MTD

\$58.1M

Average Interest Rate

12.05%

MTD

12.4%

Average DTI

13.3%

MTD

13.7%

MENU

SUMMARY

OVERVIEW

Select Measure

Total Loan Applica... ▾

State

All ▾

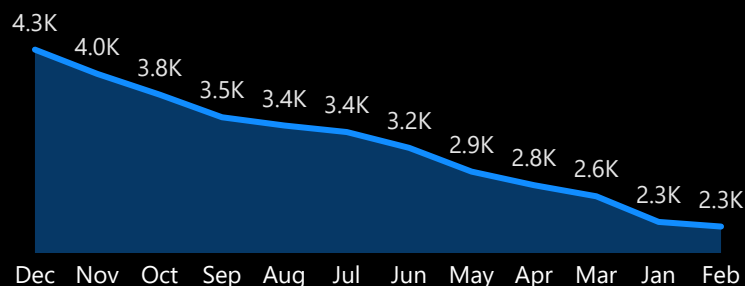
Grade

All ▾

Purpose

All ▾

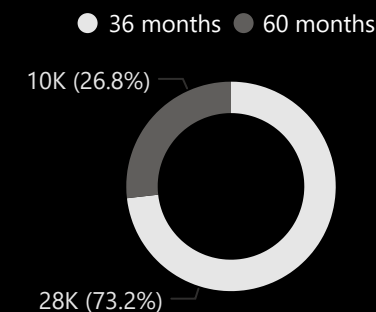
Total Loan Applications by MOnth



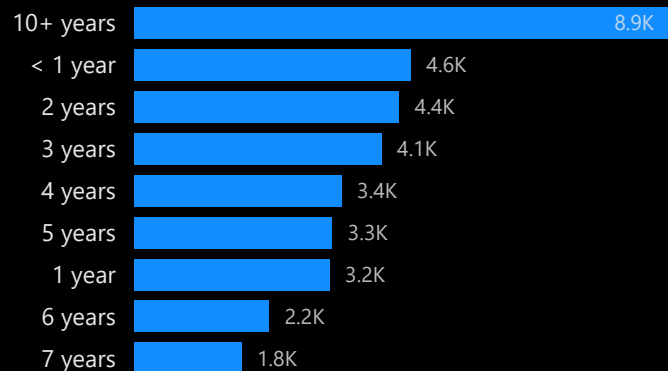
Total Loan Applications by address_state



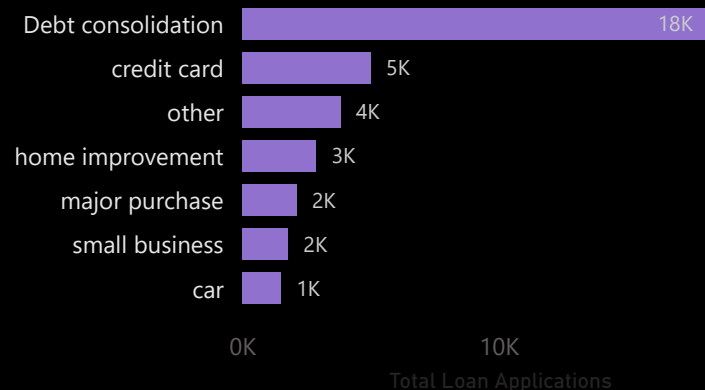
Total Loan Applications by term



Total Loan Applications by emp_length



Total Loan Applications by purpose



Total Loan Applications by home_ownership

