

# Techno Edge Sales Analysis Report

2,297K

Sum of Sales

1.56K

Sum of Discount

9994

Count of Order ID

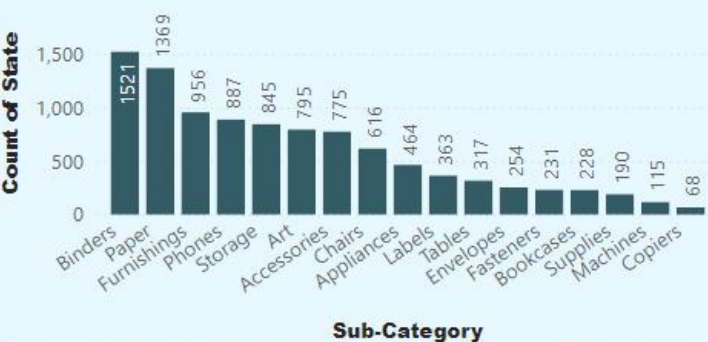
38K

Sum of Quantity

286.40K

Sum of Profit

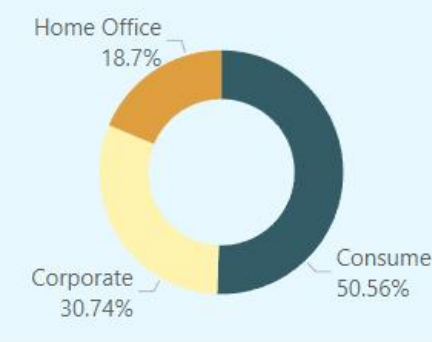
Count of State by Sub-Category



Sum of Sales by State



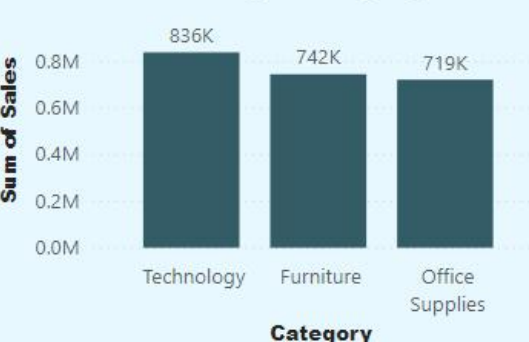
Sum of Sales by Segment



Sum of Sales by Year, Quarter and Region



Sum of Sales by Category



Sum of Sales by Region

