

HR Analytics Dashboard

Marital Status

Divorced

Married

Single

Gender

Female

Male

Total Employees

271



Active Employees

198



Attrition Count

73



Attrition Rate

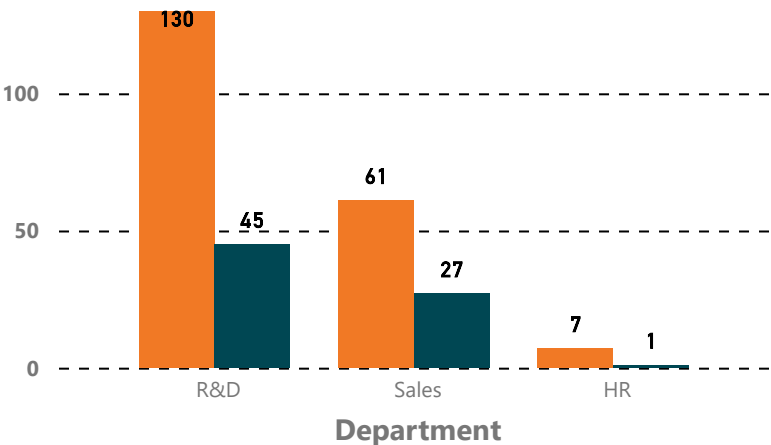
27%

Average Age

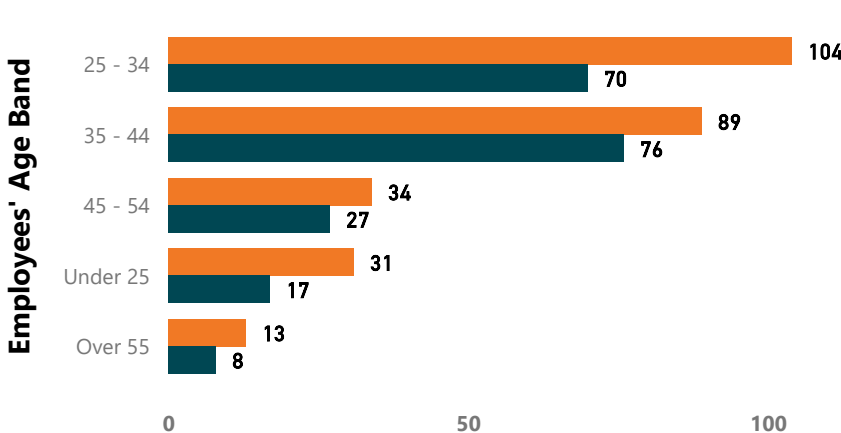
35



Active Employees Sum of Attrition Count



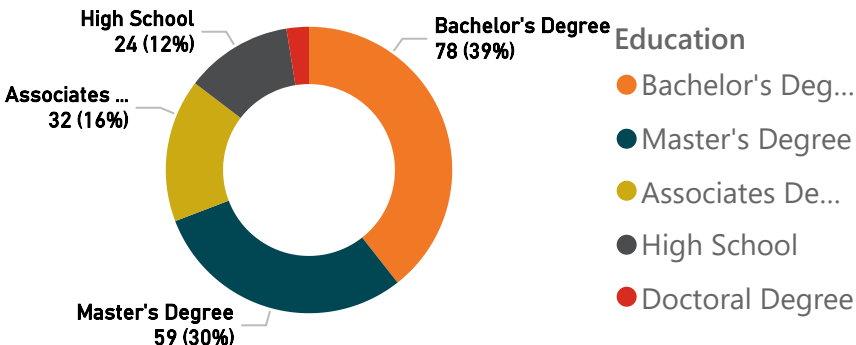
Count of Job Role Active Employees



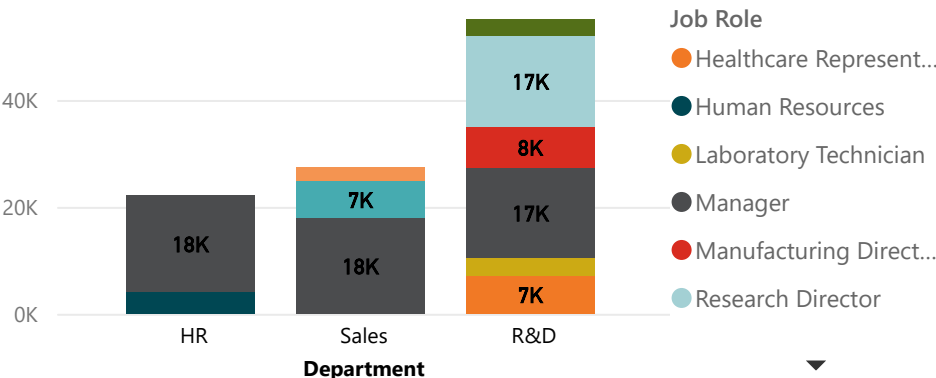
Job Satisfaction Rating

Job Role	1	2	3	4	Total
Sales Representative	3	1	4	3	11
Sales Executive	11	4	10	20	45
Research Scientist	6	5	12	22	45
Research Director		2	4	2	8
Manufacturing Director	1	5	6	6	18
Manager	3	3	3	5	14
Laboratory Technician	7	6	11	10	34
Human Resources	1	1	1	2	5
Healthcare Representative	2	5	8	3	18
Total	34	32	59	73	198

Active Employees by Education



Average Monthly Income by Department and Job Role



Average Performance Rating by Department

