

Credit Card Customer report

Q4

Q3

Q2

Q1

Week_Start_Date

All

Revenue

55M

Income

576M

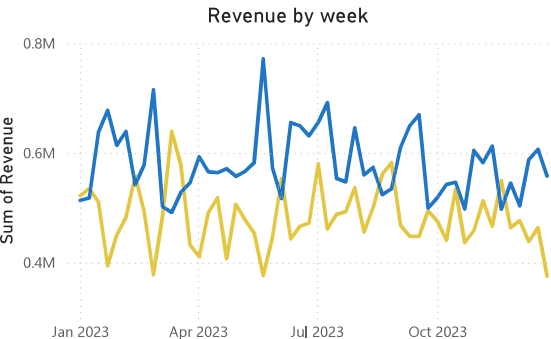

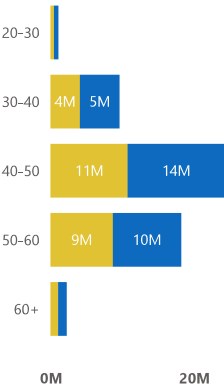
CSS

3.19

Total Interest

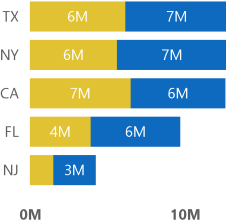
8M

Revenue by age group

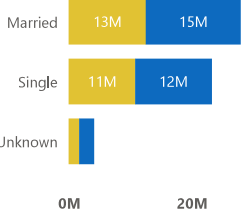


Customer_Job	Sum of Revenue	Sum of Interest_Earned	Sum of Income
Businessman	17387832	2539390	186959919
White-collar	10114656	1441074	103930055
Selfemployeed	8261758	1119742	75313288
Govt	8111701	1160016	88773989
Blue-collar	6904279	952801	72262158
Retirees	4535184	630359	48675030
Total	55315410	7843382	575914439

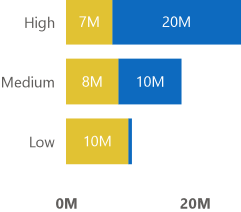
Top 5 states



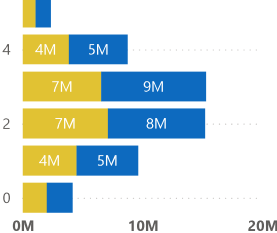
Revenue by income group



Revenue by income group



Revenue by dependent type



Revenue by education

