

Credit Card Customer Report

12M

Sum of Revenue

7.98M

Sum of interest_ea...

588M

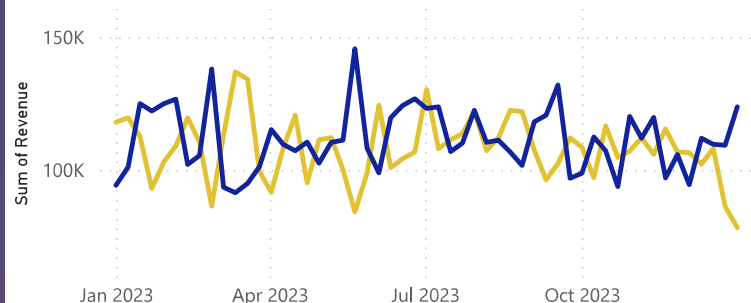
Sum of income

3.19

CSS

Sum of Revenue by Year, Month, Day and gender

gender ● F ● M



Count of client_num by qtr

Q4

Q2

Q3

Q1

Sum of Revenue by gender

M

F

week_start_date

All

Count of client_num by IncomeGroup

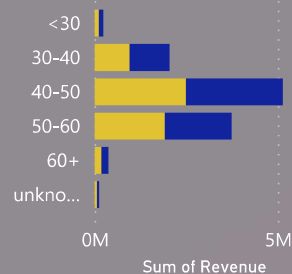
Low

Medium

High

Revenue by AgeGroup

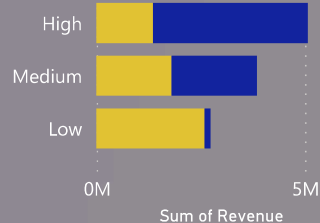
gend... ● F ● M



customer_job	Sum of Revenue	Sum of total_trans_amt	Sum of income
Blue-collar	1534798	5602930	73516911
Businessman	3315567	14538883	190350431
Govt	1740641	6701573	90834727
Retirees	993372	3689646	49619308
Selfemployeed	2029954	6640301	77659931
White-collar	2036891	8359688	105618475
Total	11651224	45533021	587599783

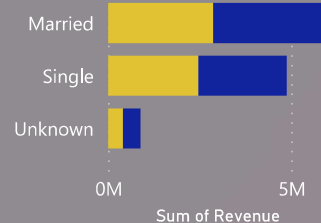
Revenue by IncomeGroup

gender ● F ● M

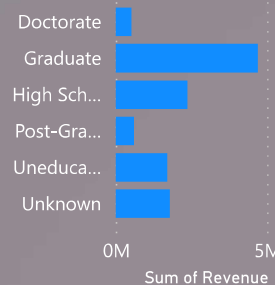


Revenue by education_level

gend... ● F ● M

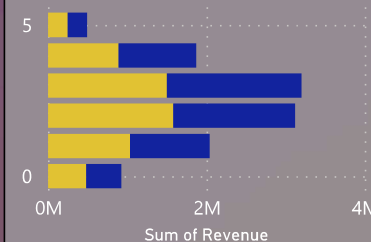


Revenue by education_level



Revenue by dependent_count

gender ● F ● M



Top 5 states

