







Insert five records

Result Grid   Filter Rows: <input type="text" value="Search"/> Edit:						
	SalesNo	Salesname	Branch	Salesamount	DOB	
	1	Ramesh Kumar	Delhi	75000.00	1989-12-15	
	2	Anjali Sharma	Mumbai	62000.00	1995-07-23	
	3	Vikram Iyer	Chennai	88000.00	1990-12-05	
	4	Neha Patel	Bangalore	45000.00	1993-03-18	
	5	Amit Verma	Delhi	91000.00	1991-12-29	
Sales 13						



Calculate total salesamount in each branch

Result Grid   Filter Rows: <input type="text" value="Search"/>			
	Branch	TotalSales	
	Delhi	166000.00	
	Mumbai	62000.00	
	Chennai	88000.00	
	Bangalore	45000.00	
Result 14			



Calculate average salesamount in each branch .

Result Grid   Filter Rows: <input type="text" value="Search"/>			
	Branch	AvgSales	
	Delhi	83000.000000	
	Mumbai	62000.000000	
	Chennai	88000.000000	
	Bangalore	45000.000000	
Result 15			

Display all the salesmen, DOB who are born in the month of December as day in character format i.e. 21-Dec-09

Result Grid   Filter Rows: <input type="text" value="Search"/>			
	Salesname	Birth_Date	
	Ramesh Kumar	15-Dec-89	
	Vikram Iyer	05-Dec-90	
	Amit Verma	29-Dec-91	
Result 16			

Display the name and DOB of salesman in alphabetical order of the month.

Result Grid   Filter Rows: <input type="text" value="Search"/>			
	Salesname	DOB	
	Neha Patel	1993-03-18	
	Anjali Sharma	1995-07-23	
	Vikram Iyer	1990-12-05	
	Ramesh Kumar	1989-12-15	
	Amit Verma	1991-12-29	
Sales 17			

Insert Five Records and calculate GrossPay and NetPay.

Result Grid										
		Filter Rows:		Search		Edit:		Export/Import:		
EmpNo	EmpName	Job	Basic	DA	HRA	PF	GrossPay	NetPay		
1	Arun Nair	Manager	25000.00	7500.00	10000.00	3000.00	42500.00	39500.00		
2	Priya Iyer	Developer	18000.00	5400.00	7200.00	2160.00	30600.00	28440.00		
3	Rahul Sharma	HR	15000.00	4500.00	6000.00	1800.00	25500.00	23700.00		
4	Sneha Gupta	Analyst	12000.00	3600.00	4800.00	1440.00	20400.00	18960.00		
5	Manoj Reddy	Clerk	9000.00	2700.00	3600.00	1080.00	15300.00	14220.00		
NULL	NULL	NULL	NULL	NULL	NULL	NULL	NULL	NULL		

Display the employees whose Basic is lowest in each department .

Result Grid		Filter Rows:	Search
Job	MinBasicSalary		
Manager	25000.00		
Developer	18000.00		
HR	15000.00		
Analyst	12000.00		
Clerk	9000.00		

Display the employees whose GrossPay lies between 10,000 & 20,000

[illegible]

(isplay all the employees who earn maximum salary.

[illegible]