

# Credit Card Transaction Report

Week\_Start\_Date

All

Revenue

55M

Amount

45M

Total Interest

7.84M

Count

656K

LOW

Med

High

Q2

Q3

Q1

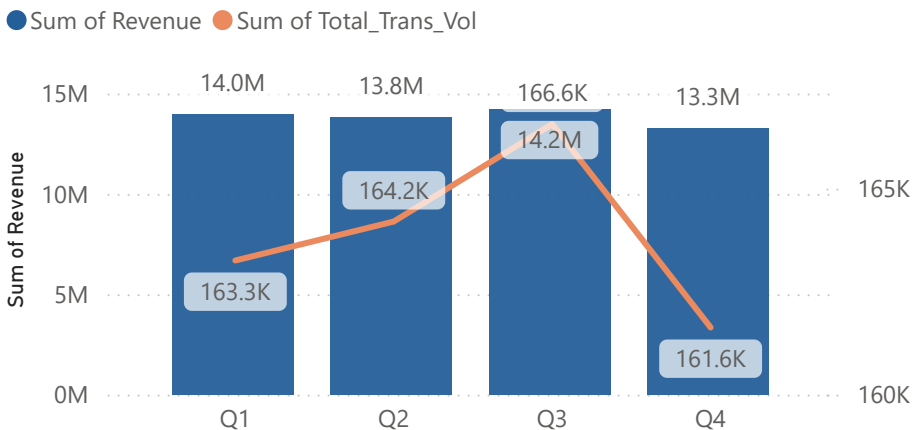
Q4

F

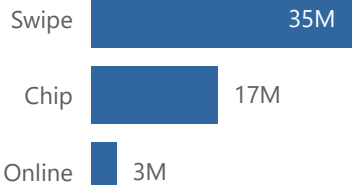
M

Card_Category	Sum of Revenue	Sum of Total_Trans_Amt	Sum of Interest_Earned
Blue	46139398	36957875	64,95,887.74
Gold	2454072	2024078	3,73,784.16
Platinum	1135608	953314	1,61,629.05
Silver	5586332	4586746	8,12,081.28
<b>Total</b>	<b>55315410</b>	<b>44522013</b>	<b>78,43,382.23</b>

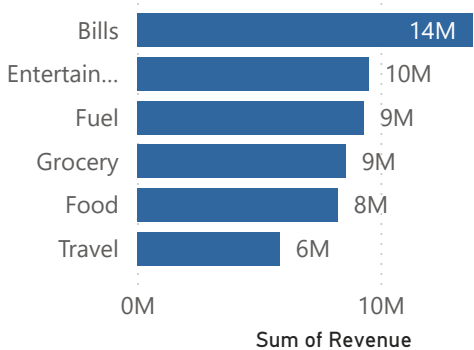
Qtr Revenue and total trans amount



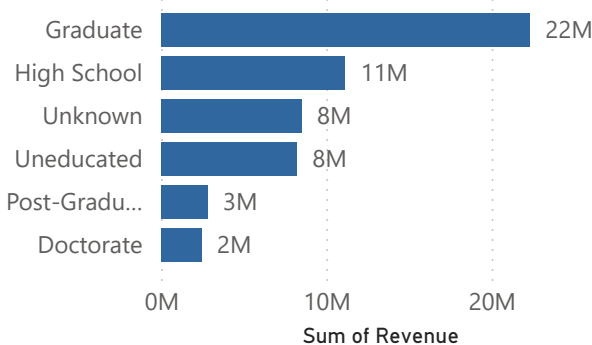
Sum of Revenue by Use Chip



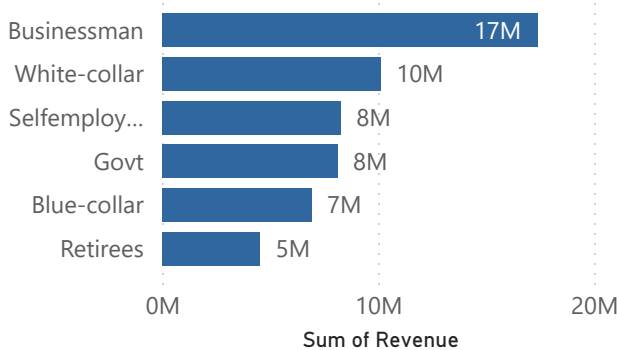
Sum of Revenue by Exp Type



Sum of Revenue by Education\_Level



Sum of Revenue by Customer\_Job



Sum of Revenue by Card\_Category

