



Overall



Vehicle Type



Revenue



Cancellation



Ratings

DATE

7/1/2024



7/31/2024



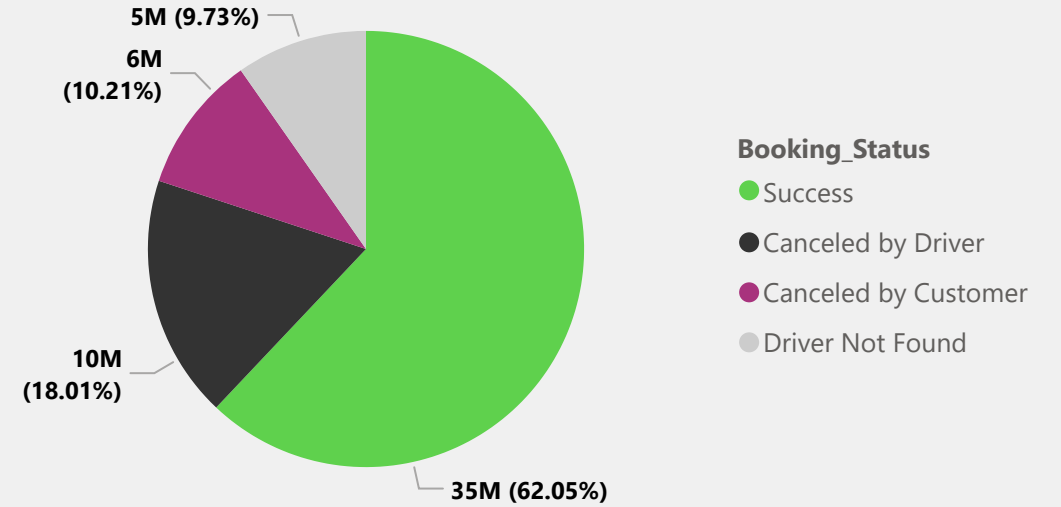
Total Bookings

103,024

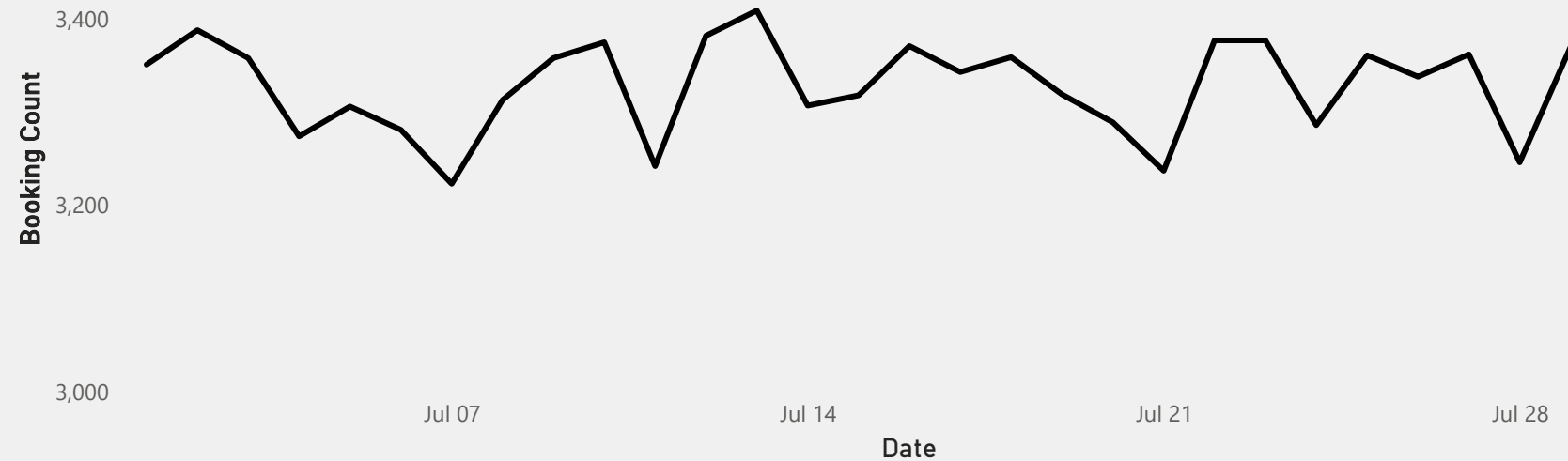
Total Success Booking Value

35M

Booking Status Breakdown



Ride Volume Over Time





Overall



Vehicle Type





Revenue



Cancellation



Ratings

Vehicle Type	Total Booking Value	Success Booking Value	Avg. Distance Travelled	Total Distance Travelled
 Prime Sedan	8.3M	5.2M	25.01	235K
 Prime SUV	7.9M	4.9M	24.88	224K
 Prime Plus	8.1M	5.0M	25.03	227K
 Mini	8.0M	4.9M	24.98	226K
 Auto	8.1M	5.1M	17.61	92K
 Bike	8.0M	5.0M	24.93	228K
 E-Bike	8.2M	5.1M	25.15	231K



Overall



Vehicle Type



Revenue

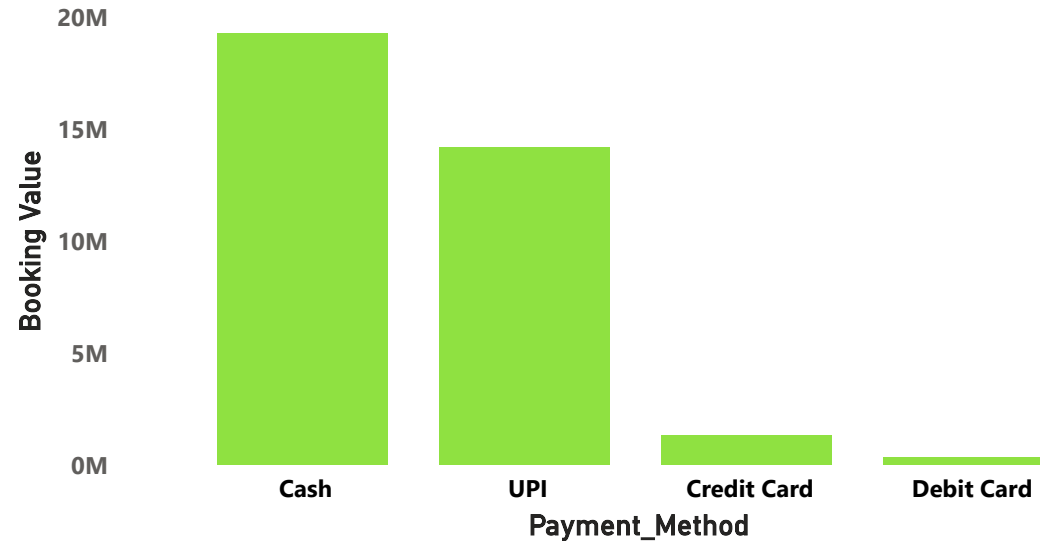


Cancellation



Ratings

Revenue by Payment Method



DATE

7/1/2024



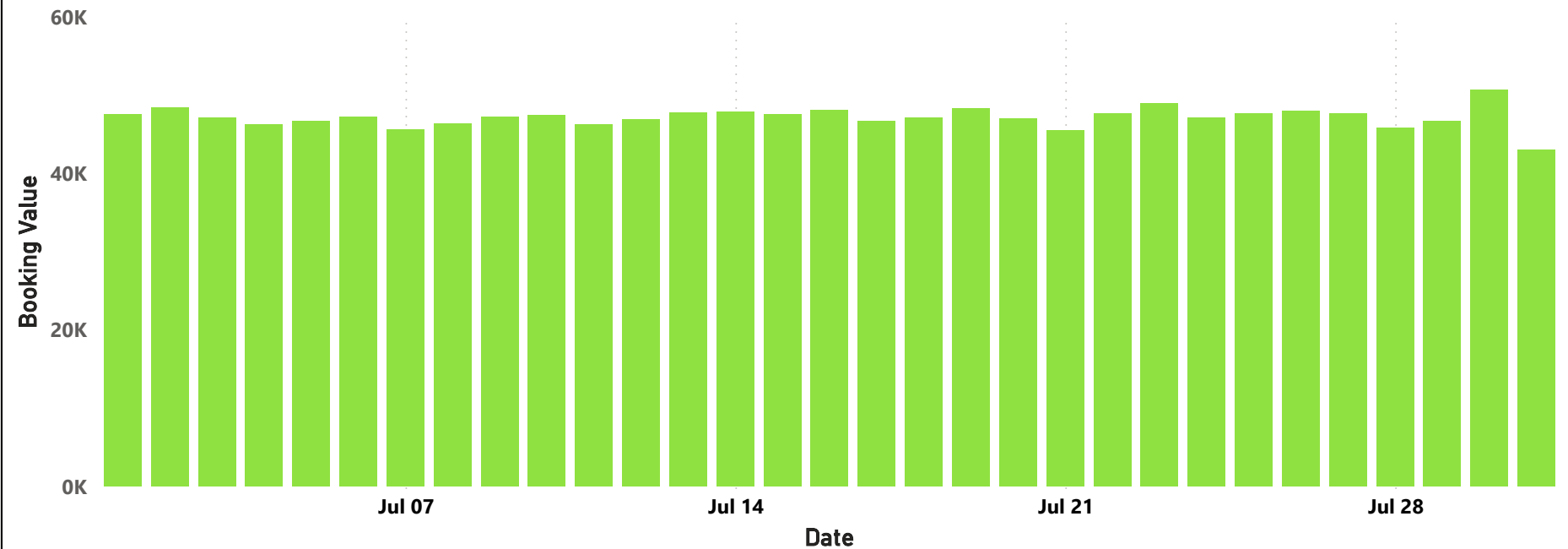
7/31/2024



Top 5 customer

Customer_ID	Sum of Booking_Value
CID308763	6281
CID353074	6110
CID734557	6177
CID785112	8025
CID836942	6019
Total	32612

Ride Distance Distribution Per Day





Overall



Vehicle Type



Revenue



Cancellation



Ratings

DATE

7/1/2024



7/31/2024



Total Bookings

103,024

Success Bookings

63,967

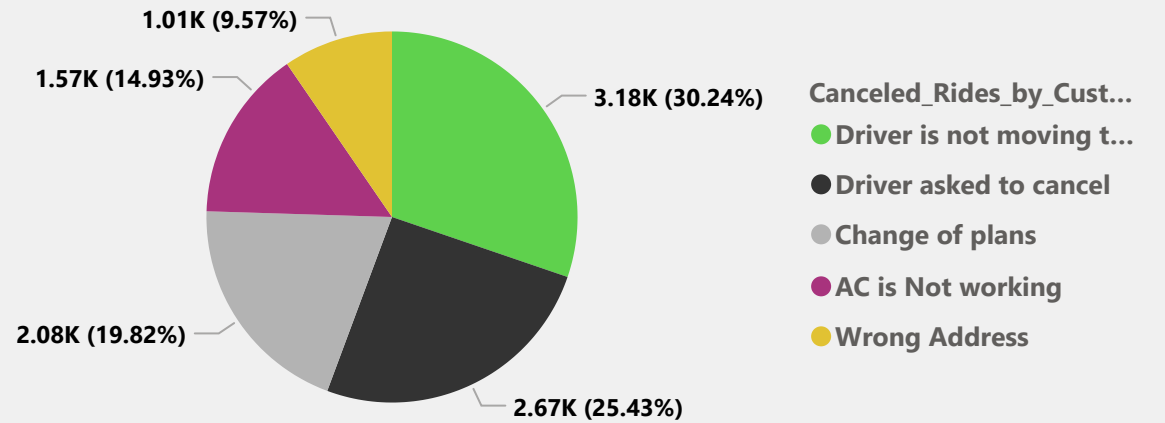
Canceled Bookings

28,933

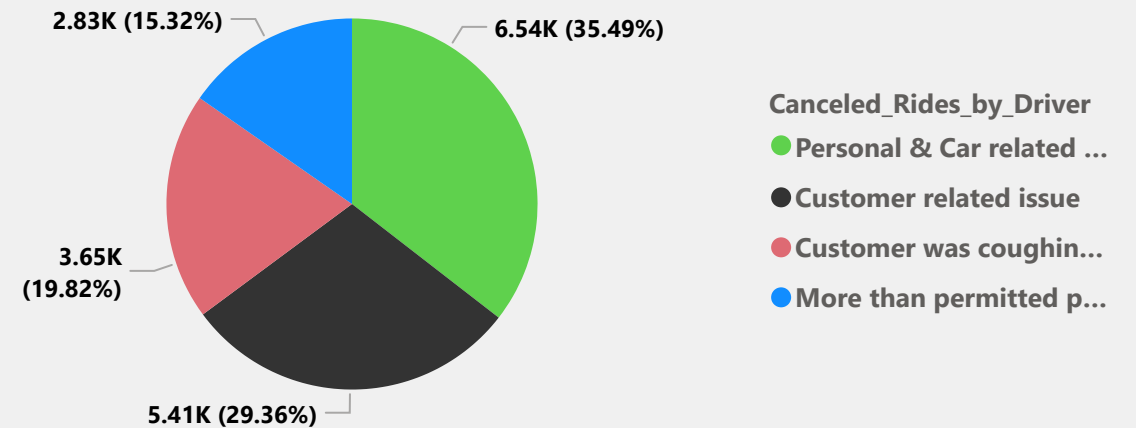
Cancellation Rate

2.8K%

Cancelled Rides Reasons (Customer)



Cancelled Rides Reasons (Customer)





Overall



Vehicle Type



Revenue



Cancellation



Ratings

DATE

7/1/2024



7/31/2024



DRIVER RATING

Prime Sedan	Prime SUV	Prime Plus	Mini	Auto	Bike	E-Bike
3.99	4.01	4.00	3.99	4.00	3.98	4.01

CUSTOMER RATING

Prime Sedan	Prime SUV	Prime Plus	Mini	Auto	Bike	E-Bike
4.00	4.00	4.01	4.00	4.00	3.99	3.99