

APPENDIX I
FULL MOON RESTAURANT

A PROJECT REPORT
Submitted by

SHIVAM KUMAR OJHA

*in partial fulfillment for the award of the degree
of*

**BACHELOR OF TECHNOLOGY
IN
COMPUTER SCIENCE AND ENGINEERING**



Lovely Professional University, Punjab

JULY 2024

APPENDIX II

Lovely Professional University, Punjab

BONAFIDE CERTIFICATE

Certified that this project report “.....**FULL MOON RESTAURANT.....**”
is the bonafide work of “.....**SHIVAM KUMAR OJHA.....**”
who carried out the project work under my supervision.

SIGNATURE
JANPREET SINGH
HEAD OF THE DEPARTMENT

SIGNATURE
NITISH KUMAR
SUPERVISOR

ABSTRACT :-

Online Restaurant Website is considered as an increasingly used application in restaurant management. Just a few years ago, people used to spend long time waiting for a table to be ready for them at a restaurant. And after that, they would wait longer time to order their food. There was no surprise that the food took too long to be prepared. In short, the whole enjoyment of eating did eventually result in boredom and tiredness for customers. From another side, this is the restaurant management and staff who used to stand much pressure to handle a lot of customers at the same time. With great technology in general and the internet in specific, customers can be happy by using online food ordering and reservation. This facilitates the work of restaurant managers and staff. The system will make the entire process for the restaurant manager much easier and faster compared with traditional methods. On the other hand, these days' customers can place their orders and make their reservations as quickly and enjoyably as a click on their computers or smart devices. All in all, both customer and menu information management as well as report are the very

APPENDIX III

TABLE OF CONTENTS

CHAPTER NO.	CHAPTER NAME	PAGE NO.
	Title Page	i
	Bonafide Certificate	ii
	Abstract	iii
	Table of ContentS	iv
		..
	INTRODUCTION	..
	LANGUAGE USED	...
	OBJECTIVE	
1	SCREEN DESIGN AND	..
	SCREEN SHOTS	
2	CODE	
3	CONCLUSSION	
		..
	References	..

INTRODUCTION

A restaurant is generally an establishment where the public may obtain meals or refreshments.

The term Restaurant has its origins in Paris, where one A. Boulanger started as a soup vendor in 1765. A sign on the door said <restaurant=, referring to the restorative quality of the soups and broths served within. Entrées and main courses joined the menu, and the modern restaurant as we know it took shape.

As with so many ideas that evolve over time, restaurants now serve a larger role in society... they have become places of social contact, of discovering new cultures and tastes from faraway lands, of spending an evening with your loved ones, of clinching business deals over a glass of wine, and so forth. All this, of course, in addition to the basic functions of <restoring= people with the help of good food, service and ambience. Restaurants differ based on their orientation towards a certain type of food or beverage, a specialized activity, a particular style of service or a combination of these. For instance a coffee shop is oriented towards coffee and conversation, a discotheque towards dance and liquor, a quick service restaurant towards dishing out pre-prepared food quickly on order, a fine dining restaurant towards a certain kind of cuisine, a takeaway towards delivered packaged meals. Anyone planning to start a restaurant will have to take note of these diverse functions and orientations, and cater to the different (and ever-changing!) needs and expectations of prospective clients.

LANGUAGES USED

In the development of this website, we have used three languages.

They are:

- HTML
- CSS
- JAVA SCRIPT
- HTML: HTML (Hypertext Markup Language) is the most basic building block of the

Web. It defines the meaning and structure of web content. Other technologies besides

HTML are generally used to describe a web page's appearance/presentation (CSS) or functionality/behaviour (Java Script)

- "Hypertext" refers to links that connect web pages to one another, either within a single website or between websites. Links are a fundamental aspect of the

Web. By uploading content to the Internet and linking it to pages created by other

people, you become an active participant in the World Wide Web.

- HTML uses "markup" to annotate text, images, and other content for display in a Web

browser. HTML markup includes special "elements" such

as <head>,<title>, <body>,<header>, <footer>, <article>, <p>, <div>, ,<audio>, <

video>, , <a>, ,<a>, and many others.

- An HTML element is set off from other text in a document by "tags", which consist of

the element name surrounded by "<" and ">". The name of an element inside a tag is

case insensitive. That is, it can be written in uppercase, lowercase, or a mixture. For

example, the <title> tag can be written as <Title>, <TITLE>, or in any other way.

- CSS: Cascading Style Sheets, fondly referred to as CSS, is a simple design language

intended to simplify the process of making web pages presentable.

- CSS handles the look and feel part of a web page. Using CSS, you can control the colour

of the text, the style of fonts, the spacing between paragraphs, how columns are sized

and laid out, what background images or colours are used, layout designs, variations

in display for different devices and screen sizes as well as a variety of other effects.

- CSS is easy to learn and understand but it provides powerful control over the

presentation of an HTML document. Most commonly, CSS is combined with the

markup languages HTML.

- JAVA SCRIPT: JavaScript is a programming language that adds interactivity to your

website (for example games, responses when buttons are pressed or data is entered in forms, dynamic styling, and animation). This article helps you get started with this

OBJECTIVES

The objective of the 'RESTURANT' is

1:- FOOD

Providing food to customers involves designing a menu that is appealing and appropriate to your target market's budget.

Menu planning should be closely coordinated with purchasing systems and supplier relationships in order to ensure that the restaurant can consistently obtain the ingredients it needs at prices it can afford.

2:-SERVICE

Although the automats of another era provided food without the intervention of human hands, virtually all contemporary restaurants use some form of interpersonal service to deliver food to customers. Restaurant service models range from the efficient counter service provided by fast-food establishments to the attentive.

3:-SAFETY

All businesses depend on keeping their customers safe, but this mandate is especially strong in the restaurant industry, because virtually any ingredient could harbor food-borne illness if not properly handled. Store cold foods below 41 degrees Fahrenheit and hold hot foods at temperatures of at least 145 degrees Fahrenheit

4:-PROFITABILITY

Like any other business, a restaurant must make a profit.

Restaurant profitability depends on maintaining sustainable margins by ensuring that costs -- especially for food and labor -- are low enough relative to gross sales for proprietors to earn

a living exciting language and gives you an idea of what is possible.

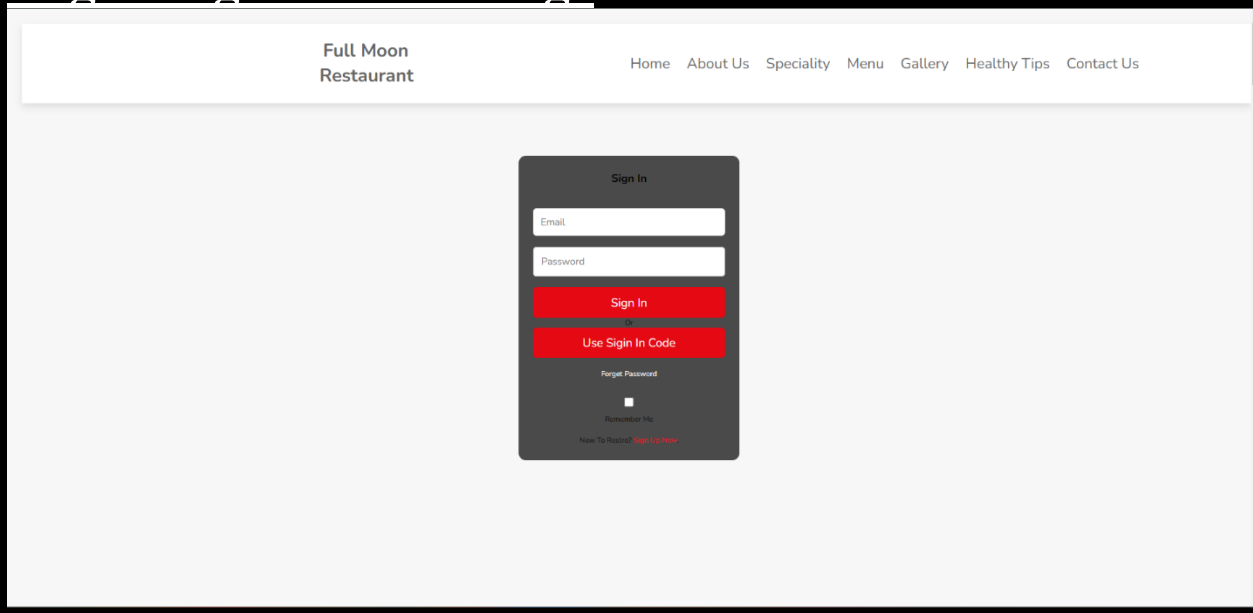
PURPOSE

Full Moon Resturant provides an online way of solving the problems faced by the public by physically and eradicate stress in covid situation, and the ability of providing many type of the food through door to door services, and add to facilitate the process of serving food and drinks to customers .

SCREENS DESIGN

Here we will show some system interfaces that we have designed, and named by its function in the system.

Login Page & Home Page



Food Made With Love

The Most Important Ingredient And Healing Effect In The Preparation Of All Meals And Dishes: Is Love! It's Always Available And Free, It Causes Well Being, Health, Joy, Gratitude And Satisfaction.

[Order Now](#)




ABOUT US

About Us


About The Full Moon Restaurant

Craving Some Delicious Great Food? Maybe You're In The Mood For A Juicy Steak? No Matter What Kind Of Mood You Have In Mind, The Spot Restaurant Is Ready To Please It For You. Since 1978, The Spot Restaurant Has Been The Go-To Order For Residents Of Binghamton, NY. Our Offer Serves Breakfast All Day, In Addition To Wholesome And Flavorful Dining Options For Lunch And Dinner. From Burgers To Sandwiches, Seafood To Pastas, You'll Find All Kinds Of Healthy Meals Prepared Fresh At The Spot Restaurant. Our Offer Includes A Full Bar With Craft Cocktails, Beer, Wine, And Other Drinks, Including Our Famous Cheesecake. Smoothies, Popsicles, We're Here To Serve You The Best Food Around. Whenever You're Looking For A Great Indian Restaurant In Binghamton, NY.

Our Team



Shivam Kumar Ojha
CEO & Founder
Shivamkumarojha713@Gmail.Com
[Contact](#)



Kishan
Designer
Kishankumar@Gmail
[Contact](#)

OUR SPECIALITY

Our Speciality

Tasty Burger

Our Mission Is To Serve A Fresh, Flavorful, Flat Patty Burger Made From The Finest Indian Style, While Becoming A Real Part Of Every Neighborhood In Which We Open.

Tasty Pizza

Our Pizza Has The Freshest Pizza Dough In The City. It's Made Every Day So That The Flavour And Texture Of The Dough Are Perfect Every Time You Visit.

Cold Ice-Cream

Delicious, Creamy, Satisfying Flavors Of Cold Love, Artisanal Ice Cream, Handmade With All natural Ingredients. You Can Order Ice Cream Online

Cold Drinks

You've Organized A Family Get Together. No Worries! We Are Here To Back You Up. Place A Cold Drink Online Order At Our Restaurant And Our Delivery Boy Will Be There At Your Service

Tasty Sweets

Here Are The Best Chocolates In Our Restaurant. Place A Tasty Sweets Online Order At Our Restaurant And Our Delivery Boy Will Be There At Your Service.

Healthy Breakfast

Eat Healthy Breakfast Like A King, Lunch Like A Prince, And Dinner Like A Pauper. Place A Healthy Breakfast Online Order At Our Restaurant.

MENUE

Menu-Most Popular Foods



Rs100 - Rs200

Tasty Burger

[Order Now](#)



Rs600 - Rs700

Tasty Cakes

[Order Now](#)



Rs150 - Rs250

Tasty Sweets

[Order Now](#)



Rs50 - Rs100

Tasty Cupcakes

[Order Now](#)



Rs70 - Rs100

Cold Drinks

[Order Now](#)



Rs20 - Rs50

Cold Ice-Cream

[Order Now](#)

OUR FOOD GALLERY

How It **Works**

Choose Your Favorite Food

Free And Fast Delivery

Easy Payments Methods

And Finally, Enjoy Your Food

Our Food **Gallery**



HEALTHY TIPS

Healthy Tips



SHIVAM KUMAR OJHA

Start Your Morning Off Right With A Big Glass Of Water. After Fasting All Night, This First Drink Of Water Will Help To Hydrate Your Cells And Wake You Up.



Kishan

Making Your Meals Ahead Of Time Will End Up Saving You Plenty Of Time And Stress In The Long Run!

CONTACT US

Contact Us



name

email

number

food name

Address

Contact Us

RESTAURANT PAYMENT

Restaurant Payment

Name On Card:

Card Number:

Expiry Date (MM/YY):

MM/YY

CW:

Amount:

Pay Now

CODE:

1.HTML-

```
<!DOCTYPE html>
<html lang="en">
<head>
  <meta charset="UTF-8">
  <meta name="viewport" content="width=device-width, initial-scale=1.0">
  <title> Full Moon Resturant </title>
  <!-- font awesome cdn link -->

  <!-- custom css file link -->
  <link rel="stylesheet" href="style.css">

</head>
<body>

  <div class="container">

    <main>
      <div class="login-box">
        <h2>Sign In</h2>
        <form action="/submit-login" method="post">
          <input type="email" placeholder="Email" required>
          <input type="password" placeholder="Password" required>

          <button type="submit">Sign In</button><br><p>or</p>

          <button type= submit> use signin in code</button>

          <a href="#" class="forget-password"> forget password</a><hr>
          <lable for="checkbox">
            <input type="checkbox" class= "remember-me">Remember me
          </lable>
        </form>
        <p class="error-message" id="error-message"></p>
        <p class="info">New to resto? <a href="#">Sign up now</a>.</p>

      </div>
```



```
</main>
</div>
```

```
<!-- header section starts -->
<header><br>
<a href="#" class="logo"><i class="fas fa-utensils"></i>Full Moon Restaurant</a>
<div id="menu-bar" class="fas fa-bars"></div>
<nav class="navbar">
<a href="#home">home</a>
<a href="#About Us">About Us</a>
<a href="#speciality">speciality</a>
<a href="#Menu">Menu</a>
<a href="#gallery">gallery</a>
<a href="#Healthy Tips">Healthy Tips</a>
<a href="#Contact Us">Contact Us</a>
</nav>
</header>
<!-- header section ends -->
<!-- home section starts -->
<section class="home" id="home">
<div class="content">
<h3>food made with love</h3>
<p>The most important ingredient and healing effect in the preparation of all meals and dishes: is Love!
It's always available and free, it causes well being, health, joy, gratitude and satisfaction.</p>
<a href="#" class="btn">order now</a>
</div>
<div class="image">

</div>
</section>
<!-- home section ends -->
<!-- About Us section starts -->
<section class="About Us" id="About Us">
<h1 class="heading"> About <span>Us</span> </h1>
<div class="about-section">
<h1>About The Full Moon Restaurant</h1>
<p>Craving some delicious Greek food? Maybe you're in the mood for a juicy steak?
No matter what kind of meal you have in mind, The Spot Restaurant is ready to prepare it for you.
Since 1973, The Spot Restaurant has been the go-to diner for residents of Binghamton, NY. Our diner serves
breakfast all day, in addition to wholesome and flavorful dining options for lunch and dinner.
From burgers to
```

salads, seafood to pastas, you'll find all kinds of hearty meals prepared fresh at The Spot Restaurant. Our diner

also has a full bakery with delicious baked goods and other treats, including our famous cheesecake. Sounds

delicious, right?</p>

<p>We're here to serve you the best food around, whenever you're looking for a great Indian restaurant in

varanasi,UP.</p>

</div>

<h1 style="text-align:center">Our Team</h1>

<div class="row">

<div class="column">

<div class="card">

<div class="container">

<h2>shivam kumar ojha</h2>

<h3 class="title">CEO & Founder</h3>

<h3>shivamkumarojha713@gmail.com</h3>

<p><button class="button">Contact</button></p>

</div>

</div>

</div>

<div class="row">

<div class="column">

<div class="card">

<div class="container">

<h2>Kishan </h2>

<h3 class="title">Designer</h3>

<h3>kishankumar@gmail</h3>

<p><button class="button">Contact</button></p>

</div>

</div>

</div>

</div>

<!-- About Us section starts -->

<!-- speciality section starts -->

```

<section class="speciality" id="speciality">
  <h1 class="heading">our <span>speciality</span> </h1>
  <div class="box-container">
    <div class="box">
      
      <div class="content">

        <h3>tasty burger</h3>
        <p>Our mission is to serve a fresh, flavorful, flat patty burger made from the finest Indian Style,
while
becoming a real part of every neighborhood in which we open.</p>
      </div>
    </div>
    <div class="box">
      
      <div class="content">
        <img src="" alt="">
        <h3>tasty pizza</h3>
        <p>Our Pizza has the freshest pizza dough in the city,It's made every day so that the flavour and
texture of the dough are perfect every time you visit.</p>
      </div>
    </div>
    <div class="box">
      
      <div class="content">
        <img src="" alt="">
        <h3>cold ice-cream</h3>
        <p>Delicious, creamy, satisfying flavors of Cold Love. Artisanal ice cream, handmade with
allnatural ingredients. You can order ice cream online</p>
      </div>
    </div>
    <div class="box">
      
      <div class="content">
        <img src="" alt="">
        <h3>cold drinks</h3>
        <p>You've organized a family get together,no worries! We are here to back you up. Place a cold
drink
online order at our resturant and our delivery boy will be there at your service</p>
      </div>
    </div>
  </div>

```

```

<div class="box">
  
  <div class="content">
    <img src="" alt="">

    <h3>tasty sweets</h3>
    <p>Here are the best chocolates in our restaurant. Place a tasty sweets online order at our
    resturant and our delivery boy will be there at your servic.</p>
  </div>
</div>
<div class="box">
  
  <div class="content">
    <img src="" alt="">
    <h3>healty breakfast</h3>
    <p>Eat healthy breakfast like a king, lunch like a prince, and dinner like a pauper.
    Place a healty breakfast online order at our resturant.</p>
  </div>
</div>
</div>
</section>
<!-- speciality section ends -->
<!-- Menu section starts -->
<section class="Menu" id="Menu">
  <h1 class="heading">Menu-Most <span>popular</span> foods </h1>
  <div class="box-container">
    <div class="box">
      <span class="price"> Rs100 - Rs200 </span>
      
      <h3>tasty burger</h3>
      <a href="#" class="btn">order now</a>
    </div>
    <div class="box">
      <span class="price"> Rs600 - Rs700 </span>
      
      <h3>tasty cakes</h3>
      <a href="#" class="btn">order now</a>
    </div>

    <div class="box">
      <span class="price"> Rs150 - Rs250 </span>
      
      <h3>tasty sweets</h3>
      <a href="#" class="btn">order now</a>
    </div>
  </div>

```

```
</div>
<div class="box">
  <span class="price"> Rs50 - Rs100 </span>
  
  <h3>tasty cupcakes</h3>
  <a href="#" class="btn">order now</a>
</div>
<div class="box">
  <span class="price"> Rs70 - Rs100 </span>
  
  <h3>cold drinks</h3>
  <a href="#" class="btn">order now</a>
</div>
<div class="box">
  <span class="price"> Rs20 - Rs50 </span>
  
  <h3>cold ice-cream</h3>
  <a href="#" class="btn">order now</a>
</div>
</div>
</section>
<!--Menu section ends -->
<!-- steps section starts -->
<div class="step-container">
  <h1 class="heading">how it <span>works</span></h1>
  <section class="steps">
    <div class="box">

      <h3>choose your favorite food</h3>

    </div>
    <div class="box">

      <h3>free and fast delivery</h3>
    </div>
    <div class="box">

      <h3>easy payments methods</h3>
    </div>
    <div class="box">

      <h3>and finally, enjoy your food</h3>
    </div>
  </section>
```

```
</div>
<!-- steps section ends -->
<!-- gallery section starts -->
<section class="gallery" id="gallery">
<h1 class="heading"> our food <span> gallery </span> </h1>
<div class="box-container">
<div class="box">

<div class="content">
<h3>tasty food</h3>
<p>The chief ingredient in yummy food is love.</p>
<a href="#" class="btn">ordern now</a>
</div>
</div>
<div class="box">

<div class="content">
<h3>tasty food</h3>
<p>The chief ingredient in yummy food is love.</p>
<a href="#" class="btn">ordern now</a>

</div>
</div>
<div class="box">

<div class="content">
<h3>tasty food</h3>
<p>The chief ingredient in yummy food is love.</p>
<a href="#" class="btn">ordern now</a>
</div>
</div>
```

2 CSS-

```
@import
url('https://fonts.googleapis.com/css2?family=Nunito:wght@200;300;400;600;700&display=swap')
;
:root{
  --red:#ff3838;
}
*{
  font-family: 'Nunito', sans-serif;
  margin:0; padding:0;
  box-sizing: border-box;
  outline: none; border:none;
  text-decoration: none;
  text-transform: capitalize;
  transition:all .2s linear;
}
*::selection{
  background:var(--red);
  color:#fff;
}
html{
  font-size: 62.5%;
  overflow-x: hidden;
  scroll-behavior: smooth;
  scroll-padding-top: 6rem;
}

body{
  background:#f7f7f7;
}
section{
  padding:2rem 9%;
}
.heading{
  text-align: center;
  font-size: 3.5rem;
  padding:1rem;
  color:#666;
}
.heading span{
  color:var(--red);
}
```

```
}
.btn{
  display: inline-block;
  padding:.8rem 3rem;
  border:.2rem solid var(--red);
  color:var(--red);
  cursor: pointer;
  font-size: 1.7rem;
  border-radius: .5rem;
  position: relative;
  overflow: hidden;
  z-index: 0;
  margin-top: 1rem;
}
.btn::before{
  content: "";
  position: absolute;
  top:0; right: 0;
  width:0%;
  height:100%;
  background:var(--red);
  transition: .3s linear;
  z-index: -1;
}
.btn:hover::before{
  width:100%;
  left: 0;
}
.btn:hover{
  color:#fff;
}
header{
  position: fixed;
  top:0; left: 0; right:0;
  z-index: 1000;
  display: flex;
  align-items: center;
  justify-content: space-between;
  background:#fff;
  padding:2rem 9%;
  box-shadow: 0 .5rem 1rem rgba(0,0,0,.1);
}
header .logo{
  font-size: 2.5rem;
```



```
    font-weight: bolder;
    color:#666;
  }
  header .logo i{
    padding-right: .5rem;
    color:var(--red);
  }
  header .navbar a{
    font-size: 2rem;
    margin-left: 2rem;
    color:#666;
  }
  header .navbar a:hover{
    color:var(--red);
  }
  #menu-bar{
    font-size: 3rem;
    cursor: pointer;
    color:#666;
    border:.1rem solid #666;
    border-radius: .3rem;
    padding:.5rem 1.5rem;
    display: none;
  }
  .home{
    display: flex;
    flex-wrap: wrap;
    gap:1.5rem;
    min-height: 100vh;
    align-items: center;
    background:url(http://www.richflaourrestaurant.com/images/home-bg.jpg) no-repeat;
    background-size: cover;
    background-position: center;
  }
  .home .content{
    flex:1 1 40rem;
    padding-top: 6.5rem;
  }
  .home .image{
    flex:1 1 40rem;
  }
  .home .image img{
    width:100%;
    padding:1rem;
```

```

}
@keyframes float{
  0%, 50% {
    transform: translateY(0rem);
  }
  25% {
    transform: translateY(3rem);
  }
}
.home .content h3{
  font-size: 5rem;
  color:#333;
}
.home .content p{
  font-size: 1.7rem;
  color:#666;
  padding:1rem 0;
}
.speciality .box-container{
  display: flex;
  flex-wrap: wrap;
  gap:1.5rem;
}
body {
  font-family: Arial, Helvetica, sans-serif;
  margin: 0;
}
html {
  box-sizing: border-box;
}
*, *:before, *:after {
  box-sizing: inherit;
}
.column { float: left;
  width: 33.3%;
  margin-bottom: 10px;
  padding: 0 8px;
}
.card {
  box-shadow: 0 4px 8px 0 rgba(0, 0, 0, 0.2);
  margin: 4px;
}
.about-section {
  padding: 50px;

```

```
text-align: center;
background-color: #474e5d;
color: white;
}
.container {
padding: 0 5px;
}
.container::after, .row::after {
content: "";
clear: both;
display: table;
}
.title {
color: grey;
}
.button {
border: none;
outline: 0;
display: inline-block;
padding: 8px;
color: white;
background-color: #000;
text-align: center;
cursor: pointer;
width: 100%;
}
.button:hover {
background-color: #555;
}
@media screen and (max-width: 500px) {
.column {
width: 100%;
display: block;
}
}
.speciality .box-container .box{
flex: 1 1 30rem;
position: relative;
overflow: hidden;
box-shadow: 0 .5rem 1rem rgba(0,0,0,.1);
border:.1rem solid rgba(0,0,0,.3);
cursor: pointer;
border-radius: .5rem;
}
```

```
.speciality .box-container .box .image{
  height:100%;
  width:100%;
  object-fit: cover;
  position: absolute;
  top:-100%; left:0;
}
.speciality .box-container .box .content{
  text-align: center;
  background:#fff;
  padding:2rem;
}
.speciality .box-container .box .content img{ margin:1.5rem 0;
}
.speciality .box-container .box .content h3{
  font-size: 2.5rem;
  color:#333;
}
.speciality .box-container .box .content p{
  font-size: 1.6rem;
  color:#666;
  padding:1rem 0;
}
.speciality .box-container .box:hover .image{
  top:0;
}
.speciality .box-container .box:hover .content{
  transform: translateY(100%);
}
.Menu .box-container{
  display: flex;
  flex-wrap: wrap;
  gap:1.5rem;
}
.Menu .box-container .box{
  padding:2rem;
  background:#fff;
  box-shadow: 0 .5rem 1rem rgba(0,0,0,.1);
  border:.1rem solid rgba(0,0,0,.3);
  border-radius: .5rem;
  text-align: center;
  flex:1 1 30rem;
  position: relative;
}
```

```
.Menu .box-container .box img{
  height:25rem;
  object-fit: cover;
width:100%;
border-radius: .5rem;
}
.Menu .box-container .box .price{
  position: absolute;
  top:3rem; left:3rem;
  background:var(--red);
  color:#fff;
  font-size: 2rem;
  padding:.5rem 1rem;
  border-radius: .5rem;
}
.Menu .box-container .box h3{
  color:#333;
  font-size: 2.5rem;
  padding-top: 1rem;
}
.Menu .box-container .box .stars i{
  color:gold;
  font-size: 1.7rem;
  padding:1rem .1rem;
}
.steps{
  display: flex;
  flex-wrap: wrap;
  gap:1.5rem;
  padding:1rem;
}
.steps .box{
  flex:1 1 25rem;
  padding:1rem;
  text-align: center;
}

steps .box img{
  border-radius: 50%;
  border:1rem solid #fff;
  box-shadow: 0 .5rem 1rem rgba(0,0,0,.1);
```

3 JAVA SCRIPT-

```
let menu = document.querySelector('#menu-bar');
let navbar = document.querySelector('.navbar');
menu.onclick = () =>{
  menu.classList.toggle('fa-times');
  navbar.classList.toggle('active');
}
window.onscroll = () =>{
  menu.classList.remove('fa-times');
  navbar.classList.remove('active');
  if(window.scrollY > 60){
    document.querySelector('#scroll-top').classList.add('active');
  }else{
    document.querySelector('#scroll-top').classList.remove('active');
  }
}

document.addEventListener('DOMContentLoaded', function() {
  const form = document.getElementById('payment-form');
  const messageDiv = document.getElementById('form-message');

  form.addEventListener('submit', function(event) {
    event.preventDefault(); // Prevent form from submitting the default way

    // Get form data
    const cardNumber = document.getElementById('card-number').value;
    const cardName = document.getElementById('card-name').value;
    const expiryDate = document.getElementById('expiry-date').value;
    const cvv = document.getElementById('cvv').value;

    // Basic validation
    if (!cardNumber || !cardName || !expiryDate || !cvv) {
      messageDiv.textContent = 'Please fill in all fields.';
      return;
    }

    // Validate card number format (simple validation)
    if (!/^\d{4} \d{4} \d{4} \d{4}$/.test(cardNumber)) {
      messageDiv.textContent = 'Invalid card number format. Use XXXX XXXX XXXX XXXX.';
      return;
    }
  })
});
```

```

// Validate expiry date format (simple validation)
if (!/^\\d{2}\\d{2}$/.test(expiryDate)) {
    messageDiv.textContent = 'Invalid expiry date format. Use MM/YY.';
    return;
}

// Validate CVV format
if (!/^\\d{3}$/.test(cvv)) {
    messageDiv.textContent = 'Invalid CVV format. Use three digits.';
    return;
}

// If everything is valid, show success message (replace with real payment processing logic)
messageDiv.textContent = 'Payment information is valid. Proceeding with payment...';
messageDiv.style.color = 'green';

// Here, you would typically handle form submission to your payment gateway
});

document.getElementById('paymentForm').addEventListener('submit', function (e) {
    e.preventDefault();

    let name = document.getElementById('name').value;
    let cardNumber = document.getElementById('cardNumber').value;
    let expiryDate = document.getElementById('expiryDate').value;
    let cvv = document.getElementById('cvv').value;
    let amount = document.getElementById('amount').value;

    if (name === "" || cardNumber === "" || expiryDate === "" || cvv === "" || amount === "") {
        alert('Please fill in all the fields');
        return;
    }

    alert(`Payment of ${amount} initiated for ${name}`);
    // Send payment info to backend or payment gateway API here
});

```

CONCLUSION

It is mine hope that this document will be of huge help with understanding of my little project as I have used a different approach which has proved beneficial for me and easy for me to understand the vast ocean that is HTML,CSS &JAVA.I have reached the maximum accuracy of 95% after data cleaning but i will work forward to increase this accuracy little by little.

REFERENCES:-

www.w3school.in
www.wikipedia.com
www.youtube.com
<https://codewithharry.com>