

HR Analytics Dashboard

Human Resources

Research & Development

Sales

Count of EmpID

Sum of Attriti...

Attrition_rate

Average of Age

Average of MonthlyIncome

Average of
YearsAtCompany

1416

229

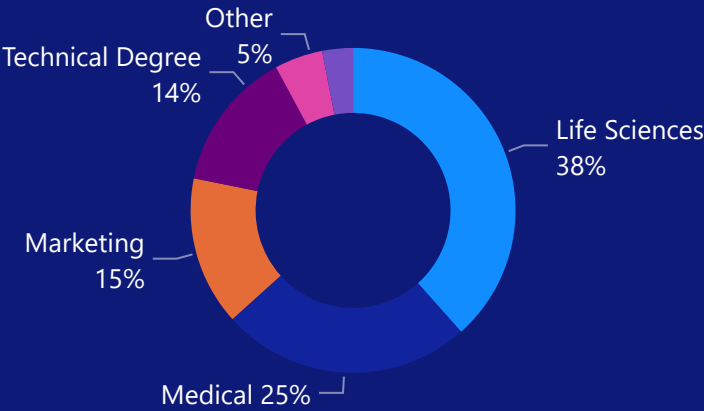
16.17%

37

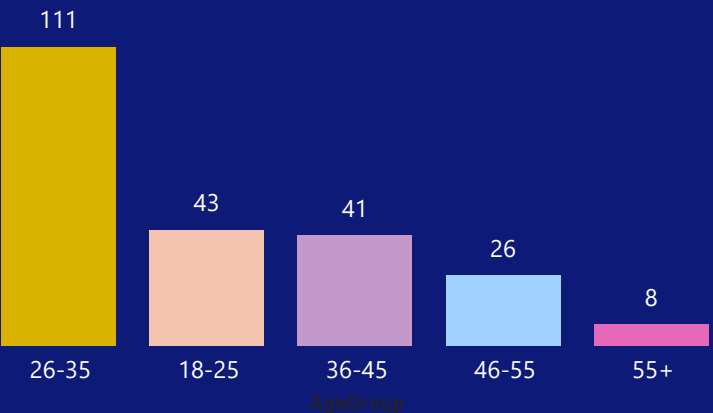
6.52K

7.0

Attrition by Education



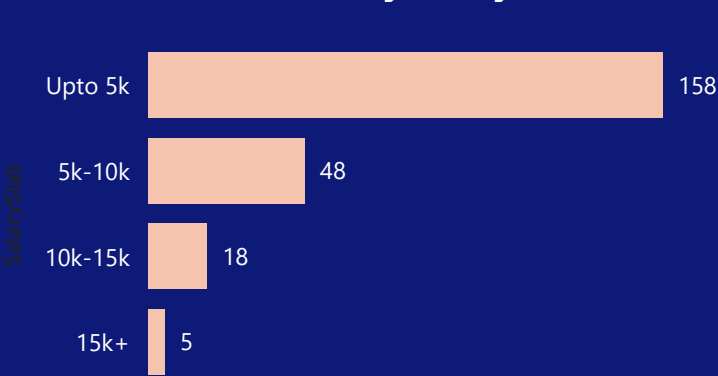
Attrition by Age



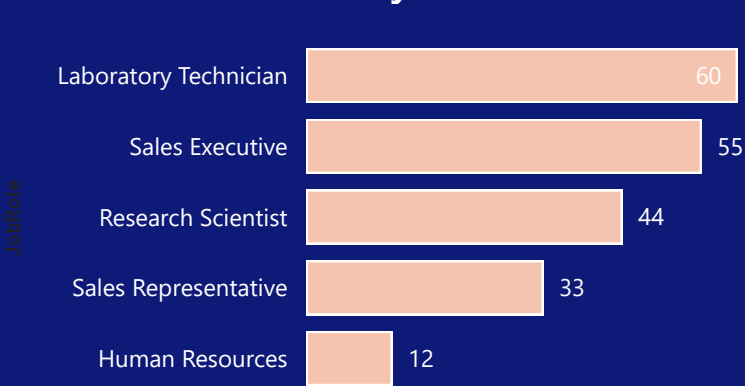
Job Satisfaction

JobRole	1	2	3	4	Total
Sales Representative	7	10	9	7	33
Sales Executive	16	9	18	12	55
Research Scientist	11	10	14	9	44
Research Director	0	1	1	0	2
Manufacturing Director	2	2	3	2	9
Manager	1	2	1	1	5
Laboratory Technician	18	8	21	13	60
Human Resources	5	2	3	2	12
Healthcare Representative	2	2	1	4	9
Total	62	46	71	50	229

Attrition by Salary



Attrition by Job Role



Attrition by Years of Service

