

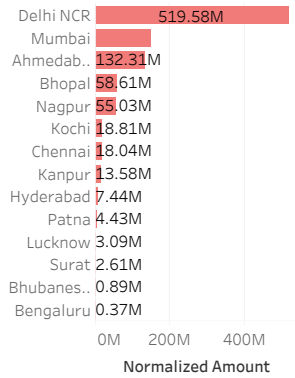
2017 2018 2019 2020

Jan Feb Mar Apr May Jun Jul Aug Sept Oct Nov Dec

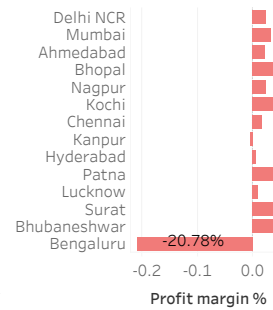
Total Revenue
984.87M

Profit
24.66M

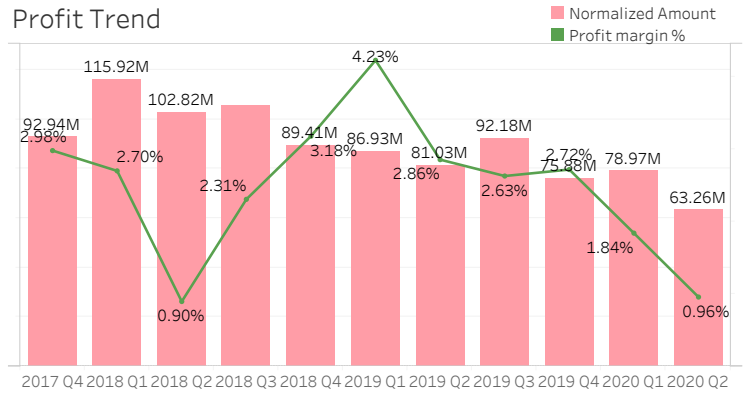
Revenue By Market



Profit Margin By Market



Profit Trend



Customer Table

Customer Name	Normalized..	Profit	Profit marg..
Electricalslance ..	1,868,461	-37,487	-2.01%
Electricalsbea St..	336,367	2,748	0.82%
Expression	430,368	15,086	3.51%
Sage	2,252,506	34,480	1.53%
Insight	3,342,051	34,610	1.04%
Zone	5,067,349	60,753	1.20%
Novus	2,359,799	75,341	3.19%
Electricalsquito ..	1,330,361	87,623	6.59%
Synthetic	6,173,068	87,752	1.42%
Propel	4,183,862	139,303	3.33%
All-Out	6,068,432	154,730	2.55%
Relief	5,230,158	170,834	3.27%
Sound	4,966,707	198,906	4.00%

E-Commerce

