

Master Credit Card Transaction Report

Total Revenue

55M

Trans Amount

45M

Trans Count

656K

Total Interest

7.8M

Q4

Q3

Q2

Q1

Silver

Blue

Gold

Platinum

Med

Low

High

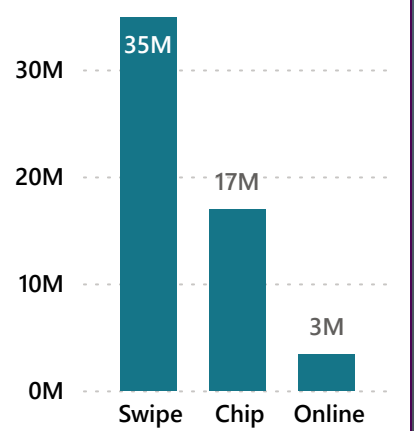
Week_Start_Date

All

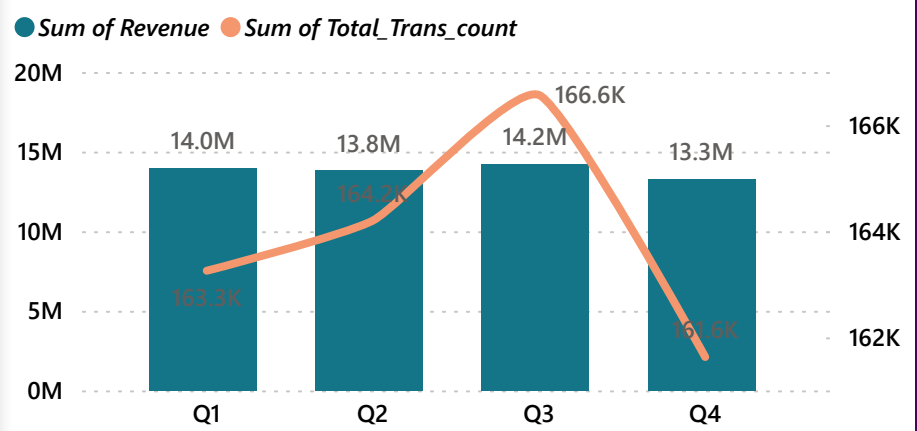
F

M

Revenue by Use Chip

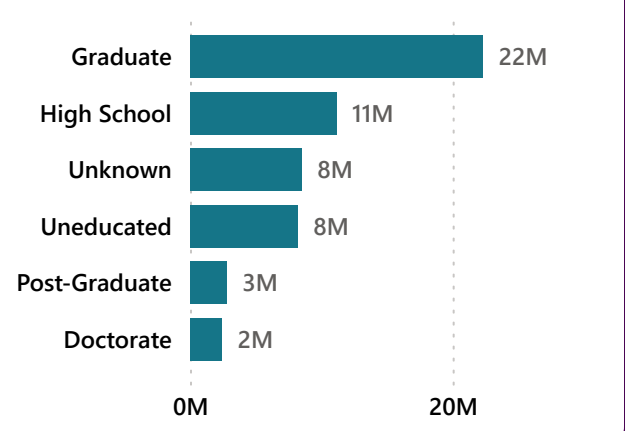


QTR Revenue and Total_Trans Count

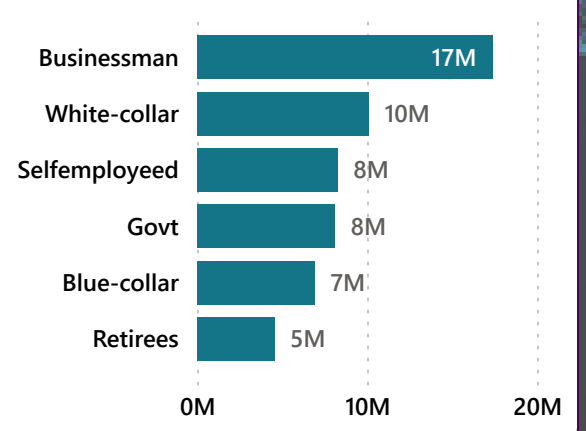


Card_Category	Total Revenue	Total Trans Amount	Total Interest Earned
Blue	46139398	36957875	64,95,887.74
Gold	2454072	2024078	3,73,784.16
Platinum	1135608	953314	1,61,629.05
Silver	5586332	4586746	8,12,081.28
Total	55315410	44522013	78,43,382.23

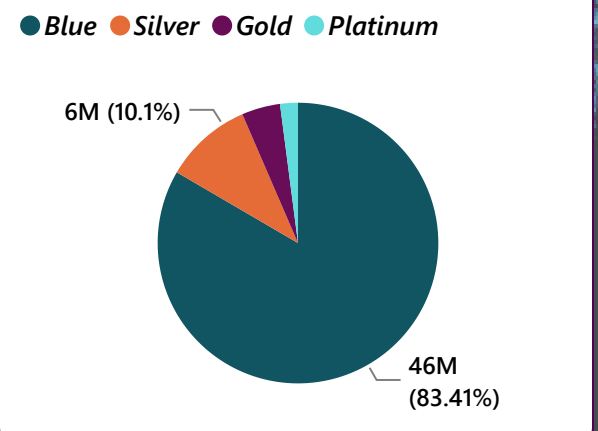
Revenue by Education Level



Revenue by Jobs



Revenue by Card Category



Revenue by Expenditure Type

