

Global Superstore Sales Dashboard

13M

Total Sales

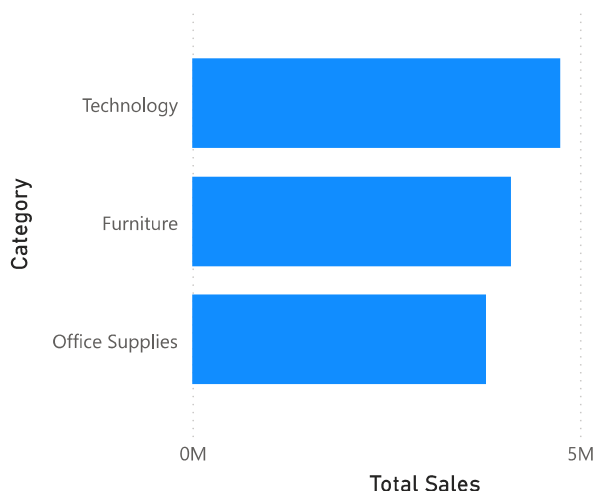
1.47M

Total Profit

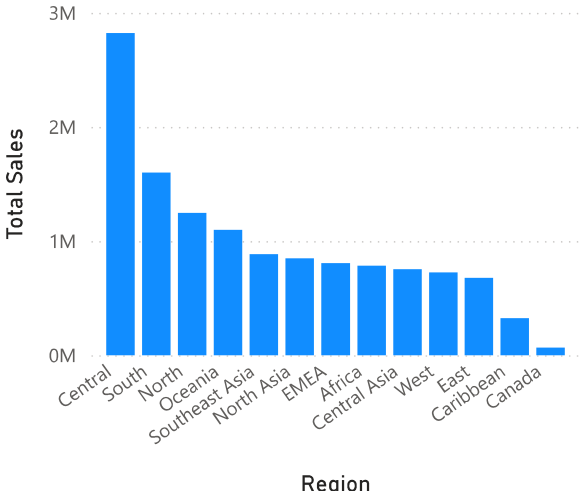
0.12

Profit Margin

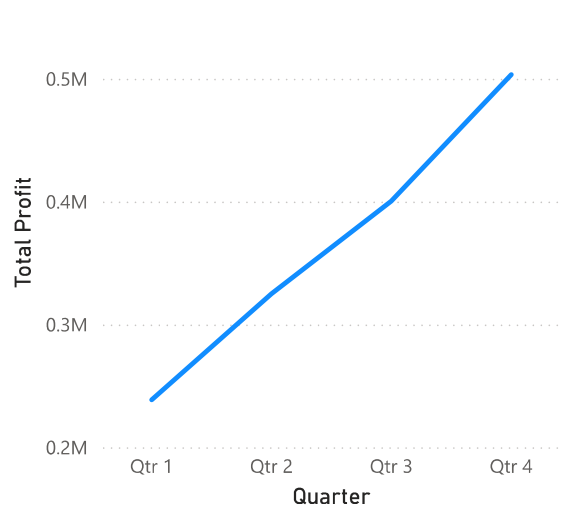
Total Sales by Category



Total Sales by Region



Total Profit by Quarter



Region

- ☐ Africa
- ☐ Canada
- ☐ Caribbean
- ☐ Central
- ☐ Central Asia
- ☐ East
- ☐ EMEA
- ☐ North
- ☐ North Asia
- ☐ Oceania

Total Sales



Year



Segment

- ☐ Consumer
- ☐ Corporate
- ☐ Home Office