

# UBER RIDE DATA ANALYSIS

Total Trips...

93K

Total Bookings

150K

Total Revenue

47M

Average Driver...

4.23

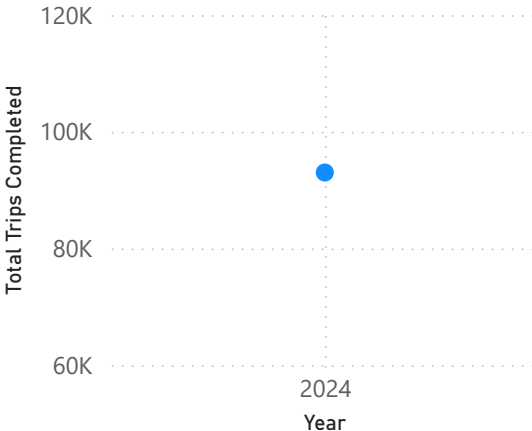
Trip Completion Rate

0.62

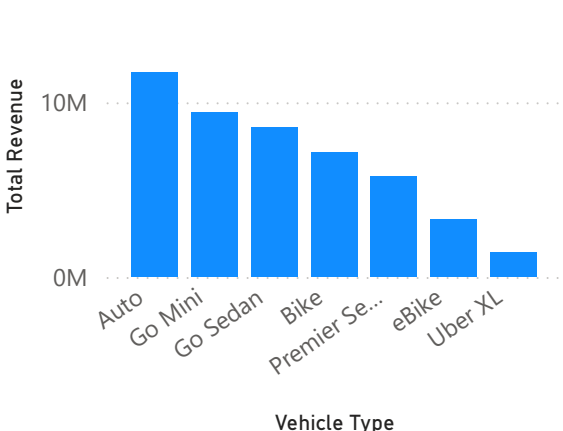
Average Fare per Trip

508....

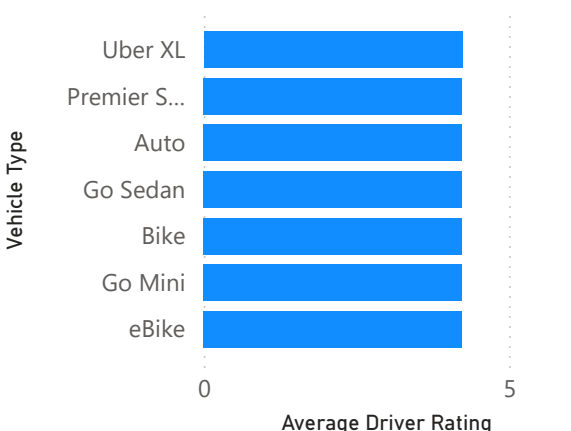
Total Trips Completed by Year



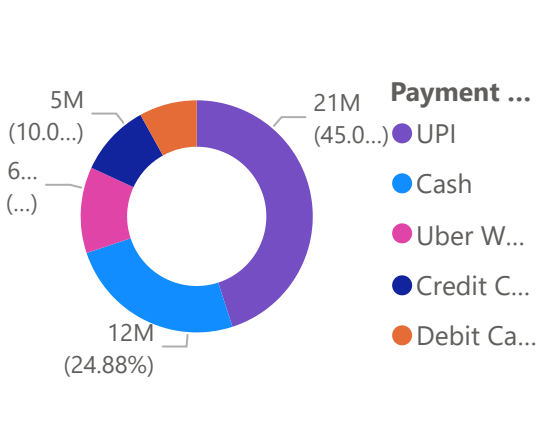
Total Revenue by Vehicle Type



Average Driver Rating by Vehicle Type



Total Revenue by Payment Method



Date

01-01-2024 30-12-2024



Vehicle Type

Auto	Bike	eBike
Go Mini	Go Sedan	Premier Sedan
Uber XL		

Payment Method

Cash	Credit Card	Debit Card
null	Uber Wallet	UPI