

CREDIT CARD TRANSACTION REPORT

Q4

Q2

Q3

Q1

57M

46M

8M

667K

Low

Med

High

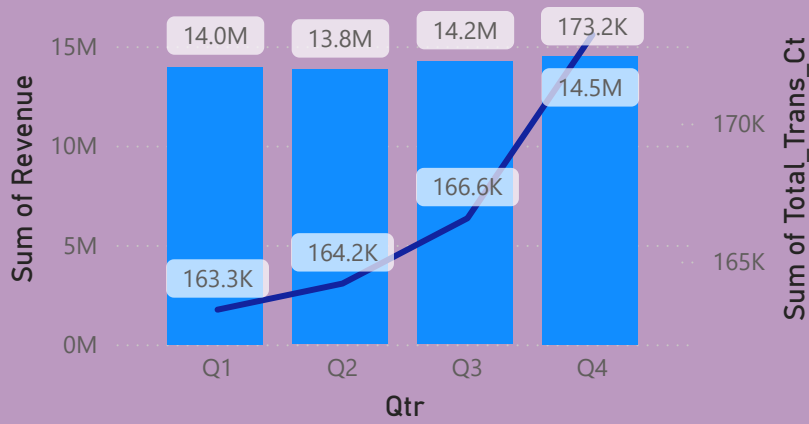
Blue

9.38K

...

QTR Revenue and Trans Count

Sum of Revenue Sum of Total_Trans_Ct



Swipe

Chip


F

M

Week_Start_Date

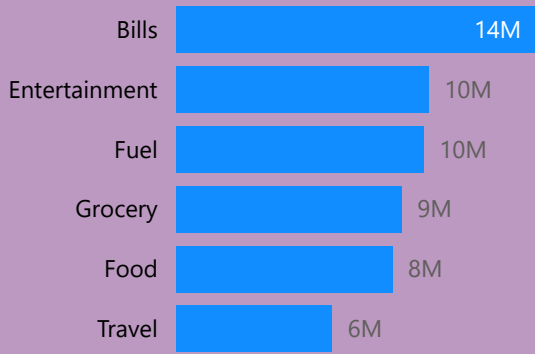
All

Revenue by Use Chip

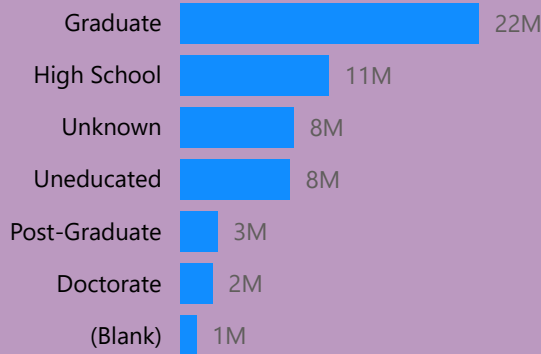


Card_Category	Sum of Revenue	Sum of Total_Trans_Amt	Sum of Interest_Earned
Blue	47188612	37840749	6614173
Silver	5659109	4647596	821923
Gold	2533682	2091362	384755
Platinum	1135608	953314	161629
Total	56517011	45533021	7982480

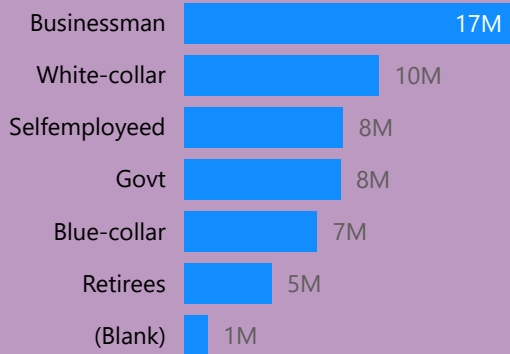
Revenue by Expenditure



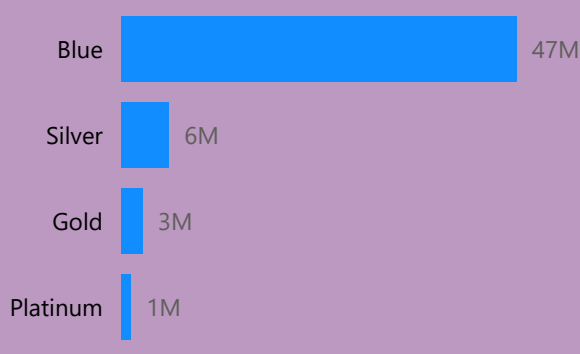
Revenue by Education



Revenue by Job



Revenue by Card



CREDIT CARD CUSTOMER REPORT

Q4

Q2

Q3

Q1

F

M

Week_Start_Date
All

Revenue

57M

Total Intrest

46M

Income

576M

CSS

3

M

F

Blue

9.38K

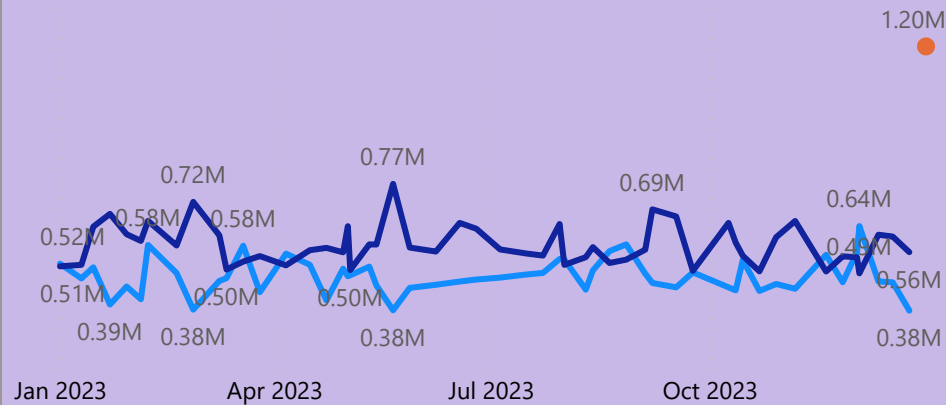
Low

Med

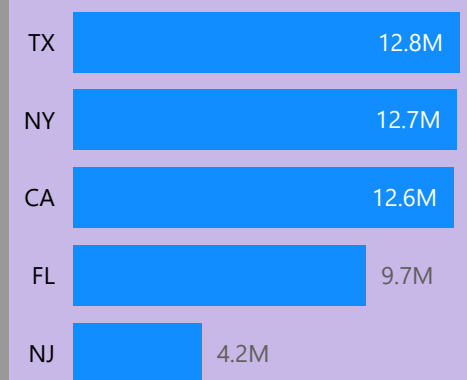
High

Customer_Job	Sum of Revenue	Sum of Interest_Earned	Sum of Income
	1201601	139098	
Retirees	4535184	630359	48675030
Blue-collar	6904279	952801	72262158
Govt	8111701	1160016	88773989
Selfemployeed	8261758	1119742	75313288
White-collar	10114656	1441074	103930055
Total	56517011	7982480	575914439

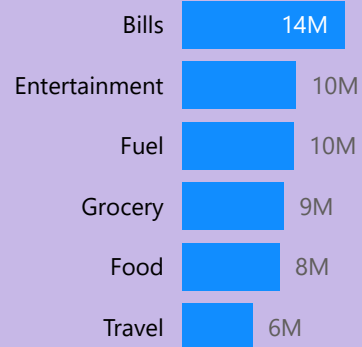
Sum of Revenue by Year, Month, Day and Gender



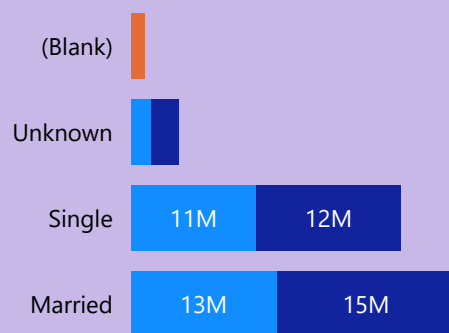
Top 5 States



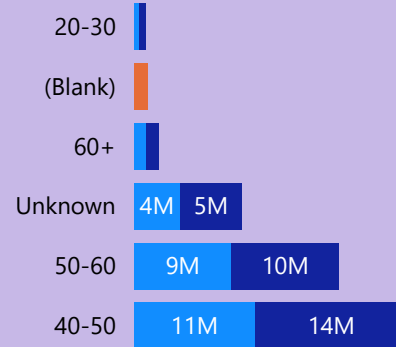
Revenue by Expenditure



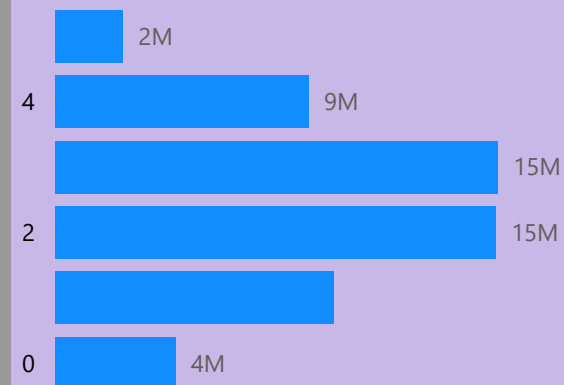
Revenue by Merital Status



Revenue by Age Group



Revenue by Dependen Count



Count of Car Owner

