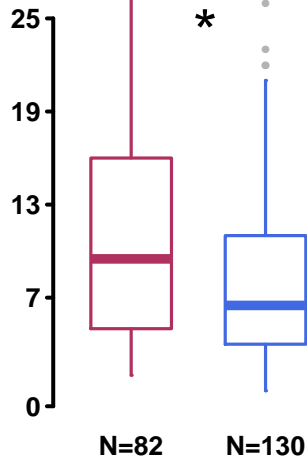
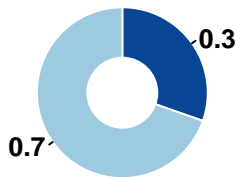


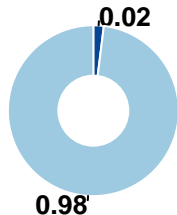
*Mutation load between APOBEC & non-APOBEC enriched samples*



*tCw load  
APOBEC samples*



*tCw load  
non-APOBEC samples*



72%  
48%  
24%  
0%

FANCA\*\*

BRIP1\*\*

CUL3\*\*

KRAS\*\*

CIC\*

HGF\*

PIK3R3\*

PMS1\*

PBRM1\*

TP53\*