

NUV YUVA 2022

# HACK FOR CHANGE - HACKATHON

---

PRESENTED BY GROUP 3

## PROJECT SYNOPSIS

THIS IS ABOUT THE DEVELOPMENT OF A COMMUNITY CONNECT WITH TRAINED NCC/ NSS VOLUNTEERS FOR REMOTE LOCATIONS DURING DISASTER . IT IS REQUIRED TO CREATE A SYSTEM OR SOFTWARE WHERE ALL VOLUNTEERS CAN BE ENROLLED, COMMUNICATE ABOUT VARIOUS VARIOUS ACTIVITIES THAT KEEP THEM CONNECTED, INTERESTED AND INVOLVED AND SHOULD BE REGISTERED DISTRICT WISE.

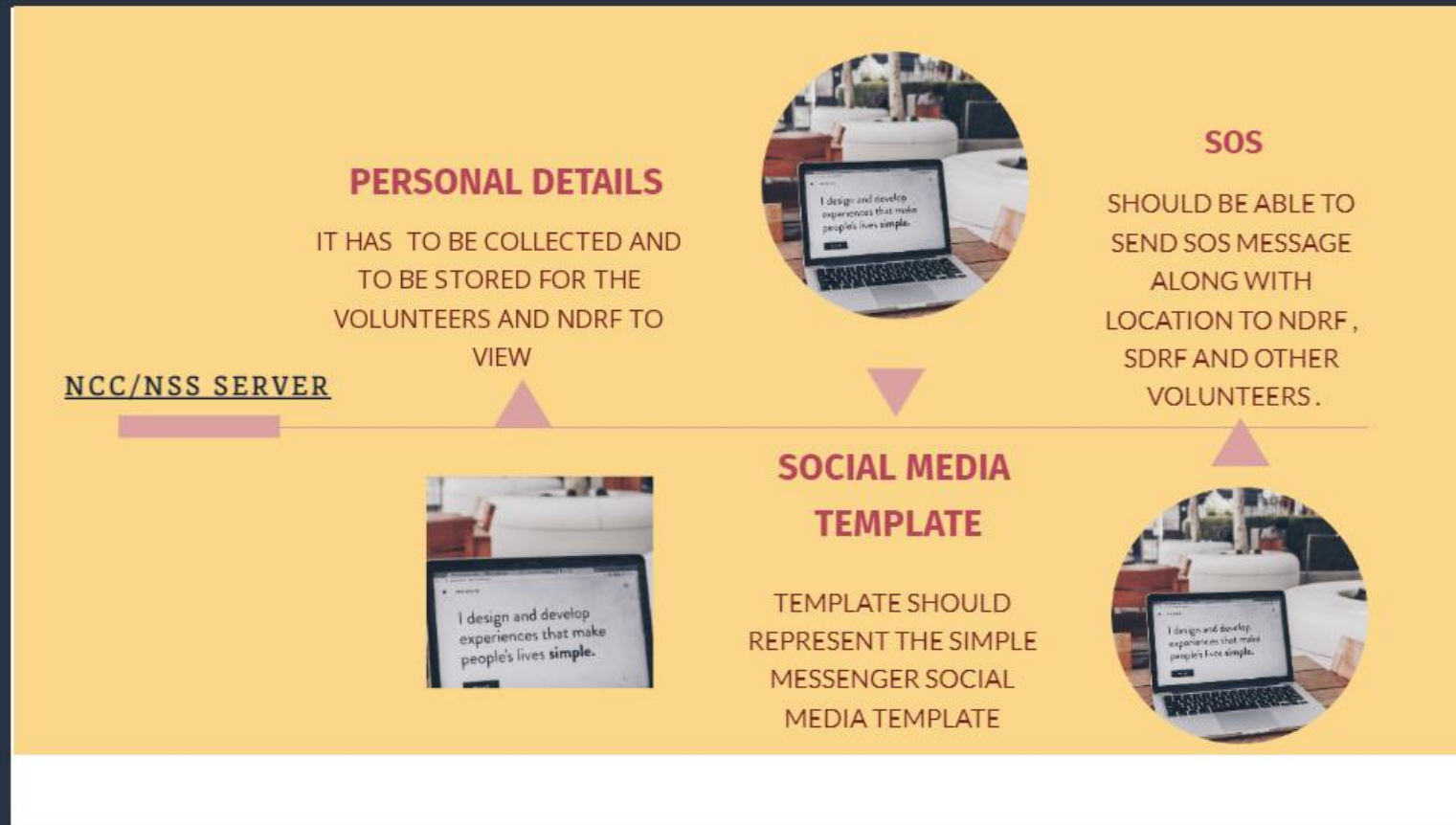


## NCC/ NSS SERVER

COLLECT THE PERSONAL  
DETAILS SO AS TO STORE IN THE  
DBMS.

# PERSONAL DETAILS

1. VOLUNTEER'S NAME
2. DATE OF BIRTH
3. CONTACT DETAILS:
  - i) EMAIL
  - ii) MOBILE NUMBER
  - iii) LANDLINE NUMBER
4. HOME LOCATION
5. NCC/NSS JOINING AND COMPLETION DATE
6. WING





## NDRF SERVER

### DATABASE

ALL THE DETAILS  
ENTERED BY THE  
VOLUNTEERS SHOULD  
BE VISIBLE .



### SOS & TRACKER

THEY SHOULD ABLE TO  
SEND AND RECIEVE SOS  
MESSAGE ALONG WITH  
LOCATION AND SHOULD  
SHOULD ALSO BE ABLE  
TO TRACK THE  
LOCATION OF  
VOLUNTEERS.

### SOCIAL MEDIA TEMPLATE

SHOULD HAVE A  
SOCIAL MEDIA  
TEMPLATE.








FileEditWindowHelp

Dashboard

community connect for NCC/NSS

COMMUNITY CONNECT  
FOR NCC & NSS WITH  
NDRF








HELLO!

This is the introductory page of the website , from where we can navigate into the next page by clicking onto the the "HELLO !" text .

<7 / 20>

7. Untitled





10:26 AM  
4/8/2022

Visme

File Edit Window Help

Dashboard community connect for NCC/NSS



Here , each important element of the website are given different webpages. if you click onto these words , they would navigate through those pages immediately.

< 8 / 20 >

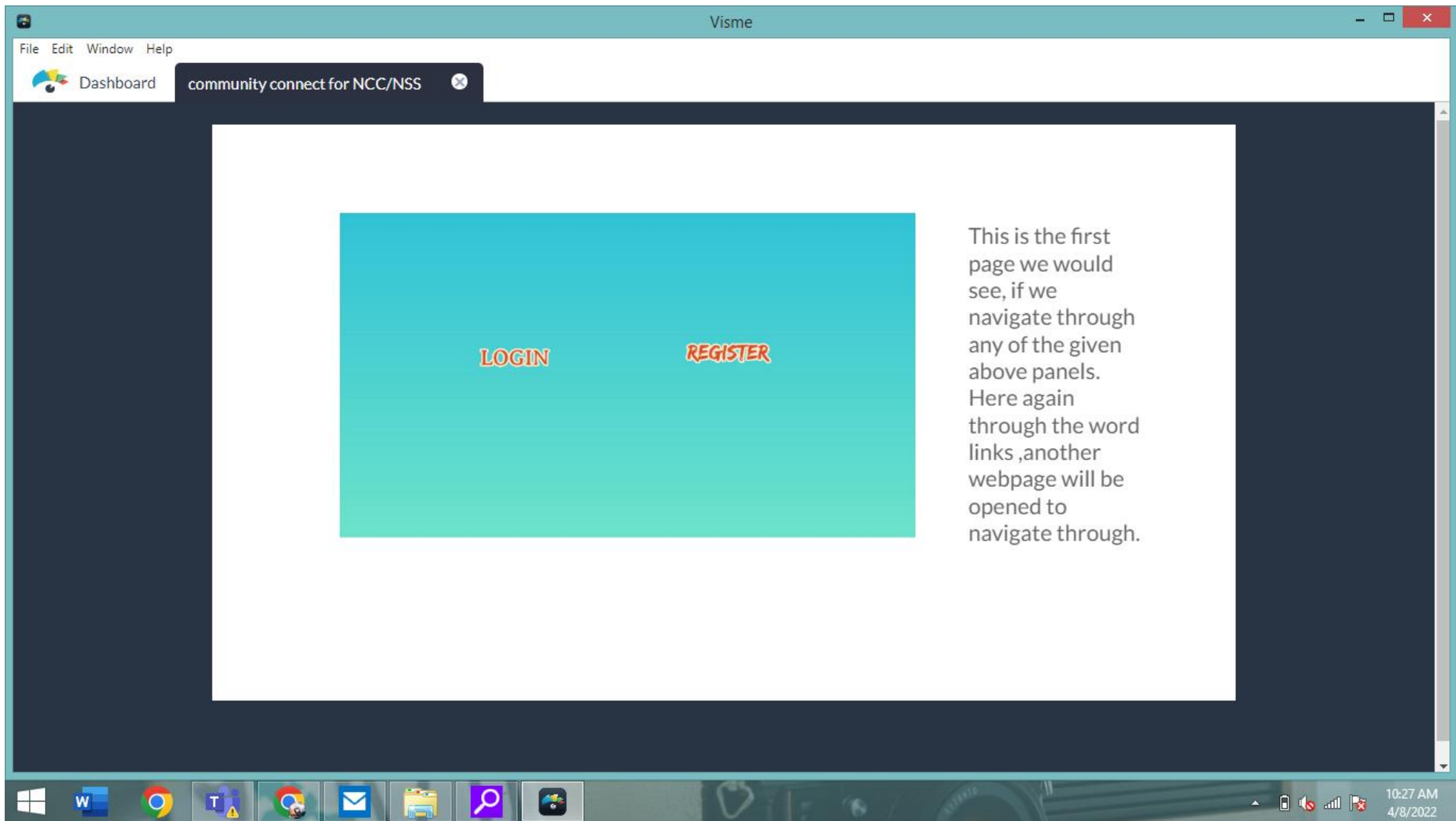
8. Untitled

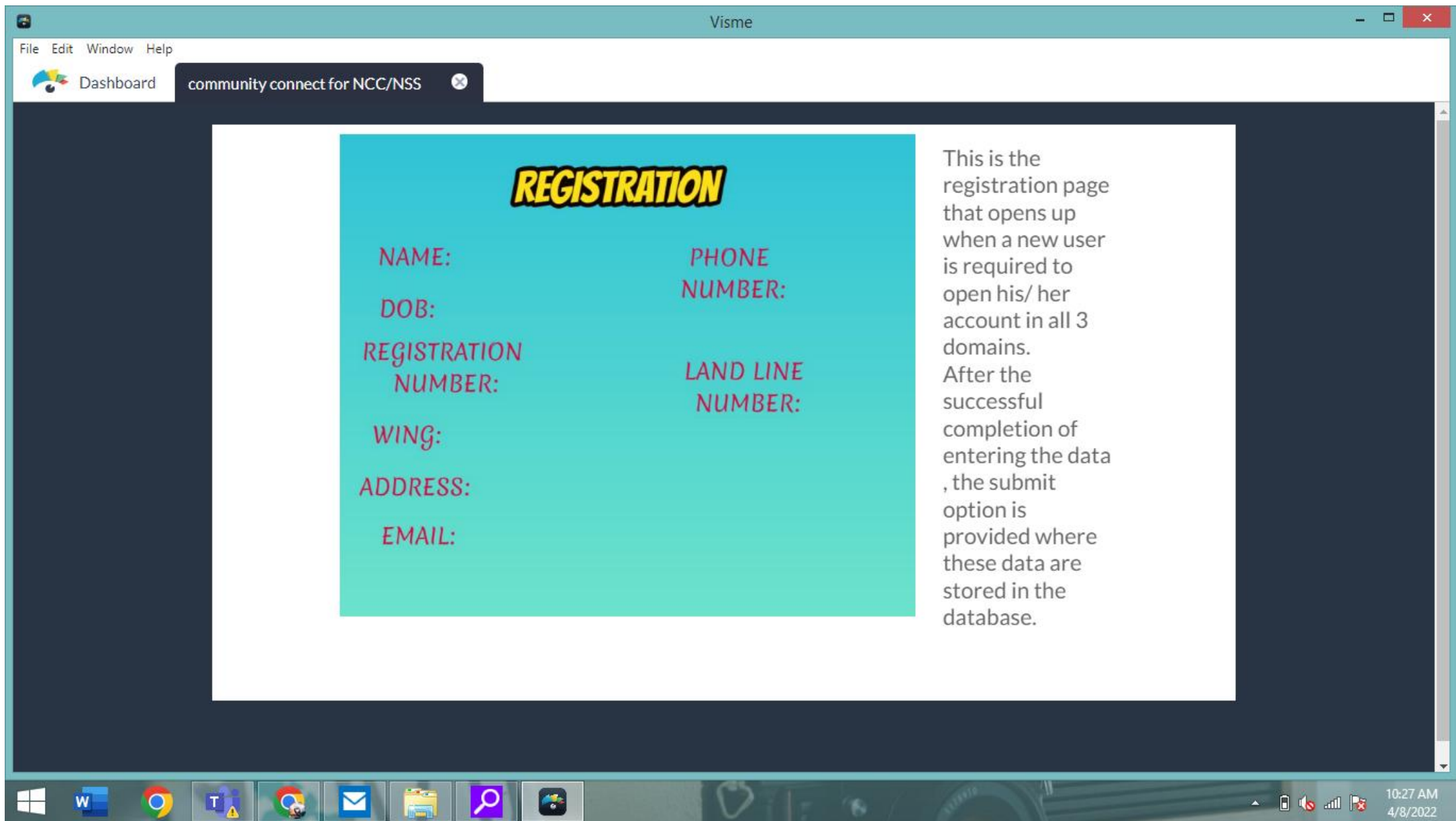




10:27 AM  
4/8/2022







## **REGISTRATION**

NAME:

PHONE  
NUMBER:

DOB:

REGISTRATION  
NUMBER:

LAND LINE  
NUMBER:

WING:

ADDRESS:

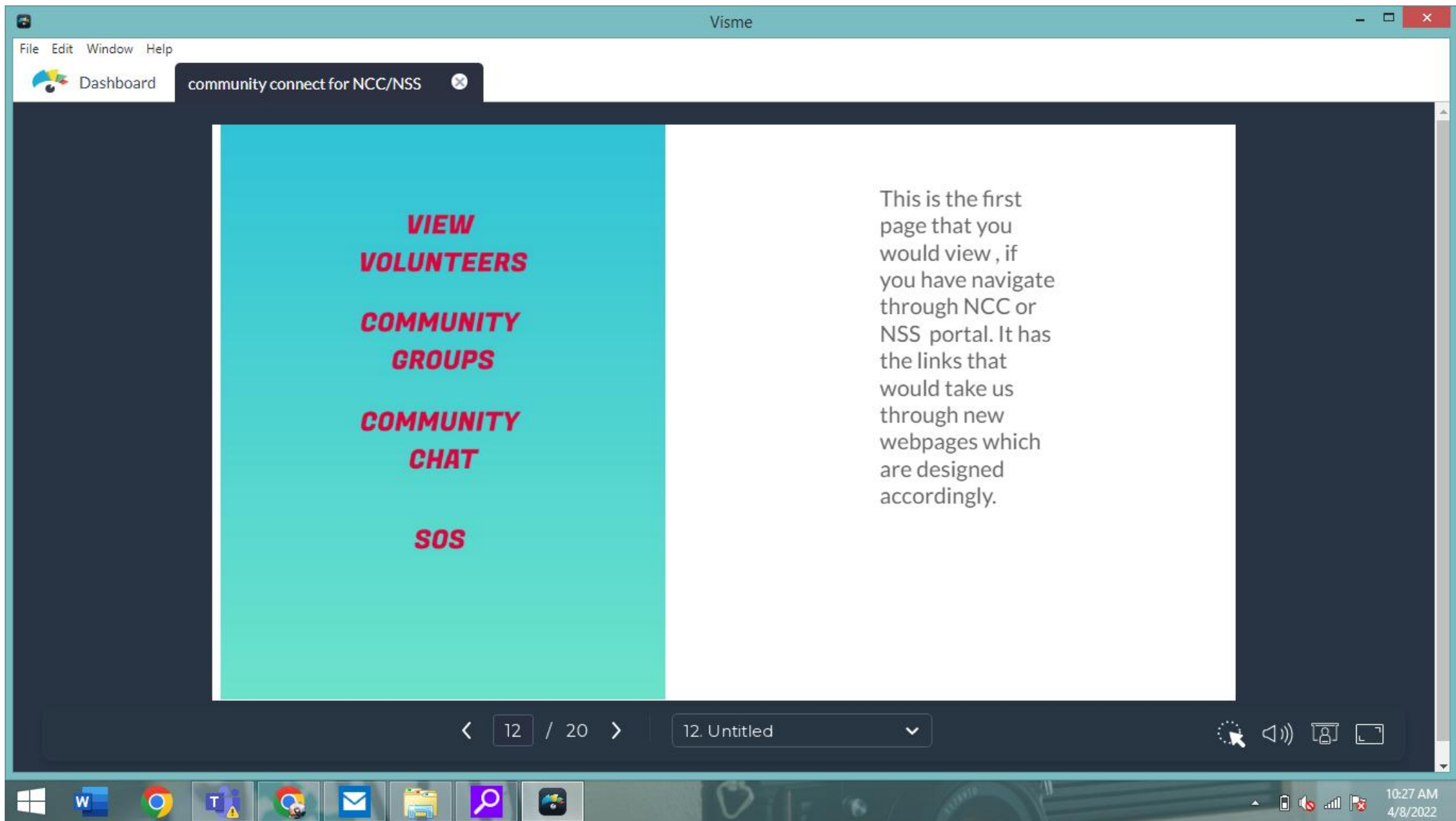
EMAIL:

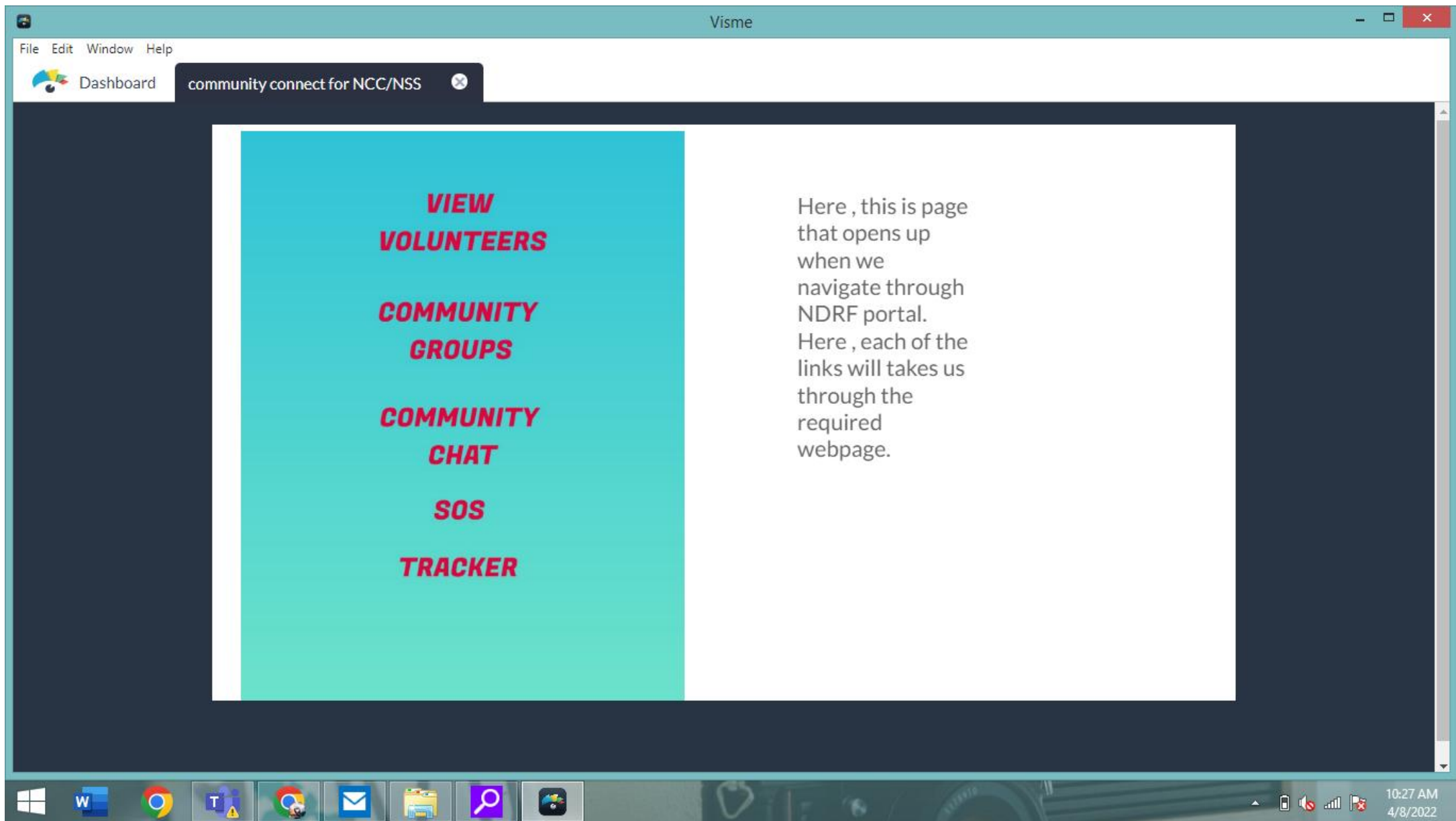
This is the registration page that opens up when a new user is required to open his/ her account in all 3 domains. After the successful completion of entering the data , the submit option is provided where these data are stored in the database.

REGISTRATION  
NUMBER:

ENTER





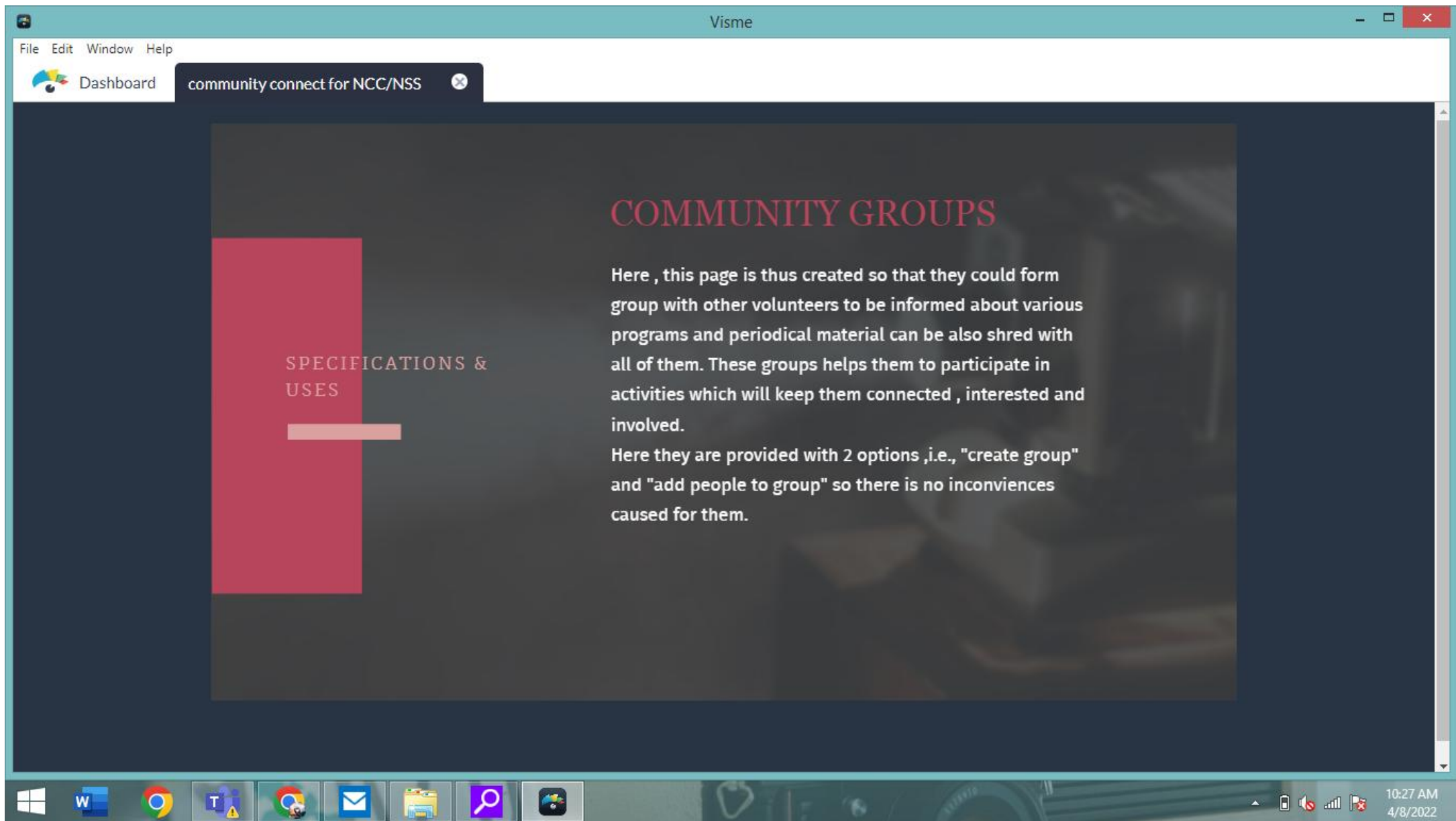


## SPECIFICATIONS AND USES

< 14 / 20 >







## COMMUNITY GROUPS

### SPECIFICATIONS & USES

Here , this page is thus created so that they could form group with other volunteers to be informed about various programs and periodical material can be also shared with all of them. These groups help them to participate in activities which will keep them connected , interested and involved.

Here they are provided with 2 options ,i.e., "create group" and "add people to group" so there is no inconvenience caused for them.



FileEditWindowHelp

Dashboard

community connect for NCC/NSS

SOS

SPECIFICATIONS & USES

This is the emergency message that can be sent to others in cause of disaster , so that the help could arrive.

Here, everyone are provided the option to send the SOS .

While NCC & NSS will send there SOS to both NDRF and SDRF .

Messages will include the location of help needed and the what type of disaster it is.

Once NDRF sends their SOS t other volunteers , their will be an automatic consent form generation , so as , that they know who are willing to participate to help them.

Windows Taskbar

10:28 AM

4/8/2022

FileEditWindowHelp

Dashboardcommunity connect for NCC/NSS

SPECIFICATIONS AND USES

# TRACKERS

Only NDRF will be allowed to use this option. This ensures that the volunteers have safely reached and also to ensure their safety.


Once the SOS is accepted and the consent form is signed , the location of the volunteers are shared to NDRF team so that they can track them when needed.


Mobile phone tracking is basically done either SIM based or wifi based.

Here the sharing the real time location information will be developed by utilizing packages of CLLocation ManagerClass on ios and android or via attaching other website links into it.

<17 / 20>

17. Slide





10:28 AM  
4/8/2022

Visme

File Edit Window Help

Dashboard community connect for NCC/NSS

## LANGUAGES AND TECHNIQUES USED

FOR WEBSITE DEVELOPMENT:

1. HTML 5
2. CSS
3. JAVASCRIPT

FOR DATABASE MANAGEMENT:

SQL DATA STORAGE - MYSQL.

CLOUD STORAGE & BACKUP - CUSTOMIZE THE APPLICATION. LIKE WEB INTERACE,THEMES AND COLOURS.

PYTHON FOR CHATBOX CREATION.

AJAX FOR POST OPTION IN MESSAGE SINCE WE NEED TO POST MESSAGE WITHOUT THE NEED TO LOAD CHAT THREAD AGAIN AND AGAIN.

JAVA - VIDEO CALLING OPTION.

< 18 / 20 > 18. Slide

10:28 AM 4/8/2022

