

Tab 1

Average Revenue

1 Average Margin.

2

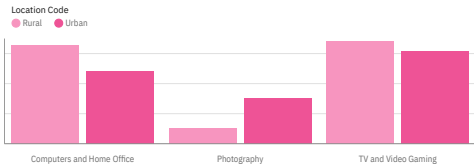


\$6,394,818.00

1 = 1K Revenue

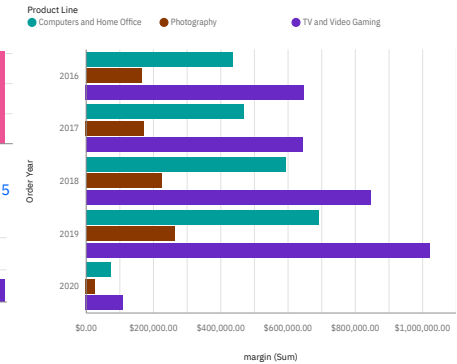
margin

Revenue by Product Line colored by Location Code

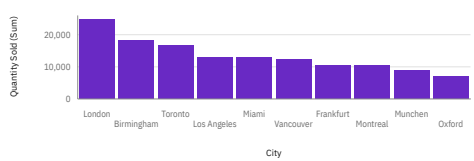


3 margin by Order Year colored by Product Line

4



Top 10 Quantity Sold by City.



Filter(s) applied to the visualization(s):

Widget 1

Product Line Includes: Computers and Home Office, Photography, TV and Video Gaming

Widget 2

Product Line Includes: Computers and Home Office, Photography, TV and Video Gaming

Widget 3

Location Code Excludes: Suburban

Product Line Includes: Computers and Home Office, Photography, TV and Video Gaming

Product Line Includes: Computers and Home Office, Photography, TV and Video Gaming

Widget 4

Product Line Includes: Computers and Home Office, Photography, TV and Video Gaming

Widget 5

Product Line Includes: Computers and Home Office, Photography, TV and Video Gaming

Quantity Sold Top 10