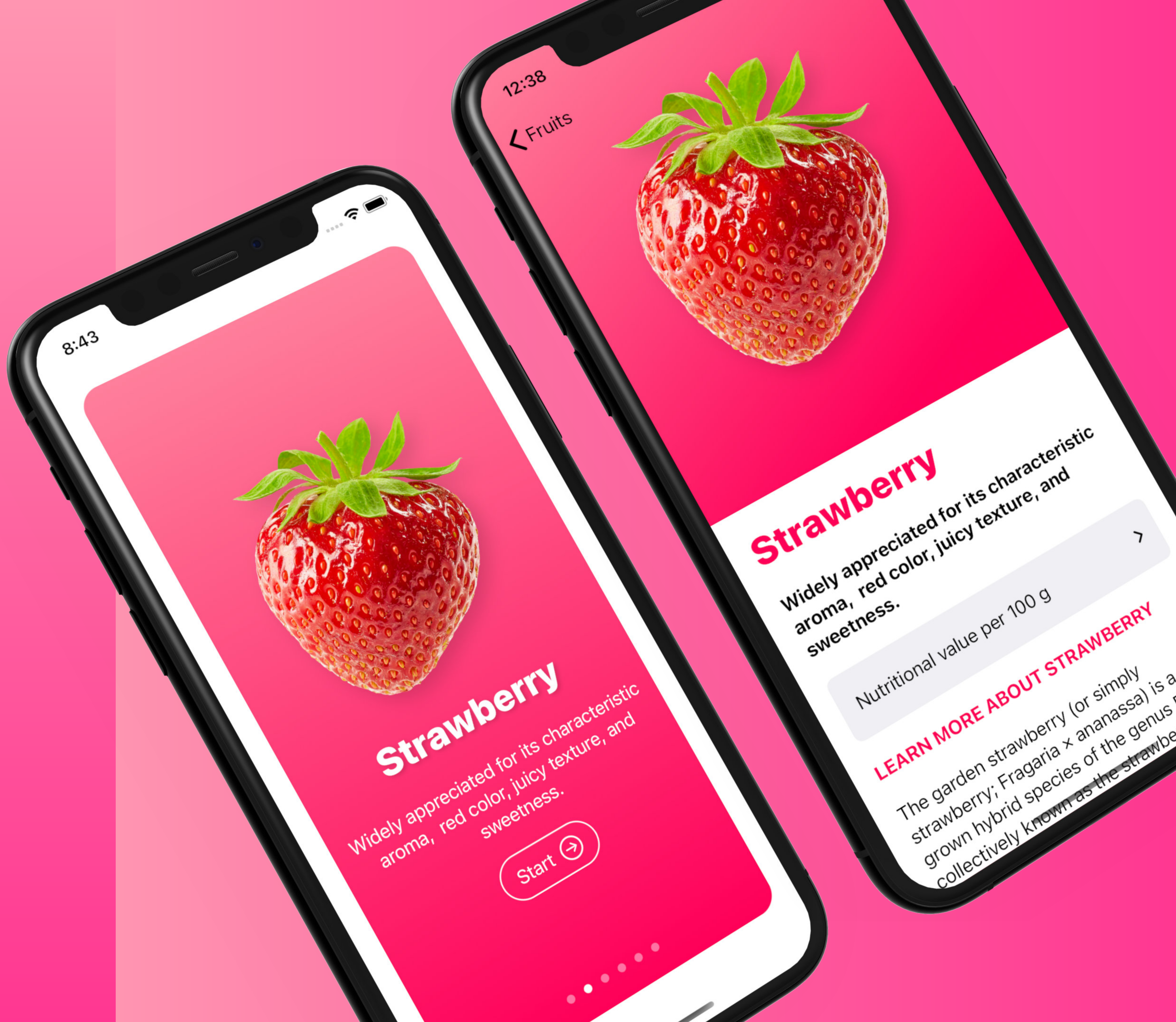


SWIFTUI 2 IOS 14

# FRUITS ONBOARDING



**SwiftUI**  
MASTERCLASS

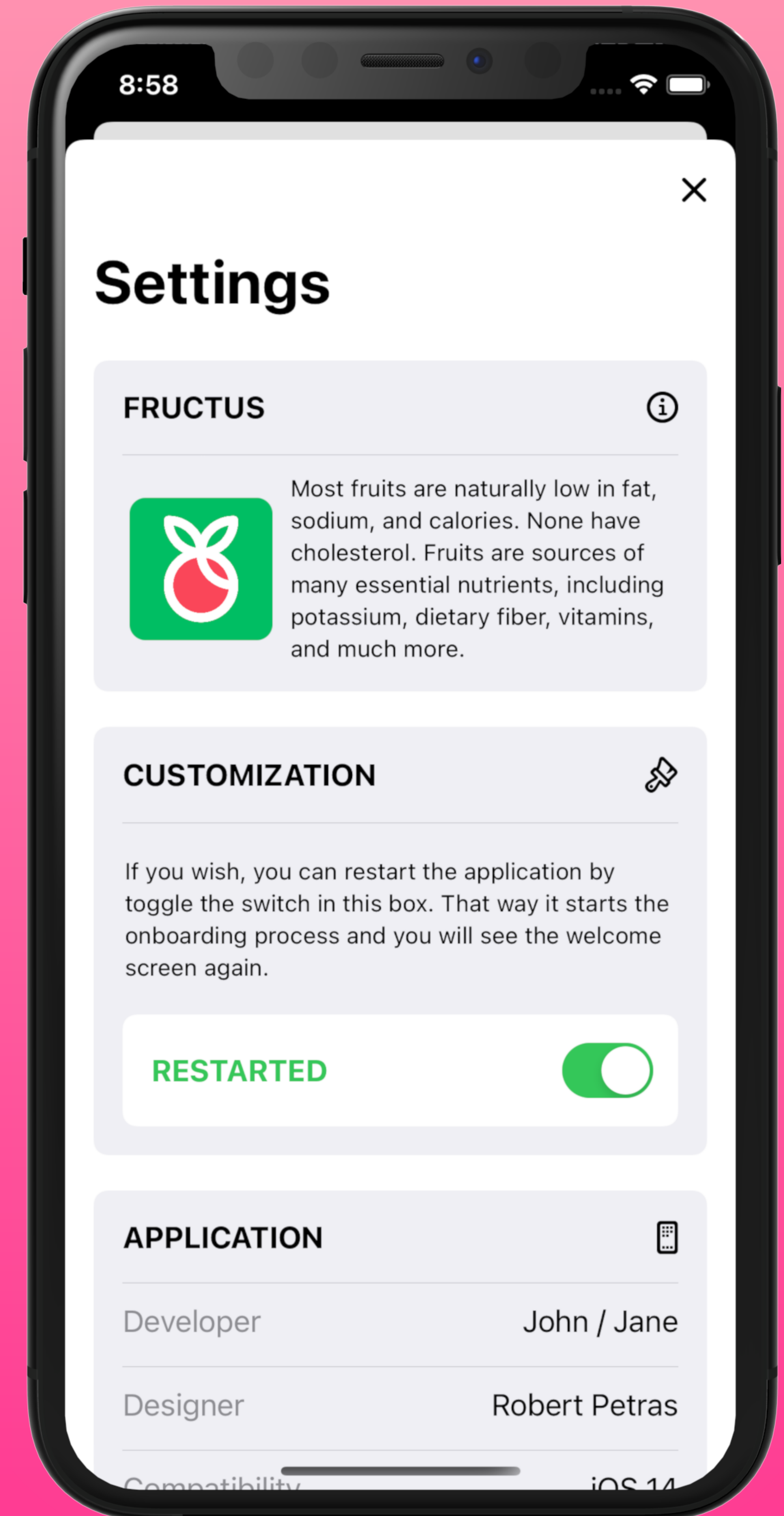




WHAT WILL YOU LEARN?

# OBJECTIVES

- 1 How to develop an iOS 14 application with SwiftUI 2.0 framework *CORE TOPIC*
- 2 How to create an Onboarding Screen with Page Tab View *CORE TOPIC*
- 3 How to create a data model and fetch data using Swift language *CORE TOPIC*
- 4 How to store the state of the app with the new App Storage *CORE TOPIC*
- 5 How to display an Onboarding or a Home screen *NEW FEATURE*
- 6 Understand how the new App Life Cycle works in SwiftUI 2.0 *NEW FEATURE*
- 7 Learn how to use the new Link View in SwiftUI 2.0 *NEW*
- 8 Learn how to use the new Group Box View in SwiftUI 2.0 *NEW*
- 9 Learn how to use the new Disclosure View in SwiftUI 2.0 *NEW*
- 10 How to display views dynamically in a List View with a loop *PRACTICE*






USER INTERFACE AND USER EXPERIENCE

# APP DESIGN

- 1 Outstanding graphics
- 2 Light and Dark Apperances
- 3 Amazing Subtle Animation
- 4 Dynamic Background Gradients
- 5 Modern iOS 14 Layout Design
- 6 Clean User Interface Design







[robertpetras.com](https://robertpetras.com)



[swiftuimasterclass.com](https://swiftuimasterclass.com)



[twitter.com/robertpetras](https://twitter.com/robertpetras)



Copyright © Robert Petras All rights reserved.