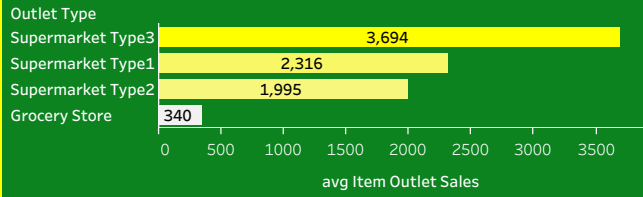

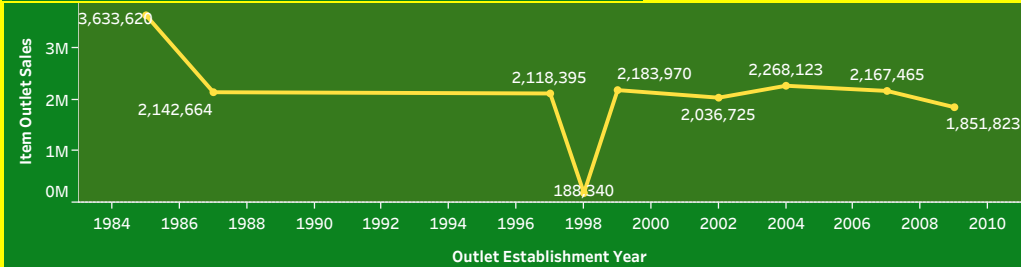
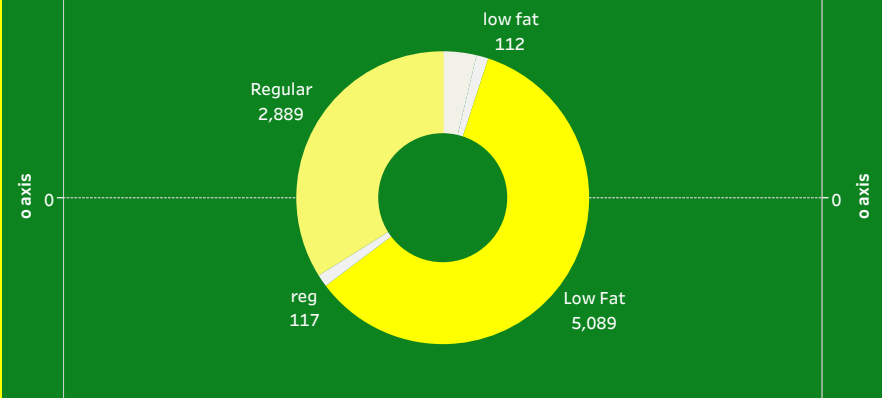


Blinkit Sales Dashboard



Item Type	
Baking Goods	126.38
Breads	140.95
Breakfast	141.79
Canned	139.76
Dairy	148.50
Frozen Foods	138.50
Fruits and Vegetables	144.58
Hard Drinks	137.08
Health and Hygiene	130.82
Household	149.42
Meat	139.88
Others	132.85
Seafood	141.84
Snack Foods	146.19
Soft Drinks	131.40



Item Type	
Soft Drinks	892,898
Meat	917,566
Health and Hygiene	1,045,200
Baking Goods	1,265,525
Canned	1,444,151
Dairy	1,522,594
Frozen Foods	1,825,735
Household	2,055,494
Snack Foods	2,732,786
Fruits and Vegetables	2,820,060



Total Sale	Average MRP	#####
18,591,125	141.0	