

blinkit

India's Last Minute App

FILTER PANEL

Outlet Location Type

All

Outlet Size

All

Item Type

All

RESET

\$1.20M

TOTAL SALES



141

AVG SASLES



3.9

AVG RATING



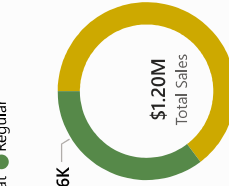
8523

NO OF ITEMS

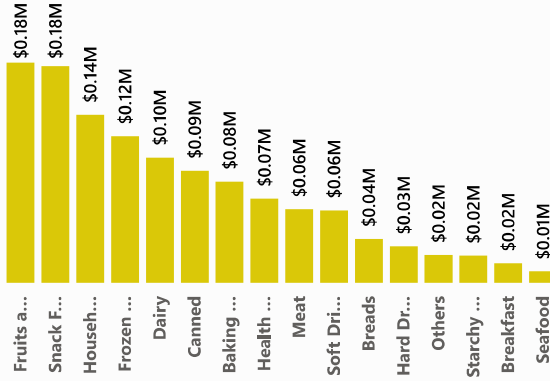


Fat Content

Low Fat Regular

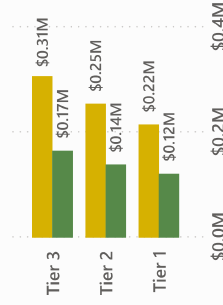


Item Type



Fat by Outlet

Low Fat Regular



Outlet Establishment

\$250K

\$200K

\$150K

\$100K

\$50K

\$205K

\$132K

\$133K

\$131K

\$79K

2010

2015

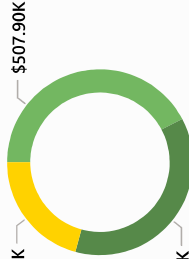
2020

Outlet Size

Medium Small High

Outlet Location

100%



Tier 3

Tier 2

Tier 1

71.3%



Outlet Type

Outlet Type

Total Sales

Avg Sales

Avg Rating

No of Items

Item Visibility

Supermarket Type2	\$1,31,477.78	142	4	928	0.06
Grocery Store	\$1,51,939.15	140	4	1083	0.10
Supermarket Type1	\$7,87,549.89	141	4	5577	0.06
Supermarket Type3	\$1,30,714.67	140	4	935	0.06