



## Customer Churning

Total  
Customers  
**7043**

Churned  
**1,869**

Stayed  
**5,174**

Total Revenue  
**\$13.19M**

Loss  
**\$2.86M**

Duration  
(Months)  
**72**

Churn  
☐ Churned  
☐ Stayed

Gender  
☐ Female  
☐ Male

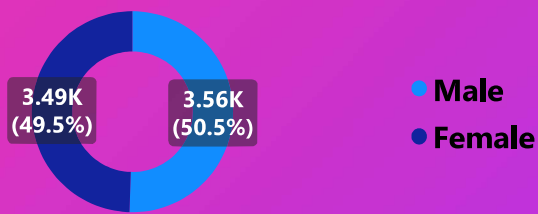
Partners  
**3,402**

Without  
partners  
**3,641**

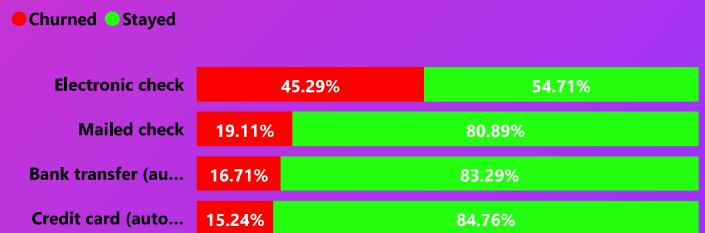
Female  
**3488**

Male  
**3,555**

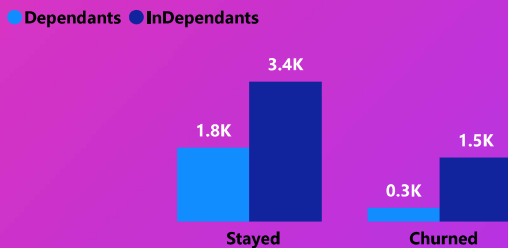
### Customers By Gender



### Payment Methods



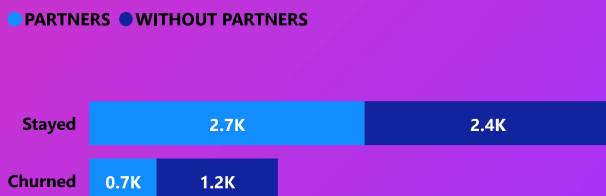
### Dependants & InDependants



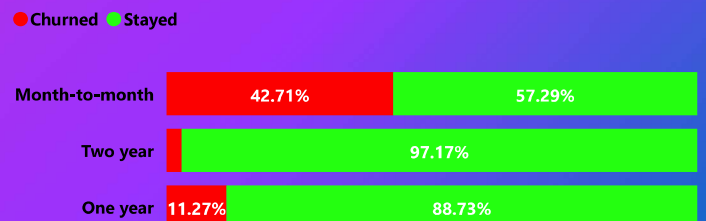
### Churning by Duration



### Partner or Without partner



### Contract Type



## Revenue & Loss

Dependent  
Customers  
2,110

Independent  
Customers  
4,933


Total Charge  
\$16.06M

Loss  
\$2.86M

Total  
Revenue  
\$13.19M

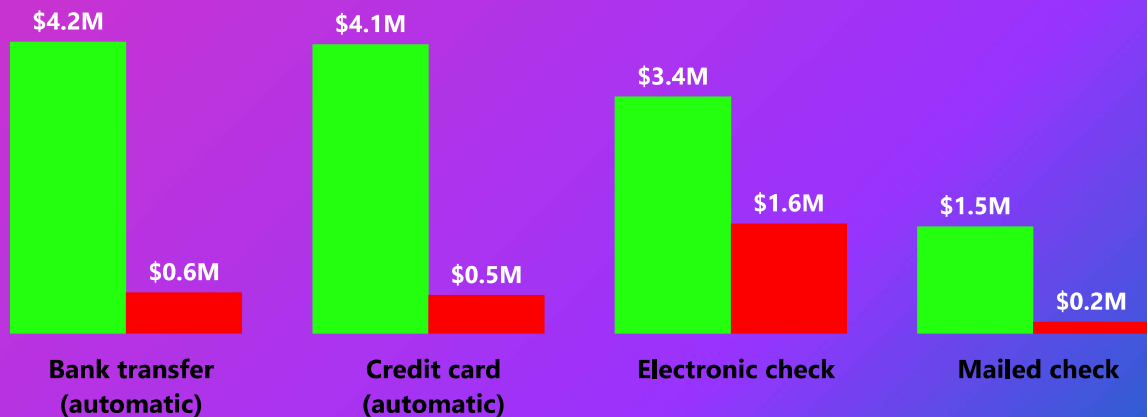
### Loss and Revenue by Duration

● Loss ● Revenue



### Revenue and Loss by PaymentMethod

● Revenue ● Loss



# Diversity and Inclusion Report

Total Employees

500

Avg. Performance Rating



New Hires

66

Resigned in 2020

47

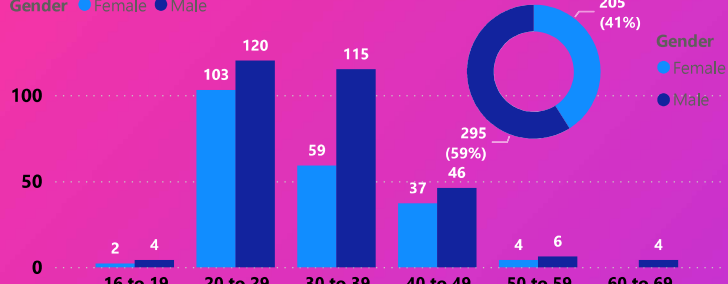
Current Employees

453

## Age & Gender of Our Employees

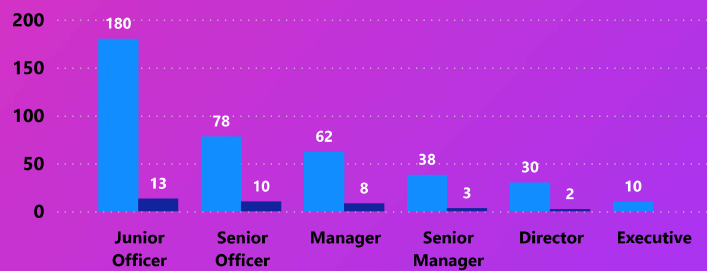
### Count of Gender by Gender

Gender ● Female ● Male

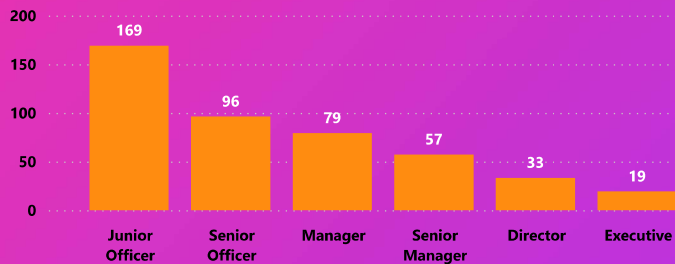


## Promotions in 2020

Promotions in FY 20 ● No ● Yes

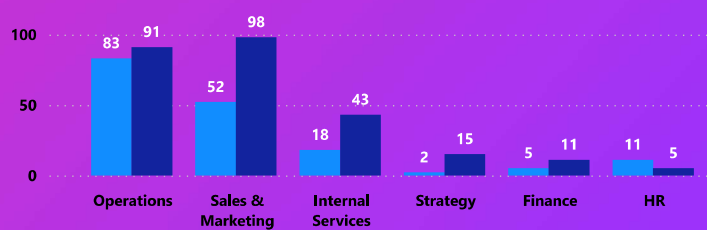


## Employees Position Now

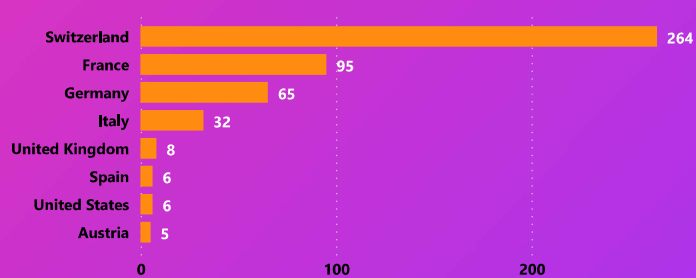


## New hire FY20

● Female ● Male

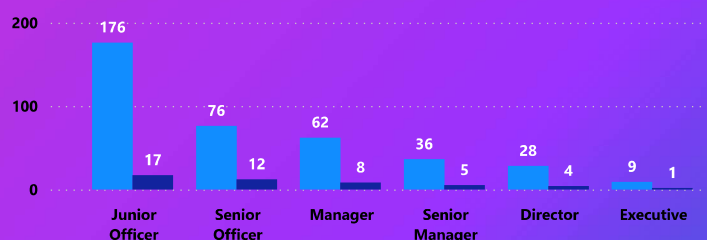


## Employees Nationality



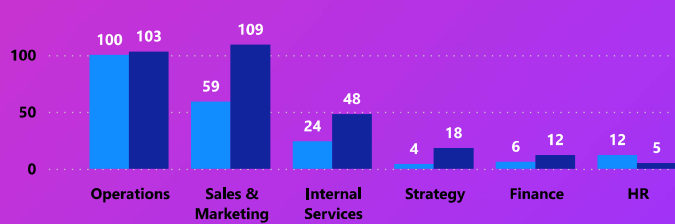
## Employees Resignation

Resigned FY 20 ● No ● Yes



## Gender Distribution as Per Department

Gender ● Female ● Male



## Promotions in FY 21

Promotions in FY 21 ● No ● Yes

