

Super Store Sales Dashboard

Region

Central

East

South

West

sales

1.6M

Quantity

22K

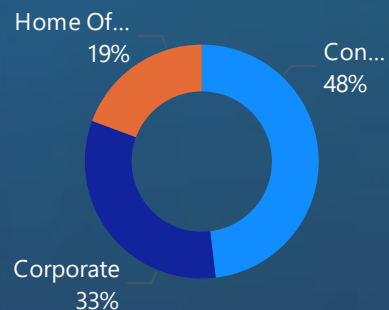
Profit

175K

Ship Days

10

Sum of Sales by Segment

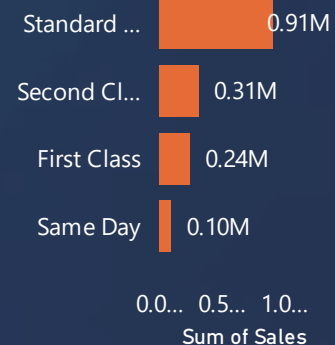


Sum of Sales by Month and Year

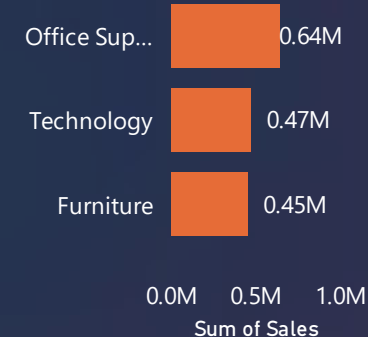
Year ● 2019 ● 2020



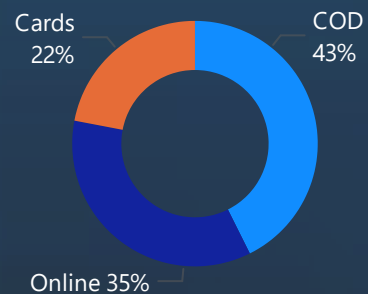
Sum of Sales by Ship Mode



Sum of Sales by Category

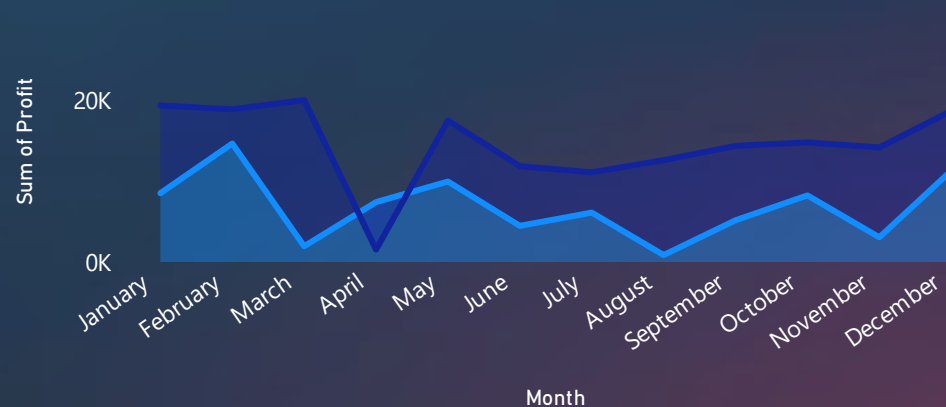


Sum of Sales by Payment Mode




Sum of Profit by Month and Year

Year ● 2019 ● 2020



Sum of Sales by Sub-Category



Sum of Sales by Order Date

