

Cucumber Report

19 Dec 2023, 20:50:05

Start : Dec 19, 8:41:02.130 pm

End : Dec 19, 8:50:01.706 pm

Duration : 8 m 59.576 s

Features

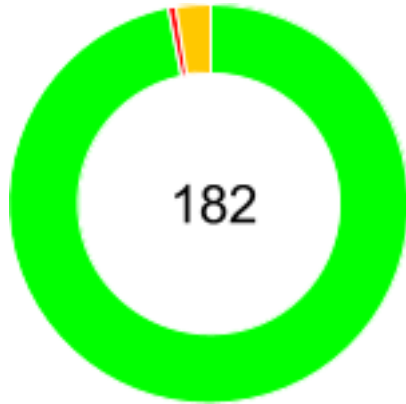
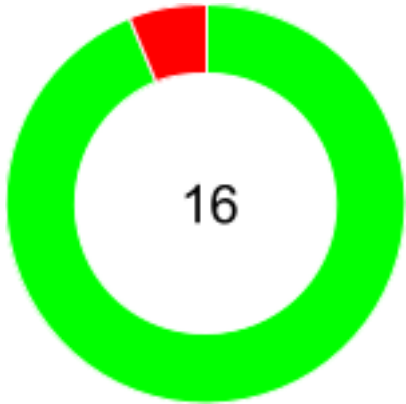
Scenarios

Steps

PASSED - 3
FAILED - 1
SKIPPED - 0

PASSED - 15
FAILED - 1
SKIPPED - 0

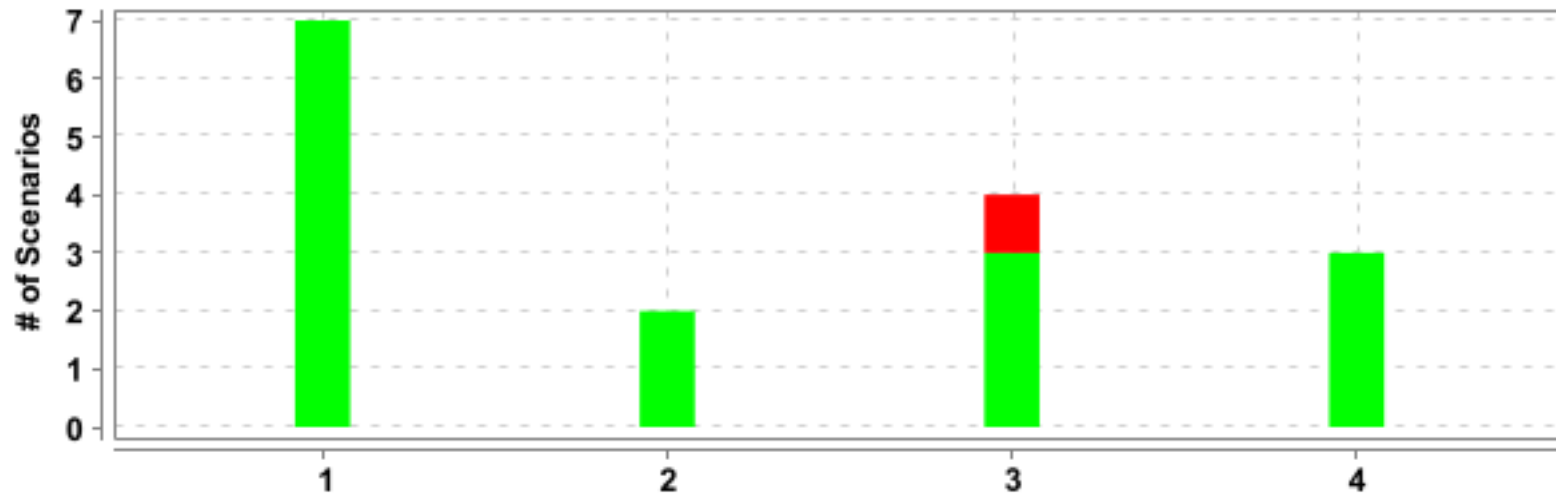
PASSED - 176
FAILED - 1
SKIPPED - 5



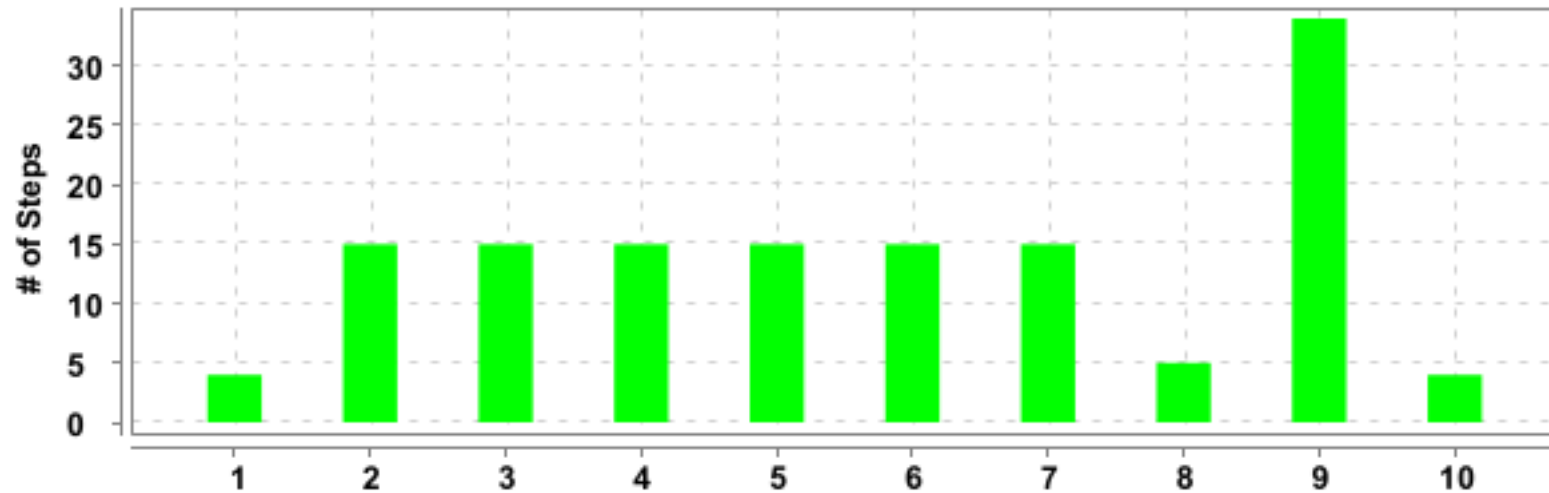
Feature		Scenario				Step			
Name	Duration	T	P	F	S	T	P	F	S
<u>verifyProductArrangeInAlphaBaticalOrder</u>	3 m 15.011 s	7	7	0	0	94	94	0	0
<u>Laptops & Notebooks Feature</u>	1 m 14.714 s	2	2	0	0	39	39	0	0
<u>My Account Test</u>	3 m 20.016 s	4	3	1	0	37	31	1	5
<u>Top Menu Feature</u>	1 m 9.785 s	3	3	0	0	12	12	0	0

#	Feature Name	Scenario Name
1	<u>My Account Test</u>	<u>Verify That User Register Account Successfully</u>

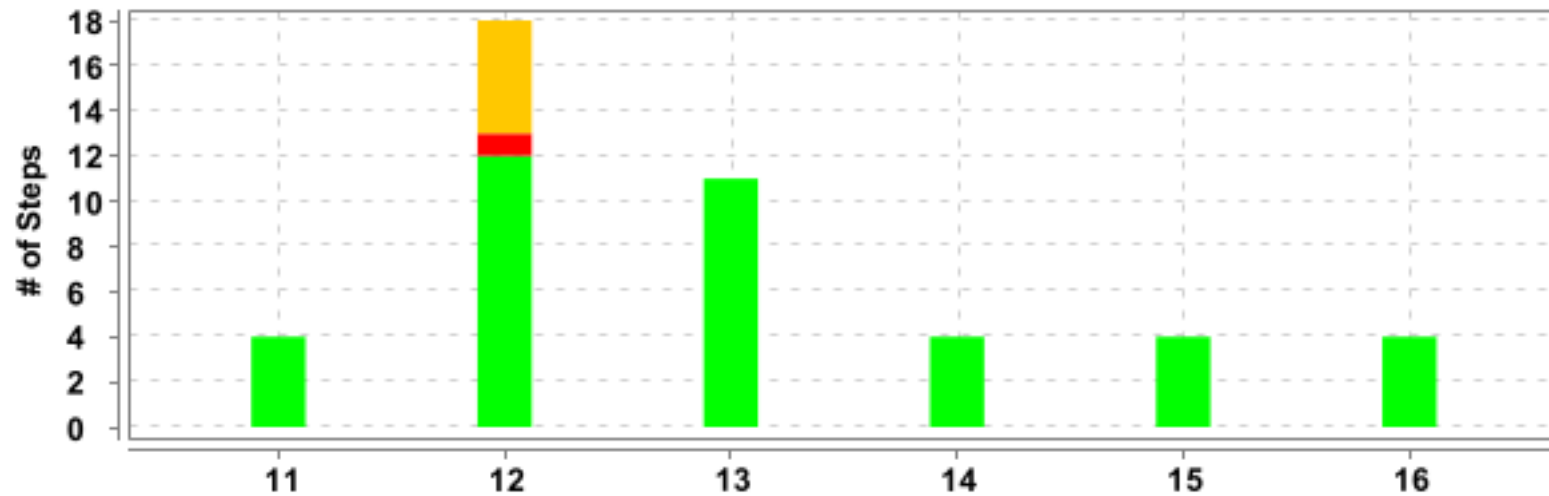
TAG	Scenario				Feature			
Name	T	P	F	S	T	P	F	S
@regression	16	15	1	0	4	3	1	0
@sanity	6	6	0	0	4	3	1	0
@smoke	11	11	0	0	4	3	1	0



#	Feature Name	T	P	F	S	Duration
1	<u>verifyProductArrangeInAlphaBaticalOrder</u>	7	7	0	0	3 m 15.011 s
2	<u>Laptops & Notebooks Feature</u>	2	2	0	0	1 m 14.714 s
3	<u>My Account Test</u>	4	3	1	0	3 m 20.016 s
4	<u>Top Menu Feature</u>	3	3	0	0	1 m 9.785 s


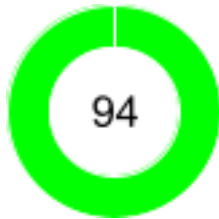


#	Feature Name	Scenario Name	T	P	F	S	Duration
1	<u>verifyProductArrangeInAlphaBaticalOrder</u>	<u>verify Product Arrange In AlphaBatical Order</u>	4	4	0	0	24.497 s
2		<u>Verify Product Added To Shopping Cart Successfully</u>	15	15	0	0	26.458 s
3		<u>Verify Product Added To Shopping Cart Successfully</u>	15	15	0	0	25.940 s
4		<u>Verify Product Added To Shopping Cart Successfully</u>	15	15	0	0	23.137 s
5		<u>Verify Product Added To Shopping Cart Successfully</u>	15	15	0	0	39.106 s
6		<u>Verify Product Added To Shopping Cart Successfully</u>	15	15	0	0	33.567 s
7		<u>Verify Product Added To Shopping Cart Successfully</u>	15	15	0	0	22.088 s
8	<u>Laptops & Notebooks Feature</u>	<u>User should see the products as price high to low</u>	5	5	0	0	24.662 s
9		<u>User should see the products as price high to low</u>	34	34	0	0	50.033 s
10	<u>My Account Test</u>	<u>Verify User Should Navigate To Register Page Successfully</u>	4	4	0	0	38.533 s

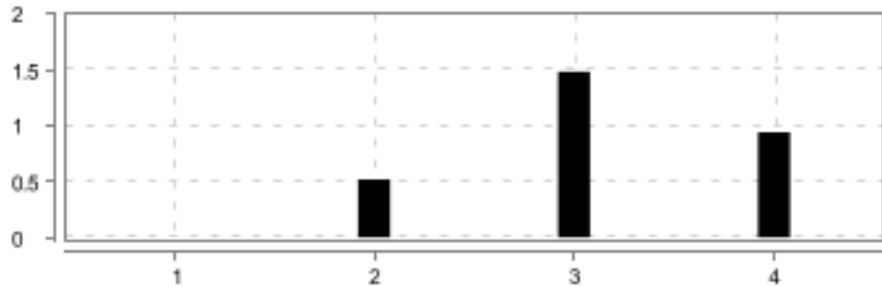



#	Feature Name	Scenario Name	T	P	F	S	Duration
11	<u>My Account Test</u>	<u>Verify User Should Navigate To LoginPage Successfully</u>	4	4	0	0	34.971 s
12		<u>Verify That User Register Account Successfully</u>	18	12	1	5	1 m 46.242 s
13		<u>Verify That User Should Login And Logout</u>	11	11	0	0	20.194 s
14	<u>Top Menu Feature</u>	<u>User should navigate to desktops page successfully</u>	4	4	0	0	17.716 s
15		<u>User should navigate to desktops page successfully</u>	4	4	0	0	32.600 s
16		<u>User should navigate to desktops page successfully</u>	4	4	0	0	19.451 s

verifyProductArrangeInAlphaBaticalOrder

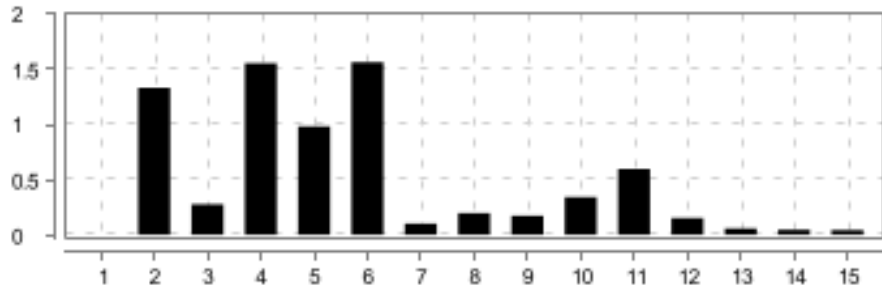
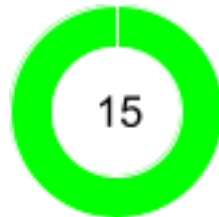
PASSED	<i>DURATION - 3 m 15.011 s</i>	Scenarios Total - 7 Pass - 7 Fail - 0 Skip - 0		Steps Total - 94 Pass - 94 Fail - 0 Skip - 0	
/ 8:41:02.130 pm // 8:44:17.141 pm /					

verify Product Arrange In AlphaBatical Order

<div>PASSED</div>	<div>DURATION - 24.497 s</div>		Steps	
/ 8:41:02.145 pm // 8:41:26.642 pm /			Total - 4	
verifyProductArrangeInAlphaBaticalOrder			Pass - 4	
@regression @sanity			Fail - 0	
			Skip - 0	

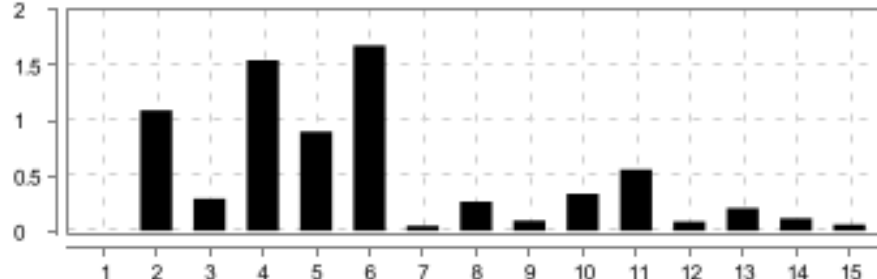
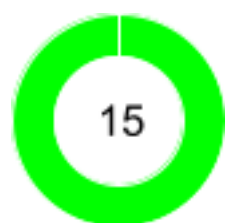
#	Step / Hook Details	Status	Duration
1	Given I am on homepage	PASSED	0.000 s
2	When I mouse hover and click on topmenu options "Desktops"	PASSED	0.518 s
3	And I mouse hover and click on topmenu sub options "Show All Desktops"	PASSED	1.485 s
4	Then I select sort by name Z to A "Name (Z - A)"	PASSED	0.941 s

Verify Product Added To Shopping Cart Successfully

<div>PASSED</div>	<div>DURATION - 26.458 s</div>	<div><table border="1"><caption>Step Durations (Estimated)</caption><thead><tr><th>Step</th><th>Duration (s)</th></tr></thead><tbody><tr><td>1</td><td>0.05</td></tr><tr><td>2</td><td>1.35</td></tr><tr><td>3</td><td>0.30</td></tr><tr><td>4</td><td>1.55</td></tr><tr><td>5</td><td>1.00</td></tr><tr><td>6</td><td>1.55</td></tr><tr><td>7</td><td>0.10</td></tr><tr><td>8</td><td>0.20</td></tr><tr><td>9</td><td>0.18</td></tr><tr><td>10</td><td>0.35</td></tr><tr><td>11</td><td>0.60</td></tr><tr><td>12</td><td>0.15</td></tr><tr><td>13</td><td>0.08</td></tr><tr><td>14</td><td>0.05</td></tr><tr><td>15</td><td>0.05</td></tr></tbody></table></div>	Step	Duration (s)	1	0.05	2	1.35	3	0.30	4	1.55	5	1.00	6	1.55	7	0.10	8	0.20	9	0.18	10	0.35	11	0.60	12	0.15	13	0.08	14	0.05	15	0.05	<div>Steps</div> <div>Total - 15</div> <div>Pass - 15</div> <div>Fail - 0</div> <div>Skip - 0</div>	<div><div>15</div></div>
Step	Duration (s)																																			
1	0.05																																			
2	1.35																																			
3	0.30																																			
4	1.55																																			
5	1.00																																			
6	1.55																																			
7	0.10																																			
8	0.20																																			
9	0.18																																			
10	0.35																																			
11	0.60																																			
12	0.15																																			
13	0.08																																			
14	0.05																																			
15	0.05																																			
<div>/ 8:41:26.723 pm // 8:41:53.181 pm /</div>																																				
<div>verifyProductArrangeInAlphaBaticalOrder</div>																																				
<div>@smoke @regression</div>																																				

#	Step / Hook Details	Status	Duration
1	Given I am on homepage	PASSED	0.000 s
2	When I click on currency and select GBP	PASSED	1.333 s
3	And I mouse hover and click on topmenu options "Desktops"	PASSED	0.277 s
4	And I mouse hover and click on topmenu sub options "Show All Desktops"	PASSED	1.555 s
5	And I select sort by name A to Z "Name (A - Z)"	PASSED	0.981 s
6	And I select product "HTC Touch HD"	PASSED	1.565 s
7	And I should see the product text "HTC Touch HD"	PASSED	0.102 s
8	And I enter Qty to one "1"	PASSED	0.196 s
9	And I click on Add to Cart button	PASSED	0.172 s
10	And I should see the success message Success: You have added "HTC Touch HD" to your shopping cart!	PASSED	0.342 s
11	And I click on shopping cart link into success message	PASSED	0.596 s
12	And I should see the shopping text	PASSED	0.152 s
13	And I should see the product name "HTC Touch HD"	PASSED	0.056 s
14	And I should see the model "Product 1"	PASSED	0.045 s
15	Then I should see the total "£74.73"	PASSED	0.043 s

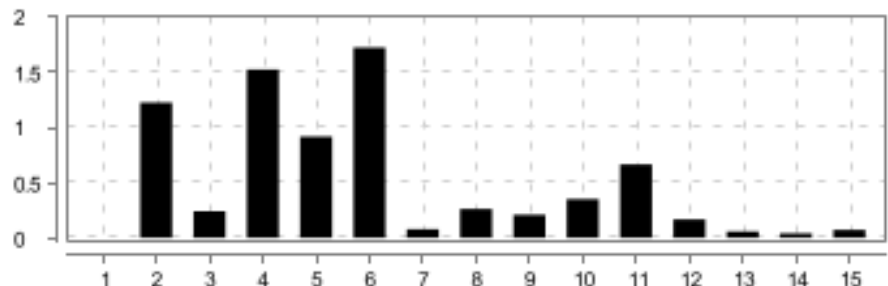
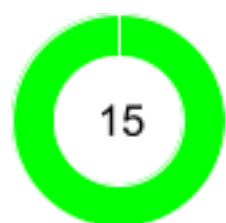
Verify Product Added To Shopping Cart Successfully

PASSED		DURATION - 25.940 s	
/ 8:41:53.208 pm // 8:42:19.148 pm /			
verifyProductArrangeInAlphaBaticalOrder			
@smoke @regression			
		<div>Steps</div> <div>Total - 15</div> <div>Pass - 15</div> <div>Fail - 0</div> <div>Skip - 0</div>	
			

#	Step / Hook Details	Status	Duration
1	Given I am on homepage	PASSED	0.000 s
2	When I click on currency and select GBP	PASSED	1.092 s
3	And I mouse hover and click on topmenu options "Desktops"	PASSED	0.291 s
4	And I mouse hover and click on topmenu sub options "Show All Desktops"	PASSED	1.545 s
5	And I select sort by name A to Z "Name (A - Z)"	PASSED	0.899 s
6	And I select product "iPhone"	PASSED	1.678 s
7	And I should see the product text "iPhone"	PASSED	0.046 s

#	Step / Hook Details	Status	Duration
8	And I enter Qty to one "1"	PASSED	0.265 s
9	And I click on Add to Cart button	PASSED	0.091 s
10	And I should see the success message Success: You have added "iPhone" to your shopping cart!	PASSED	0.337 s
11	And I click on shopping cart link into success message	PASSED	0.556 s
12	And I should see the shopping text	PASSED	0.082 s
13	And I should see the product name "iPhone"	PASSED	0.204 s
14	And I should see the model "product 11"	PASSED	0.113 s
15	Then I should see the total "£75.46"	PASSED	0.058 s

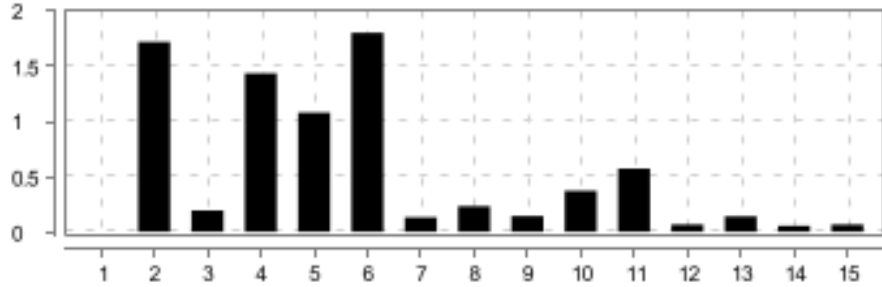
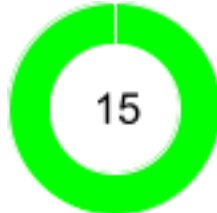
Verify Product Added To Shopping Cart Successfully

PASSED	DURATION - 23.137 s		Steps Total - 15 Pass - 15 Fail - 0 Skip - 0	
/ 8:42:19.187 pm // 8:42:42.324 pm /				
verifyProductArrangeInAlphaBaticalOrder				
@smoke @regression				

#	Step / Hook Details	Status	Duration
1	Given I am on homepage	PASSED	0.000 s
2	When I click on currency and select GBP	PASSED	1.226 s
3	And I mouse hover and click on topmenu options "Desktops"	PASSED	0.241 s
4	And I mouse hover and click on topmenu sub options "Show All Desktops"	PASSED	1.526 s
5	And I select sort by name A to Z "Name (A - Z)"	PASSED	0.917 s
6	And I select product "iPod Classic"	PASSED	1.725 s
7	And I should see the product text "iPod Classic"	PASSED	0.076 s
8	And I enter Qty to one "1"	PASSED	0.261 s
9	And I click on Add to Cart button	PASSED	0.207 s
10	And I should see the success message Success: You have added "iPod Classic" to your shopping cart!	PASSED	0.349 s
11	And I click on shopping cart link into success message	PASSED	0.665 s
12	And I should see the shopping text	PASSED	0.165 s
13	And I should see the product name "iPod Classic"	PASSED	0.058 s
14	And I should see the model "product 20"	PASSED	0.038 s

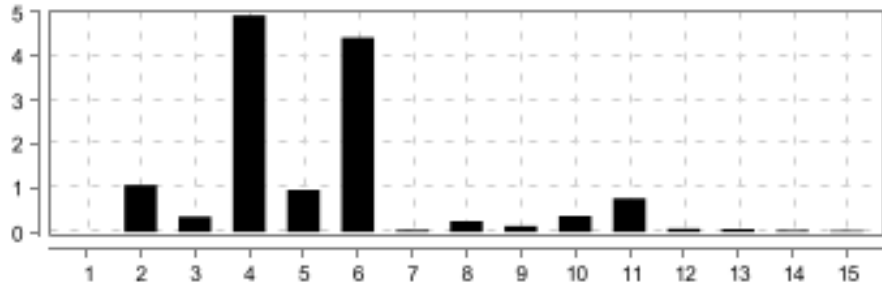
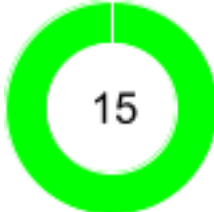
#	Step / Hook Details	Status	Duration
15	Then I should see the total "£74.73"	PASSED	0.071 s

Verify Product Added To Shopping Cart Successfully

PASSED	DURATION - 39.106 s		Steps Total - 15 Pass - 15 Fail - 0 Skip - 0	
/ 8:42:42.338 pm // 8:43:21.444 pm /				
verifyProductArrangeInAlphaBaticalOrder				
@smoke @regression				

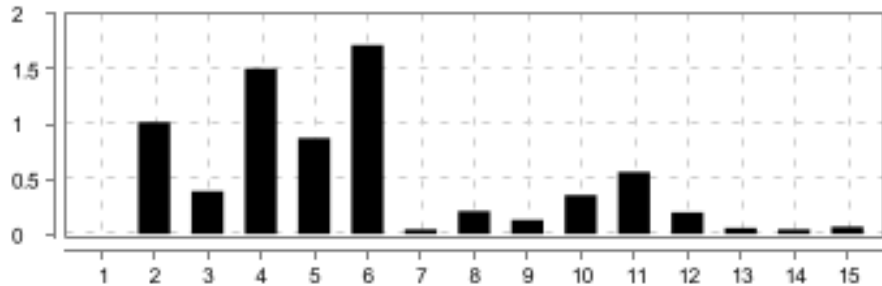
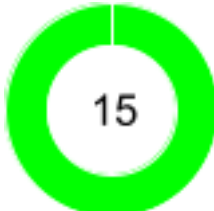
#	Step / Hook Details	Status	Duration
1	Given I am on homepage	PASSED	0.000 s
2	When I click on currency and select GBP	PASSED	1.720 s
3	And I mouse hover and click on topmenu options "Desktops"	PASSED	0.192 s
4	And I mouse hover and click on topmenu sub options "Show All Desktops"	PASSED	1.437 s
5	And I select sort by name A to Z "Name (A - Z)"	PASSED	1.079 s
6	And I select product "MacBook"	PASSED	1.804 s
7	And I should see the product text "MacBook"	PASSED	0.130 s
8	And I enter Qty to one "1"	PASSED	0.231 s
9	And I click on Add to Cart button	PASSED	0.142 s
10	And I should see the success message Success: You have added "MacBook" to your shopping cart!	PASSED	0.370 s
11	And I click on shopping cart link into success message	PASSED	0.572 s
12	And I should see the shopping text	PASSED	0.065 s
13	And I should see the product name "MacBook"	PASSED	0.141 s
14	And I should see the model "Product 16"	PASSED	0.055 s
15	Then I should see the total "£368.73"	PASSED	0.067 s

Verify Product Added To Shopping Cart Successfully

<div>PASSED</div>	<div>DURATION - 33.567 s</div>	<div></div>	<div>Steps</div> <div>Total - 15</div> <div>Pass - 15</div> <div>Fail - 0</div> <div>Skip - 0</div>	<div></div>
<div>/ 8:43:21.471 pm // 8:43:55.038 pm /</div>				
<div>verifyProductArrangeInAlphaBaticalOrder</div>				
<div>@smoke @regression</div>				


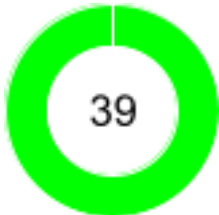
#	Step / Hook Details	Status	Duration
1	Given I am on homepage	PASSED	0.000 s
2	When I click on currency and select GBP	PASSED	1.068 s
3	And I mouse hover and click on topmenu options "Desktops"	PASSED	0.346 s
4	And I mouse hover and click on topmenu sub options "Show All Desktops"	PASSED	4.922 s
5	And I select sort by name A to Z "Name (A - Z)"	PASSED	0.956 s
6	And I select product "MacBook Air"	PASSED	4.417 s
7	And I should see the product text "MacBook Air"	PASSED	0.049 s
8	And I enter Qty to one "1"	PASSED	0.249 s
9	And I click on Add to Cart button	PASSED	0.134 s
10	And I should see the success message Success: You have added "MacBook Air" to your shopping cart!	PASSED	0.366 s
11	And I click on shopping cart link into success message	PASSED	0.763 s
12	And I should see the shopping text	PASSED	0.075 s
13	And I should see the product name "MacBook Air"	PASSED	0.069 s
14	And I should see the model "Product 17"	PASSED	0.036 s
15	Then I should see the total "£736.23"	PASSED	0.033 s

Verify Product Added To Shopping Cart Successfully


PASSED	DURATION - 22.088 s		Steps Total - 15 Pass - 15 Fail - 0 Skip - 0				
/ 8:43:55.053 pm // 8:44:17.141 pm /							
verifyProductArrangeInAlphaBaticalOrder							
@smoke @regression							

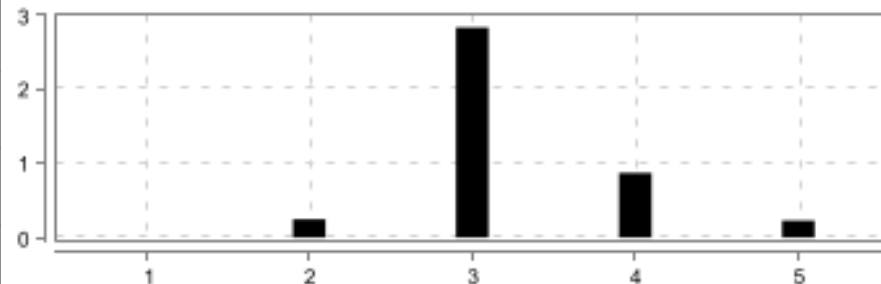
#	Step / Hook Details	Status	Duration
1	Given I am on homepage	PASSED	0.000 s
2	When I click on currency and select GBP	PASSED	1.017 s
3	And I mouse hover and click on topmenu options "Desktops"	PASSED	0.390 s
4	And I mouse hover and click on topmenu sub options "Show All Desktops"	PASSED	1.503 s
5	And I select sort by name A to Z "Name (A - Z)"	PASSED	0.873 s
6	And I select product "Sony VAIO"	PASSED	1.717 s
7	And I should see the product text "Sony VAIO"	PASSED	0.041 s
8	And I enter Qty to one "1"	PASSED	0.207 s
9	And I click on Add to Cart button	PASSED	0.129 s
10	And I should see the success message Success: You have added "Sony VAIO" to your shopping cart!	PASSED	0.353 s
11	And I click on shopping cart link into success message	PASSED	0.564 s
12	And I should see the shopping text	PASSED	0.196 s
13	And I should see the product name "Sony VAIO"	PASSED	0.053 s
14	And I should see the model "Product 19"	PASSED	0.041 s
15	Then I should see the total "£736.23"	PASSED	0.065 s

Laptops & Notebooks Feature

PASSED	DURATION - 1 m 14.714 s	Scenarios		Steps	
/ 8:44:17.166 pm // 8:45:31.880 pm /		Total - 2		Total - 39	
		Pass - 2	2	Pass - 39	39
		Fail - 0		Fail - 0	
		Skip - 0		Skip - 0	

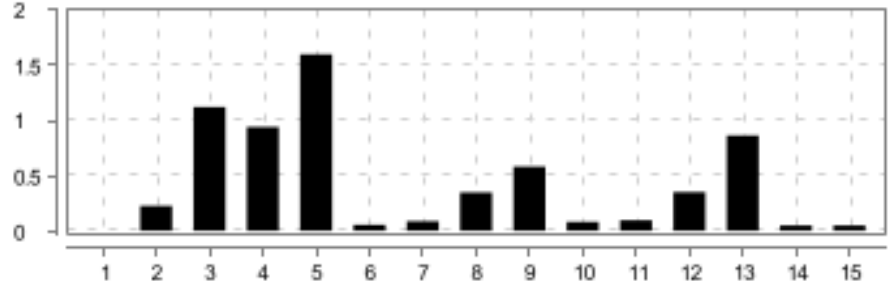
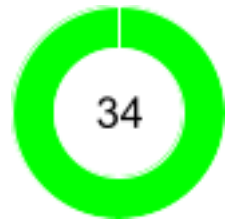
User should see the products as price high to low

PASSED	DURATION - 24.662 s		Steps	
/ 8:44:17.166 pm // 8:44:41.828 pm /			Total - 5	
Laptops & Notebooks Feature			Pass - 5	5
@regression @sanity			Fail - 0	
			Skip - 0	



#	Step / Hook Details	Status	Duration
1	Given I am on homepage	PASSED	0.000 s
2	When I mouse hover and click on topmenu options "Laptops & Notebooks"	PASSED	0.248 s
3	And I mouse hover and click on topmenu sub options "Show All Laptops & Notebooks"	PASSED	2.831 s
4	And I select filter option as "Price (High > Low)"	PASSED	0.873 s
5	Then I should get the product arranged in price high to low order	PASSED	0.231 s


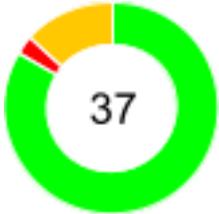
User should see the products as price high to low

PASSED	DURATION - 50.033 s		Steps Total - 34 Pass - 34 Fail - 0 Skip - 0	
/ 8:44:41.847 pm // 8:45:31.880 pm /				
Laptops & Notebooks Feature				
@smoke @regression				

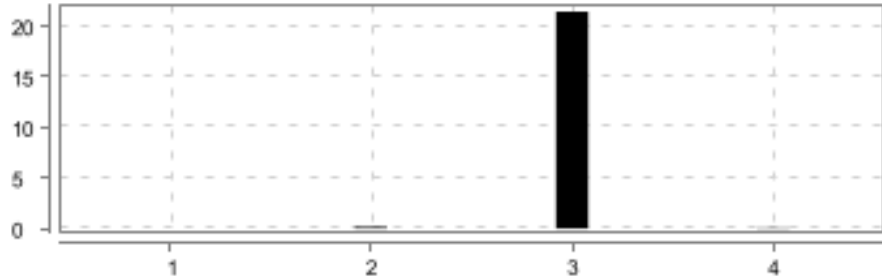

#	Step / Hook Details	Status	Duration
1	Given I am on homepage	PASSED	0.000 s
2	When I mouse hover and click on topmenu options "Laptops & Notebooks"	PASSED	0.226 s
3	And I mouse hover and click on topmenu sub options "Show All Laptops & Notebooks"	PASSED	1.122 s
4	And I select filter option as "Price (High > Low)"	PASSED	0.940 s
5	And I click on MacBook product	PASSED	1.598 s
6	And I should navigate to MacBook page and see the page heading "MacBook"	PASSED	0.054 s
7	And I click on Add to Cart	PASSED	0.087 s
8	And I should see the success add to cart message	PASSED	0.348 s
9	And I click on shopping cart link in success message	PASSED	0.581 s
10	And I should navigate to shopping cart page and see the welcome message	PASSED	0.079 s
11	And I should see the product name "MacBook" in the shopping cart	PASSED	0.094 s
12	And I change the quantity to two "2"	PASSED	0.350 s
13	And I click on update tab	PASSED	0.865 s
14	And I should see the shopping cart updated message	PASSED	0.049 s
15	And I should see the total price "\$1,204.00"	PASSED	0.047 s
16	And I click on checkout button	PASSED	20.646 s
17	And I should redirected to the checkout page and see the checkout "Checkout" text	PASSED	0.166 s

#	Step / Hook Details	Status	Duration
18	And I should see the new customer "New Customer" text	PASSED	0.114 s
19	And I click on guest checkout	PASSED	0.191 s
20	And I click on continue	PASSED	0.166 s
21	And I enter first name "Meet" in billing details	PASSED	1.025 s
22	And I enter last name "Patel" in billing details	PASSED	0.226 s
23	And I enter email address in billing details	PASSED	0.611 s
24	And I enter phone number "076543212364" in the billing details	PASSED	0.256 s
25	And I enter billing address "11 Harrow Road" in the billing details	PASSED	0.359 s
26	And I enter city "Harrow" in the billing details	PASSED	0.258 s
27	And I enter postcode "HA91SF" in the billing details	PASSED	0.172 s
28	And I enter country "United Kingdom" in the billing details	PASSED	0.318 s
29	And I enter state "Aberdeen" in the billing details	PASSED	0.186 s
30	And I click on continue in the billing details	PASSED	0.117 s
31	And I enter comment "Nothing specific" in the comment area	PASSED	1.178 s
32	And I click on terms and conditions checkbox	PASSED	0.123 s
33	And I click on continue in comment section	PASSED	0.160 s
34	Then I should check for the payment warning method	PASSED	0.431 s

My Account Test

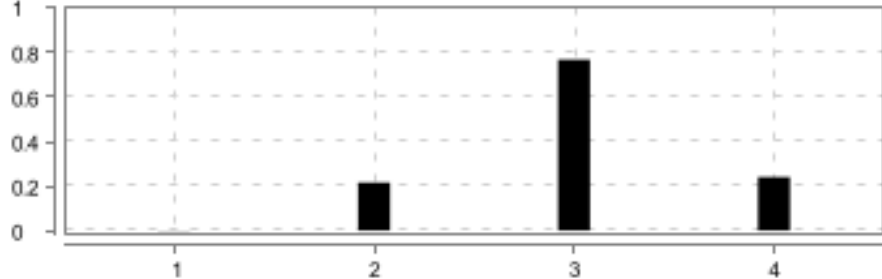

FAILED	<i>DURATION - 3 m 20.016 s</i>	Scenarios		Steps	
/ 8:45:31.892 pm // 8:48:51.908 pm /		Total - 4		Total - 37	
		Pass - 3		Pass - 31	
		Fail - 1		Fail - 1	
		Skip - 0		Skip - 5	

Verify User Should Navigate To Register Page Successfully

<div>PASSED</div>	<div>DURATION - 38.533 s</div>		<div>Steps</div> <div>Total - 4</div> <div>Pass - 4</div> <div>Fail - 0</div> <div>Skip - 0</div>	
/ 8:45:31.892 pm // 8:46:10.425 pm /				
My Account Test				
@regression @sanity				

#	Step / Hook Details	Status	Duration
1	Given I am on homepage	PASSED	0.001 s
2	When I click on My Account tab	PASSED	0.148 s
3	And I call the method selectMyAccountOptions method and pass the parameter "Register"	PASSED	21.437 s
4	Then I should see text as register account "Register Account"	PASSED	0.050 s

Verify User Should Navigate To LoginPage Successfully

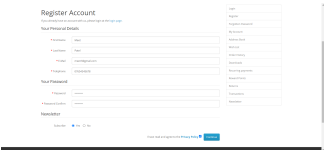
<div>PASSED</div> <div>DURATION - 34.971 s</div>	<div></div>	<div>Steps</div> <div>Total - 4</div> <div>Pass - 4</div> <div>Fail - 0</div> <div>Skip - 0</div>	<div></div>
<div>/ 8:46:10.432 pm // 8:46:45.403 pm /</div>			
<div>My Account Test</div>			
<div>@smoke @regression</div>			

#	Step / Hook Details	Status	Duration
1	Given I am on homepage	PASSED	0.001 s
2	When I click on My Account tab	PASSED	0.216 s
3	And I call the method selectMyAccountOptions method and pass the parameter "Login"	PASSED	0.768 s
4	Then I should see text as returning customer "Returning Customer"	PASSED	0.241 s

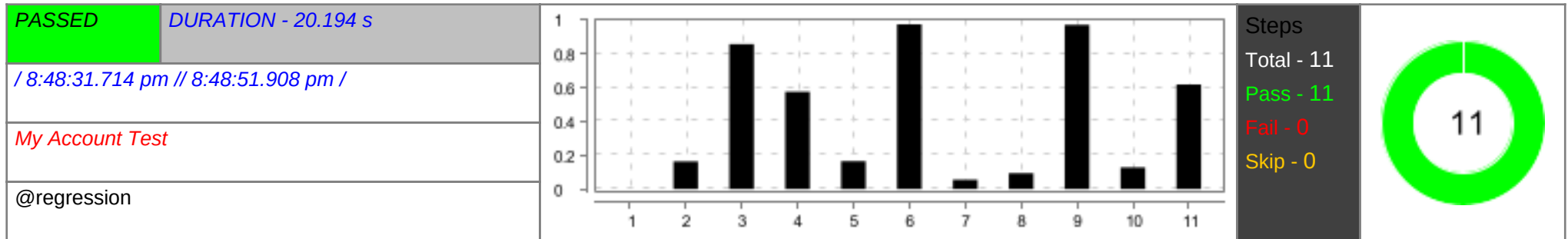
Verify That User Register Account Successfully

FAILED	DURATION - 1 m 46.242 s		Steps Total - 18 Pass - 12 Fail - 1 Skip - 5	
/ 8:46:45.438 pm // 8:48:31.680 pm /				
My Account Test				
@regression				

#	Step / Hook Details	Status	Duration
1	Given I am on homepage	PASSED	0.001 s
2	When I click on My Account tab	PASSED	0.158 s
3	And I call the method selectMyAccountOptions method and pass the parameter "Register"	PASSED	27.570 s
4	And I enter First Name "Meet" in register page	PASSED	0.226 s
5	And I enter Last Name "Patel" in register page	PASSED	0.233 s
6	And I enter Email "meet1@gmail.com" in register page	PASSED	0.410 s
7	And I enter Telephone "07654345678" in register page	PASSED	0.219 s
8	And I enter Password "Hellonum1" in register page	PASSED	0.152 s
9	And I enter Confirm Password "Hellonum1" in register page	PASSED	0.206 s
10	And I select Subscribe Yes radio button in register page	PASSED	0.248 s
11	And I click on Privacy Policy check box in register page	PASSED	0.163 s
12	And I click on Continue button for registration in register page	PASSED	1.232 s
13	And I should see the message "Your Account Has Been Created!"	FAILED	40.158 s
	org.openqa.selenium.NoSuchElementException: no such element: Unable to locate element: {"method":"xpath","selector":"//h1[normalize-space()='Your Account Has Been Created!']"} (Session info: chrome=120.0.6099.110) For documentation on this error, please visit: https://www.selenium.dev/documentation/webdriver/troubleshooting/errors#no-such-element-exception Build info: version: '4.15.0', revision: '1d14b5521b' System info: os.name: 'Windows 10', os.arch: 'amd64', os.version: '10.0', java.version: '17.0.8' Driver info: org.openqa.selenium.chrome.ChromeDriver Command: [cfd12c11835edde20320b7d41c526610, findElement {using=xpath, value=//h1[normalize-space()='Your Account Has Been Created!']}] Capabilities {acceptInsecureCerts: false, browserName: chrome, browserVersion: 120.0.6099.110, chrome: {chromedriverVersion: 120.0.6099.109 (3419140ab66..., userDataDir: C:\Users\Shraddha\AppData\Local\..., fedcm:accounts: true, goog:chromeOptions: {debuggerAddress: localhost:56720}, networkConnectionEnabled: false, pageLoadStrategy: normal, platformName: windows, proxy: Proxy(), se:cdp: ws://localhost:56720/devtoo..., se:cdpVersion: 120.0.6099.110, setWindowRect: true, strictFileInteractability: false, timeouts: {implicit: 0, pageLoad: 300000, script: 30000}, unhandledPromptBehavior: dismiss and notify, webauthn:extension:credBlob: true, webauthn:extension:largeBlob: true, webauthn:extension:minPinLength: true, webauthn:extension:prf: true, webauthn:virtualAuthenticators: true} Session ID: cfd12c11835edde20320b7d41c526610 at java.base/jdk.internal.reflect.NativeConstructorAccessorImpl.newInstance0(Native Method) at java.base/jdk.internal.reflect.NativeConstructorAccessorImpl.newInstance(NativeConstructorAccessorImpl.java:77) at java.base/jdk.internal.reflect.DelegatingConstructorAccessorImpl.newInstance(DelegatingConstructorAccessorImpl.java:45)		

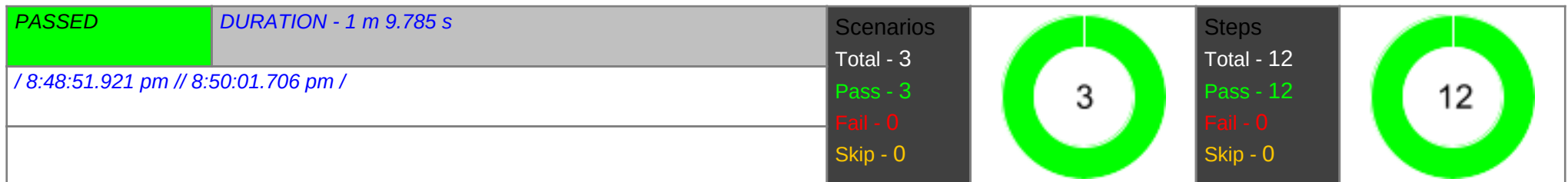
#	Step / Hook Details	Status	Duration
	<pre> at java.base/java.lang.reflect.Constructor.newInstanceWithCaller(Constructor.java:499) at java.base/java.lang.reflect.Constructor.newInstance(Constructor.java:480) at org.openqa.selenium.remote.codec.w3c.W3CHttpResponseCodec.createException(W3CHttpResponseCodec.java:200) at org.openqa.selenium.remote.codec.w3c.W3CHttpResponseCodec.decode(W3CHttpResponseCodec.java:133) at org.openqa.selenium.remote.codec.w3c.W3CHttpResponseCodec.decode(W3CHttpResponseCodec.java:52) at org.openqa.selenium.remote.HttpCommandExecutor.execute(HttpCommandExecutor.java:191) at org.openqa.selenium.remote.service.DriverCommandExecutor.invokeExecute(DriverCommandExecutor.java:200) at org.openqa.selenium.remote.service.DriverCommandExecutor.execute(DriverCommandExecutor.java:175) at org.openqa.selenium.remote.RemoteWebDriver.execute(RemoteWebDriver.java:607) at org.openqa.selenium.remote.ElementLocation\$ElementFinder\$2.findElement(ElementLocation.java:165) at org.openqa.selenium.remote.ElementLocation.findElement(ElementLocation.java:59) at org.openqa.selenium.remote.RemoteWebDriver.findElement(RemoteWebDriver.java:364) at org.openqa.selenium.remote.RemoteWebDriver.findElement(RemoteWebDriver.java:358) at org.openqa.selenium.support.pagefactory.DefaultElementLocator.findElement(DefaultElementLocator.java:68) at org.openqa.selenium.support.pagefactory.internal.LocatingElementHandler.invoke(LocatingElementHandler.java:38) at jdk.proxy2/jdk.proxy2.\$Proxy30.getText(Unknown Source) at com.tutorialsninja.demo.utility.Utility.getTextFromElement(Utility.java:60) at com.tutorialsninja.demo.pages.AccountCreationPage.getAccountCreationMessage(AccountCreationPage.java:25) at com.tutorialsninja.demo.steps.MyAccountsSteps.iShouldSeeTheMessage(MyAccountsSteps.java:77) at ?.I should see the message "Your Account Has Been Created!"(file:///C:/Users/Shraddha/IdeaProjects/tutorialsninja-sw-6/src/test/resources/features/myaccountstest.feature:38) * Not displayable characters are replaced by '?'. </pre>		
14	And I click on Continue button	SKIPPED	0.000 s
15	And I click on My Account Link	SKIPPED	0.000 s
16	And I call the method selectMyAccountOptions method and pass the parameter "Logout"	SKIPPED	0.000 s
17	And I should see the text after logout "Account Logout"	SKIPPED	0.000 s
18	Then I click on Continue button	SKIPPED	0.000 s
	AFTER - com.tutorialsninja.demo.steps.Hooks.tearDown(io.cucumber.java.Scenario)	PASSED	3.379 s
	Verify That User Register Account Successfully		
			

Verify That User Should Login And Logout

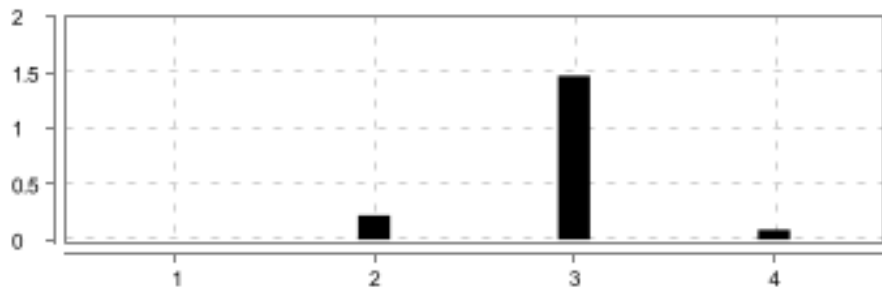



#	Step / Hook Details	Status	Duration
1	Given I am on homepage	PASSED	0.000 s
2	When I click on My Account tab	PASSED	0.163 s
3	And I call the method selectMyAccountOptions method and pass the parameter "Login"	PASSED	0.858 s
4	And I Enter Email address "meet1@gmail.com" in login page	PASSED	0.576 s
5	And I enter Password "Hellonum1"	PASSED	0.165 s
6	And I Click on Login button	PASSED	0.974 s
7	And I should see the my account text "My Account"	PASSED	0.055 s
8	And I click on My Account Link	PASSED	0.093 s
9	And I call the method selectMyAccountOptions method and pass the parameter "Logout"	PASSED	0.971 s
10	And I should see the text account logout "Account Logout" after logout	PASSED	0.127 s
11	Then I click on Continue button	PASSED	0.618 s

Top Menu Feature

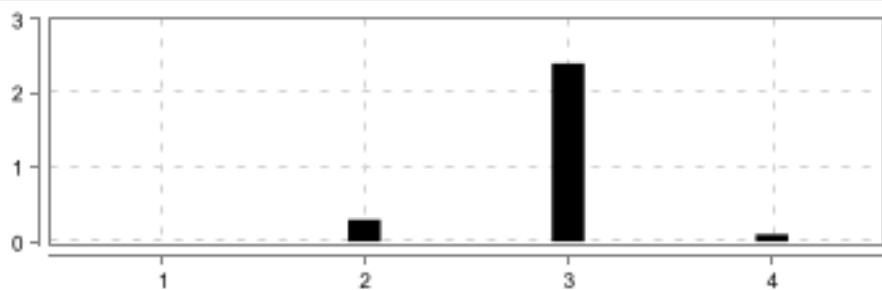



User should navigate to desktops page successfully

<div>PASSED</div> <div>DURATION - 17.716 s</div>		<div>Steps</div> <div>Total - 4</div> <div>Pass - 4</div> <div>Fail - 0</div> <div>Skip - 0</div>	
<div>/ 8:48:51.921 pm // 8:49:09.637 pm /</div>			
<div>Top Menu Feature</div>			
<div>@smoke @regression @sanity</div>			

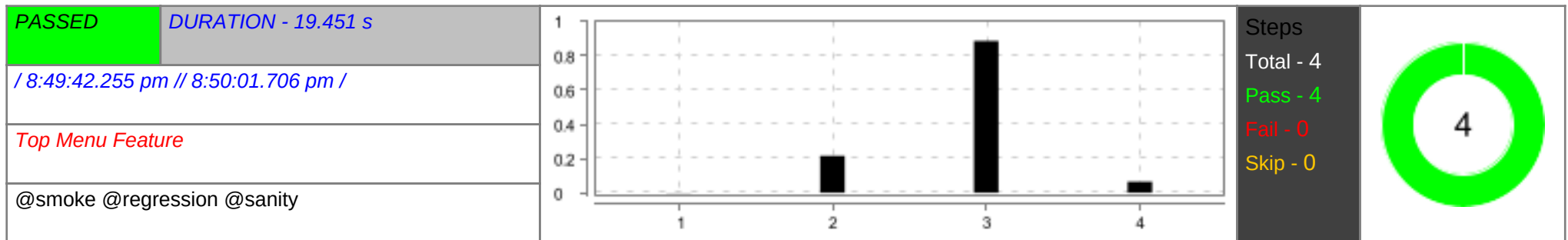
#	Step / Hook Details	Status	Duration
1	Given I am on homepage	PASSED	0.001 s
2	When I mouse hover and click on topmenu options "Desktops"	PASSED	0.217 s
3	And I mouse hover and click on topmenu sub options "Show All Desktops"	PASSED	1.473 s
4	Then I should navigate to corresponding page successfully and verify the page heading "Desktops"	PASSED	0.087 s

User should navigate to desktops page successfully

<div>PASSED</div> <div>DURATION - 32.600 s</div>		<div>Steps</div> <div>Total - 4</div> <div>Pass - 4</div> <div>Fail - 0</div> <div>Skip - 0</div>	
<div>/ 8:49:09.646 pm // 8:49:42.246 pm /</div>			
<div>Top Menu Feature</div>			
<div>@smoke @regression @sanity</div>			

#	Step / Hook Details	Status	Duration
1	Given I am on homepage	PASSED	0.000 s
2	When I mouse hover and click on topmenu options "Laptops & Notebooks"	PASSED	0.297 s
3	And I mouse hover and click on topmenu sub options "Show All Laptops & Notebooks"	PASSED	2.401 s
4	Then I should navigate to corresponding page successfully and verify the page heading "Laptops & Notebooks"	PASSED	0.097 s

User should navigate to desktops page successfully



#	Step / Hook Details	Status	Duration
1	Given I am on homepage	PASSED	0.001 s
2	When I mouse hover and click on topmenu options "Components"	PASSED	0.215 s
3	And I mouse hover and click on topmenu sub options "Show All Components"	PASSED	0.887 s
4	Then I should navigate to corresponding page successfully and verify the page heading "Components"	PASSED	0.064 s