

Cucumber Report

19 Dec 2023, 14:26:49

Start : Dec 19, 2:23:58.105 pm

End : Dec 19, 2:26:46.741 pm

Duration : 2 m 48.636 s

Features

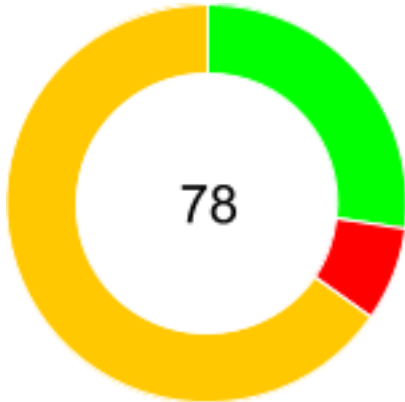
Scenarios

Steps

PASSED - 1
FAILED - 2
SKIPPED - 0

PASSED - 3
FAILED - 6
SKIPPED - 0

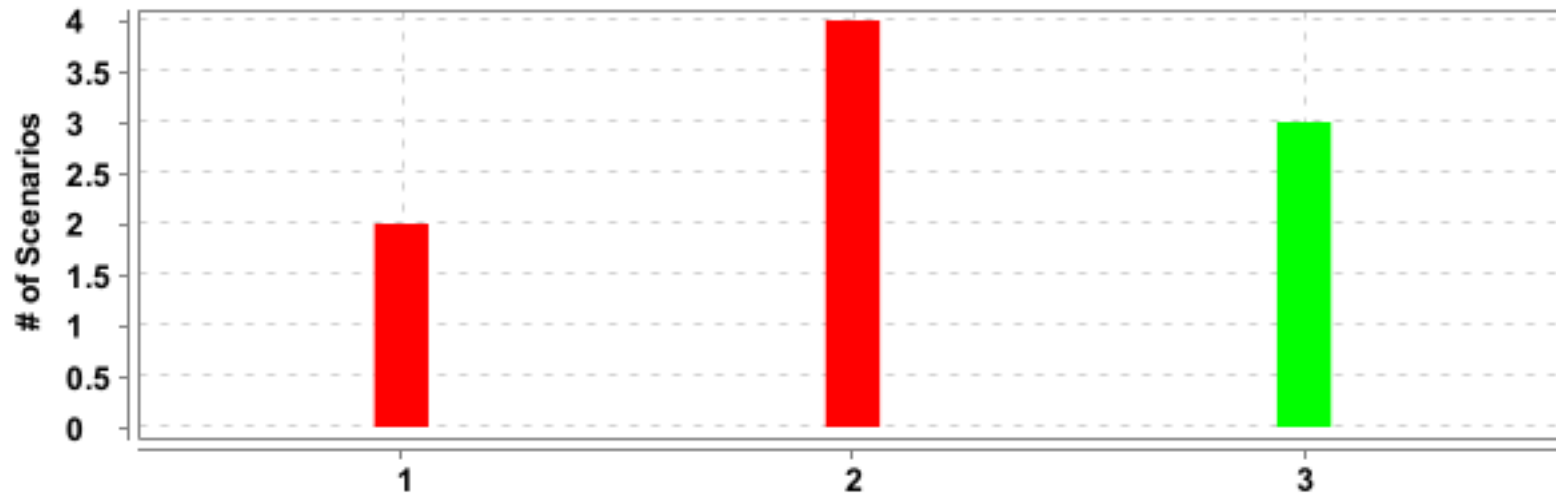
PASSED - 21
FAILED - 6
SKIPPED - 51



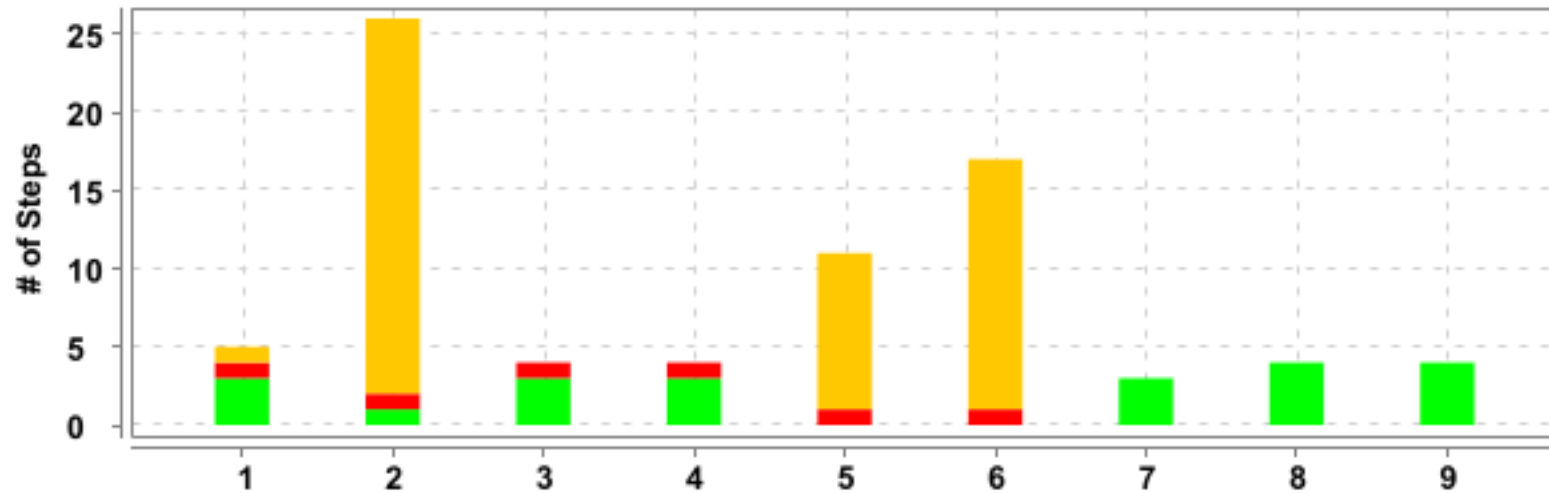
Feature		Scenario				Step			
Name	Duration	T	P	F	S	T	P	F	S
<u>Laptops and Notebook page test cases</u>	38.422 s	2	0	2	0	31	4	2	25
<u>Account Login Page</u>	1 m 51.771 s	4	0	4	0	36	6	4	26
<u>Top Menu functionality</u>	18.330 s	3	3	0	0	11	11	0	0

#	Feature Name	Scenario Name
1	<u>Laptops and Notebook page test cases</u>	<u>Verify Products Price Display High To Low Successfully</u>
2		<u>Verify That User Place Order Successfully</u>
3	<u>Account Login Page</u>	<u>Verify user should navigate to Login Page successfully</u>
4		<u>Verify user should navigate to Login Page successfully</u>
5		<u>Verify That User Should Login And Logout Successfully</u>
6		<u>User should register account successfully</u>

TAG	Scenario				Feature			
Name	T	P	F	S	T	P	F	S
@smoke	4	1	3	0	3	1	2	0
@regression	9	3	6	0	3	1	2	0
@author_shraddha	9	3	6	0	3	1	2	0
@sanity	3	1	2	0	3	1	2	0


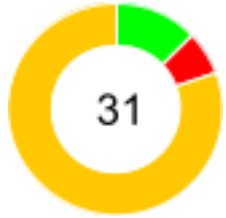


#	Feature Name	T	P	F	S	Duration
1	<u>Laptops and Notebook page test cases</u>	2	0	2	0	38.422 s
2	<u>Account Login Page</u>	4	0	4	0	1 m 51.771 s
3	<u>Top Menu functionality</u>	3	3	0	0	18.330 s

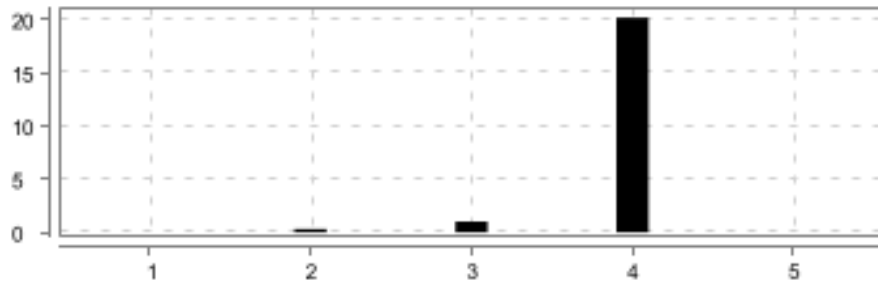
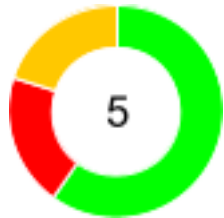


#	Feature Name	Scenario Name	T	P	F	S	Duration
1	<u>Laptops and Notebook page test cases</u>	<u>Verify Products Price Display High To Low Successfully</u>	5	3	1	1	30.693 s
2		<u>Verify That User Place Order Successfully</u>	26	1	1	24	7.695 s
3	<u>Account Login Page</u>	<u>Verify user should navigate to Login Page successfully</u>	4	3	1	0	47.363 s
4		<u>Verify user should navigate to Login Page successfully</u>	4	3	1	0	48.617 s
5		<u>Verify That User Should Login And Logout Successfully</u>	11	0	1	10	7.105 s
6		<u>User should register account successfully</u>	17	0	1	16	8.503 s
7	<u>Top Menu functionality</u>	<u>Verify User Should Navigate To DesktopsPage Successfully</u>	3	3	0	0	5.024 s
8		<u>Verify User Should Navigate To LaptopsAndNotebooksPage Successfully</u>	4	4	0	0	5.223 s
9		<u>Verify User Should Navigate To ComponentsPage Successfully</u>	4	4	0	0	8.047 s

Laptops and Notebook page test cases

FAILED	DURATION - 38.422 s	Scenarios Total - 2 Pass - 0 Fail - 2 Skip - 0		Steps Total - 31 Pass - 4 Fail - 2 Skip - 25	
/ 2:23:58.105 pm // 2:24:36.527 pm /					

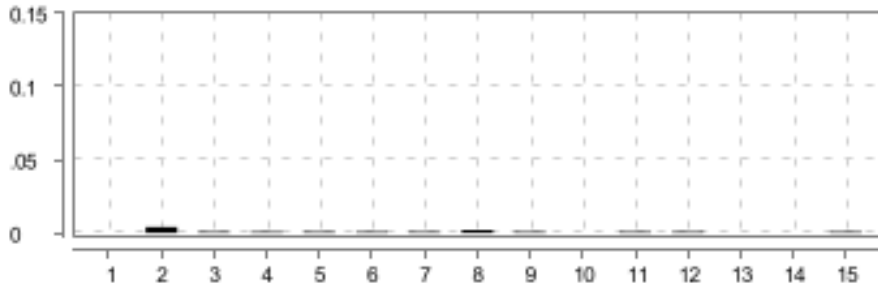

Verify Products Price Display High To Low Successfully

<div>FAILED</div> <div>DURATION - 30.693 s</div>			<div>Steps</div> <div>Total - 5</div> <div>Pass - 3</div> <div>Fail - 1</div> <div>Skip - 1</div>	
/ 2:23:58.117 pm // 2:24:28.810 pm /				
Laptops and Notebook page test cases				
@smoke @regression @author_shraddha @sanity				

#	Step / Hook Details	Status	Duration
1	Given I am on homepage	PASSED	0.001 s
2	When Mouse hover on Laptops & Notebooks Tab.and click	PASSED	0.300 s
3	Then Click on "Show All Laptops & Notebooks"	PASSED	1.024 s
4	And Select Sort By "Price (High > Low)" org.openqa.selenium.NoSuchElementException: Cannot locate option with text: PriceHighToLow For documentation on this error, please visit: https://www.selenium.dev/documentation/webdriver/troubleshooting/errors#no-such-element-exception Build info: version: '4.15.0', revision: '1d14b5521b' System info: os.name: 'Windows 11', os.arch: 'amd64', os.version: '10.0', java.version: '17.0.8' Driver info: driver.version: unknown at org.openqa.selenium.support.ui.Select.selectByVisibleText(Select.java:153) at com.tutorialsninja.demo.utility.Utility.selectByVisibleTextFromDropDown(Utility.java:147) at com.tutorialsninja.demo.pages.LaptopsAndNotebooksPage.selectPriceHighToLow(LaptopsAndNotebooksPage.java:146) at com.tutorialsninja.demo.steps.LaptopsAndNotebooksSteps.selectSortBy(LaptopsAndNotebooksSteps.java:21) at ?.Select Sort By "Price (High > Low)"(file:///C:/Users/shrad/IdeaProjects/tutorialsninja-sw6/src/test/resources/features/laptopsandnotebooks.feature:9) * Not displayable characters are replaced by '?'. 	FAILED	20.199 s
5	And Verify the Product price will arrange in High to Low order.	SKIPPED	0.000 s
	AFTER - com.tutorialsninja.demo.steps.Hooks.tearDown(io.cucumber.java.Scenario)	PASSED	0.505 s

#	Step / Hook Details	Status	Duration
	<p>Verify Products Price Display High To Low Successfully</p> 		


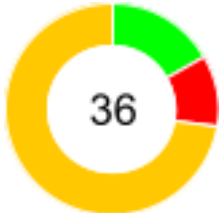
Verify That User Place Order Successfully

<p>FAILED DURATION - 7.695 s</p> <p>/ 2:24:28.832 pm // 2:24:36.527 pm /</p> <p>Laptops and Notebook page test cases</p> <p>@regression @author_shraddha</p>		<p>Steps</p> <p>Total - 26</p> <p>Pass - 1</p> <p>Fail - 1</p> <p>Skip - 24</p>	
---	--	---	---


#	Step / Hook Details	Status	Duration
1	Given I am on homepage	PASSED	0.000 s
2	When Mouse hover on Laptops & Notebooks Tab and click	FAILED	0.004 s
	Step undefined		
3	Then Click on "Show All Laptops & Notebooks"	SKIPPED	0.001 s
4	And Select Sort By "Price (High > Low)"	SKIPPED	0.001 s
5	And Select Product "MacBook"	SKIPPED	0.001 s
6	And Verify the text "MacBook"	SKIPPED	0.001 s
7	And Click on 'Add To Cart' button	SKIPPED	0.001 s
8	And Verify the message "Success: You have added MacBook to your shopping cart!"	SKIPPED	0.002 s
9	And Click on link "shopping cart" display into success message	SKIPPED	0.001 s
10	And Verify the text "Shopping Cart"	SKIPPED	0.000 s
11	And Verify the Product name "MacBook"	SKIPPED	0.001 s
12	And Change Quantity "2"	SKIPPED	0.001 s
13	And Click on "Update" Tab	SKIPPED	0.000 s
14	And Verify the message "Success: You have modified your shopping cart!"	SKIPPED	0.000 s
15	And Verify the Total £737.45	SKIPPED	0.001 s

#	Step / Hook Details	Status	Duration
16	And Click on "Checkout" button	SKIPPED	0.000 s
17	And Verify the text "Checkout"	SKIPPED	0.002 s
18	And Verify the Text "New Customer"	SKIPPED	0.002 s
19	And Click on "Guest Checkout" radio button	SKIPPED	0.002 s
20	And Click on "Continue" tab	SKIPPED	0.000 s
21	And Fill the mandatory fields	SKIPPED	0.001 s
22	And Click on "Continue" Button	SKIPPED	0.001 s
23	And Add Comments About your order into text area	SKIPPED	0.001 s
24	And Check the Terms & Conditions check box	SKIPPED	0.000 s
25	And Click on "Continue" button	SKIPPED	0.000 s
26	And Verify the message "Warning: Payment method required!"	SKIPPED	0.001 s

Account Login Page

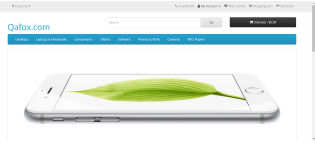
FAILED	DURATION - 1 m 51.771 s	Scenarios		Steps	
/ 2:24:36.596 pm // 2:26:28.367 pm /		Total - 4		Total - 36	
		Pass - 0	4	Pass - 6	36
		Fail - 4		Fail - 4	
		Skip - 0		Skip - 26	

Verify user should navigate to Login Page successfully

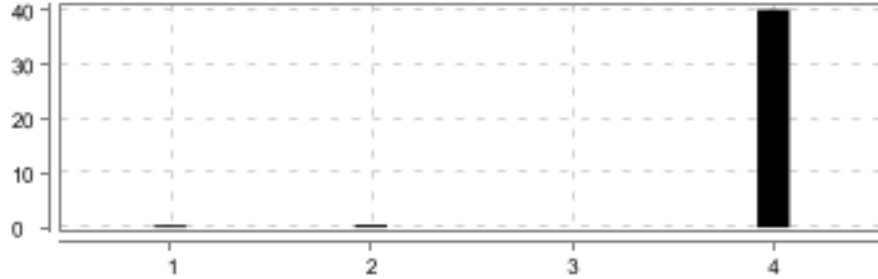

FAILED	DURATION - 47.363 s			Steps	
/ 2:24:36.597 pm // 2:25:23.960 pm /				Total - 4	
Account Login Page				Pass - 3	4
@smoke @regression @author_shraddha @sanity				Fail - 1	
				Skip - 0	

#	Step / Hook Details	Status	Duration
1	When I click on my Account link	PASSED	0.145 s
2	And I select "Register" from my Account options	PASSED	0.228 s

#	Step / Hook Details	Status	Duration
3	Then I am navigated to the Register page successfully	PASSED	0.001 s
4	<p>And I can verify the "Register Account" Text</p> <pre>org.openqa.selenium.NoSuchElementException: no such element: Unable to locate element: {"method":"xpath","selector":"/h1[contains(text(),'Register Account')]"} (Session info: chrome=120.0.6099.110) For documentation on this error, please visit: https://www.selenium.dev/documentation/webdriver/troubleshooting/errors#no-such-element-exception Build info: version: '4.15.0', revision: '1d14b5521b' System info: os.name: 'Windows 11', os.arch: 'amd64', os.version: '10.0', java.version: '17.0.8' Driver info: org.openqa.selenium.chrome.ChromeDriver Command: [84075cdcb62cd4e66a4e18da6bd546f5, findElement {using=xpath, value=/h1[contains(text(),'Register Account')]}] Capabilities {acceptInsecureCerts: false, browserName: chrome, browserVersion: 120.0.6099.110, chrome: {chromedriverVersion: 120.0.6099.109 (3419140ab66..., userDataDir: C:\Users\shrad\AppData\Loca..., fedcm:accounts: true, goog:chromeOptions: {debuggerAddress: localhost:63219}, networkConnectionEnabled: false, pageLoadStrategy: normal, platformName: windows, proxy: Proxy(), se:cdp: ws://localhost:63219/devtoo..., se:cdpVersion: 120.0.6099.110, setWindowRect: true, strictFileInteractability: false, timeouts: {implicit: 0, pageLoad: 300000, script: 30000}, unhandledPromptBehavior: dismiss and notify, webauthn:extension:credBlob: true, webauthn:extension:largeBlob: true, webauthn:extension:minPinLength: true, webauthn:extension:prf: true, webauthn:virtualAuthenticators: true} Session ID: 84075cdcb62cd4e66a4e18da6bd546f5 at java.base/jdk.internal.reflect.NativeConstructorAccessorImpl.newInstance0(Native Method) at java.base/jdk.internal.reflect.NativeConstructorAccessorImpl.newInstance(NativeConstructorAccessorImpl.java:77) at java.base/jdk.internal.reflect.DelegatingConstructorAccessorImpl.newInstance(DelegatingConstructorAccessorImpl.java:45) at java.base/java.lang.reflect.Constructor.newInstanceWithCaller(Constructor.java:499) at java.base/java.lang.reflect.Constructor.newInstance(Constructor.java:480) at org.openqa.selenium.remote.codec.w3c.W3CHttpResponseCodec.createException(W3CHttpResponseCodec.java:200) at org.openqa.selenium.remote.codec.w3c.W3CHttpResponseCodec.decode(W3CHttpResponseCodec.java:133) at org.openqa.selenium.remote.codec.w3c.W3CHttpResponseCodec.decode(W3CHttpResponseCodec.java:52) at org.openqa.selenium.remote.HttpCommandExecutor.execute(HttpCommandExecutor.java:191) at org.openqa.selenium.remote.service.DriverCommandExecutor.invokeExecute(DriverCommandExecutor.java:200) at org.openqa.selenium.remote.service.DriverCommandExecutor.execute(DriverCommandExecutor.java:175) at org.openqa.selenium.remote.RemoteWebDriver.execute(RemoteWebDriver.java:607) at org.openqa.selenium.remote.ElementLocation\$ElementFinder\$2.findElement(ElementLocation.java:165) at org.openqa.selenium.remote.ElementLocation.findElement(ElementLocation.java:59) at org.openqa.selenium.remote.RemoteWebDriver.findElement(RemoteWebDriver.java:364) at org.openqa.selenium.remote.RemoteWebDriver.findElement(RemoteWebDriver.java:358) at org.openqa.selenium.support.pagefactory.DefaultElementLocator.findElement(DefaultElementLocator.java:68) at org.openqa.selenium.support.pagefactory.internal.LocatingElementHandler.invoke(LocatingElementHandler.java:38) at jdk.proxy2/jdk.proxy2.\$Proxy29.getText(Unknown Source) at com.tutorialsninja.demo.utility.Utility.getTextFromElement(Utility.java:63) at com.tutorialsninja.demo.pages.MyAccountPage.verifyTextRegisterAccount(MyAccountPage.java:108) at com.tutorialsninja.demo.steps.MyAccountSteps.iCanVerifyTheText(MyAccountSteps.java:27) at ?.I can verify the "Register Account" Text(file:///C:/Users/shrad/IdeaProjects/tutorialsninja-sw6/src/test/resources/features/myaccount.feature:11) * Not displayable characters are replaced by '?'. </pre>	FAILED	40.127 s
	AFTER - com.tutorialsninja.demo.steps.Hooks.tearDown(io.cucumber.java.Scenario)	PASSED	0.384 s
	Verify user should navigate to Login Page successfully		

#	Step / Hook Details	Status	Duration
			

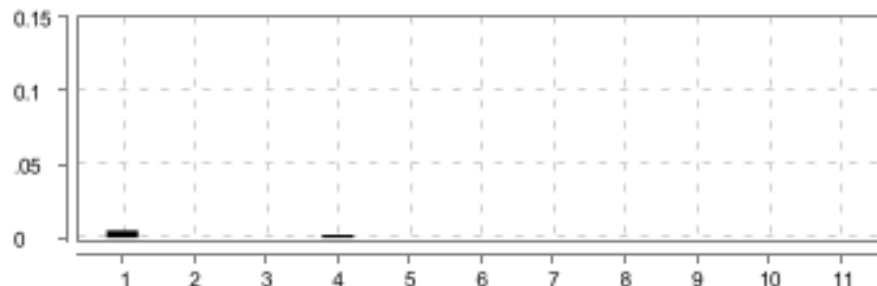

Verify user should navigate to Login Page successfully

<div>FAILED</div> <div>DURATION - 48.617 s</div>			<div>Steps</div> <div>Total - 4</div> <div>Pass - 3</div> <div>Fail - 1</div> <div>Skip - 0</div>	
/ 2:25:23.976 pm // 2:26:12.593 pm /				
Account Login Page				
@smoke @regression @author_shraddha				

#	Step / Hook Details	Status	Duration
1	When I click on my Account link	PASSED	0.402 s
2	And I select "Login" from my Account options	PASSED	0.496 s
3	Then I am navigated to the Login page successfully	PASSED	0.000 s
4	And I can verify the "Returning Customer" Text <pre>org.openqa.selenium.NoSuchElementException: no such element: Unable to locate element: {"method":"xpath","selector":"//h1[contains(text(),'Register Account')]"} (Session info: chrome=120.0.6099.110) For documentation on this error, please visit: https://www.selenium.dev/documentation/webdriver/troubleshooting/errors#no-such-element-exception Build info: version: '4.15.0', revision: '1d14b5521b' System info: os.name: 'Windows 11', os.arch: 'amd64', os.version: '10.0', java.version: '17.0.8' Driver info: org.openqa.selenium.chrome.ChromeDriver Command: [3eb11a7fe561f383377a0fea53b88c4a, findElement {using=xpath, value="//h1[contains(text(),'Register Account')]"} Capabilities {acceptInsecureCerts: false, browserName: chrome, browserVersion: 120.0.6099.110, chrome: {chromedriverVersion: 120.0.6099.109 (3419140ab66..., userDataDir: C:\Users\shrad\AppData\Loca...}, fedcm:accounts: true, goog:chromeOptions: {debuggerAddress: localhost:63248}, networkConnectionEnabled: false, pageLoadStrategy: normal, platformName: windows, proxy: Proxy(), se:cdp: ws://localhost:63248/devtoo..., se:cdpVersion: 120.0.6099.110, setWindowRect: true, strictFileInteractability: false, timeouts: {implicit: 0, pageLoad: 300000, script: 30000}, unhandledPromptBehavior: dismiss and notify, webauthn:extension:credBlob: true, webauthn:extension:largeBlob: true, webauthn:extension:minPinLength: true, webauthn:extension:prf: true, webauthn:virtualAuthenticators: true} Session ID: 3eb11a7fe561f383377a0fea53b88c4a at java.base/jdk.internal.reflect.NativeConstructorAccessorImpl.newInstance0(Native Method) at java.base/jdk.internal.reflect.NativeConstructorAccessorImpl.newInstance(NativeConstructorAccessorImpl.java:77) at java.base/jdk.internal.reflect.DelegatingConstructorAccessorImpl.newInstance(DelegatingConstructorAccessorImpl.java:45) at java.base/java.lang.reflect.Constructor.newInstanceWithCaller(Constructor.java:499) at java.base/java.lang.reflect.Constructor.newInstance(Constructor.java:480)</pre>	FAILED	40.140 s

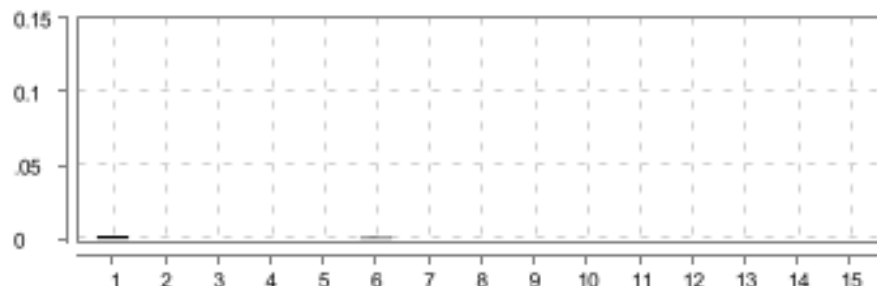

#	Step / Hook Details	Status	Duration
	<pre> at org.openqa.selenium.remote.codec.w3c.W3CHttpResponseCodec.createException(W3CHttpResponseCodec.java:200) at org.openqa.selenium.remote.codec.w3c.W3CHttpResponseCodec.decode(W3CHttpResponseCodec.java:133) at org.openqa.selenium.remote.codec.w3c.W3CHttpResponseCodec.decode(W3CHttpResponseCodec.java:52) at org.openqa.selenium.remote.HttpCommandExecutor.execute(HttpCommandExecutor.java:191) at org.openqa.selenium.remote.service.DriverCommandExecutor.invokeExecute(DriverCommandExecutor.java:200) at org.openqa.selenium.remote.service.DriverCommandExecutor.execute(DriverCommandExecutor.java:175) at org.openqa.selenium.remote.RemoteWebDriver.execute(RemoteWebDriver.java:607) at org.openqa.selenium.remote.ElementLocation\$ElementFinder\$2.findElement(ElementLocation.java:165) at org.openqa.selenium.remote.ElementLocation.findElement(ElementLocation.java:59) at org.openqa.selenium.remote.RemoteWebDriver.findElement(RemoteWebDriver.java:364) at org.openqa.selenium.remote.RemoteWebDriver.findElement(RemoteWebDriver.java:358) at org.openqa.selenium.support.pagefactory.DefaultElementLocator.findElement(DefaultElementLocator.java:68) at org.openqa.selenium.support.pagefactory.internal.LocatingElementHandler.invoke(LocatingElementHandler.java:38) at jdk.proxy2/jdk.proxy2.\$Proxy29.getText(Unknown Source) at com.tutorialsninja.demo.utility.Utility.getTextFromElement(Utility.java:63) at com.tutorialsninja.demo.pages.MyAccountPage.verifyTextRegisterAccount(MyAccountPage.java:108) at com.tutorialsninja.demo.steps.MyAccountSteps.iCanVerifyTheText(MyAccountSteps.java:27) at ?.I can verify the "Returning Customer" Text(file:///C:/Users/shrad/IdeaProjects/tutorialsninja-sw6/src/test/resources/features/myaccount.feature:18) * Not displayable characters are replaced by '?'. </pre>		
	<p>AFTER - com.tutorialsninja.demo.steps.Hooks.tearDown(io.cucumber.java.Scenario)</p> <p>Verify user should navigate to Login Page successfully</p> 	PASSED	0.822 s

Verify That User Should Login And Logout Successfully

<div>FAILED</div> <div>DURATION - 7.105 s</div>		<div></div>	<div>Steps</div> <div>Total - 11</div> <div>Pass - 0</div> <div>Fail - 1</div> <div>Skip - 10</div>	<div></div>
<div>/ 2:26:12.633 pm // 2:26:19.738 pm /</div>				
<div>Account Login Page</div>				
<div>@regression @author_shraddha</div>				

#	Step / Hook Details	Status	Duration
1	When I click on my account link Step undefined	FAILED	0.005 s
2	And I select "Login" option from my account options	SKIPPED	0.000 s
3	And I enter email "tester123@gmail.com"	SKIPPED	0.000 s
4	And I enter password "prime123"	SKIPPED	0.002 s
5	Then I should login successfully	SKIPPED	0.000 s
6	And Verify text "My Account" on the page	SKIPPED	0.000 s
7	And I click on my account link	SKIPPED	0.000 s
8	And I select "Logout" option from my account options	SKIPPED	0.000 s
9	And I am able to see the "Account Logout" text on the page	SKIPPED	0.000 s
10	Then I should logout successfully	SKIPPED	0.000 s
11	And I click on continue button to navigate to Homepage	SKIPPED	0.000 s


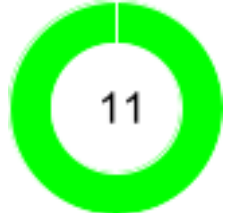
User should register account successfully

FAILED	DURATION - 8.503 s		<div>Steps</div> <div>Total - 17</div> <div>Pass - 0</div> <div>Fail - 1</div> <div>Skip - 16</div>	
/ 2:26:19.864 pm // 2:26:28.367 pm /				
Account Login Page				
@regression @author_shraddha				

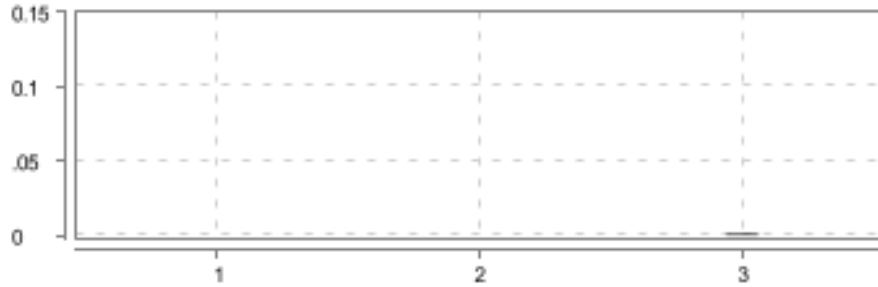

#	Step / Hook Details	Status	Duration
1	When I click on my account link Step undefined	FAILED	0.002 s
2	And I select "Register" option from my account options	SKIPPED	0.000 s
3	And I enter first name "prime"	SKIPPED	0.000 s
4	And I enter last name "tester"	SKIPPED	0.000 s
5	And I enter email address "tester123@gmail.com"	SKIPPED	0.000 s
6	And I enter Telephone number "07458547425"	SKIPPED	0.001 s
7	And I enter password "prime123"	SKIPPED	0.000 s
8	And I enter confirm password "prime123"	SKIPPED	0.000 s

#	Step / Hook Details	Status	Duration
9	And I select "Yes" radio button to subscribe	SKIPPED	0.000 s
10	And I click on the privacy policy checkbox	SKIPPED	0.000 s
11	And I click on continue button of registration page	SKIPPED	0.000 s
12	Then I should see account successfully created message "Your Account Has Been Created!"	SKIPPED	0.000 s
13	And I click on continue button	SKIPPED	0.000 s
14	And I click on my account link	SKIPPED	0.000 s
15	And I select "Logout" option from my account options	SKIPPED	0.000 s
16	Then I should logout successfully	SKIPPED	0.000 s
17	And I click on continue button	SKIPPED	0.000 s

Top Menu functionality

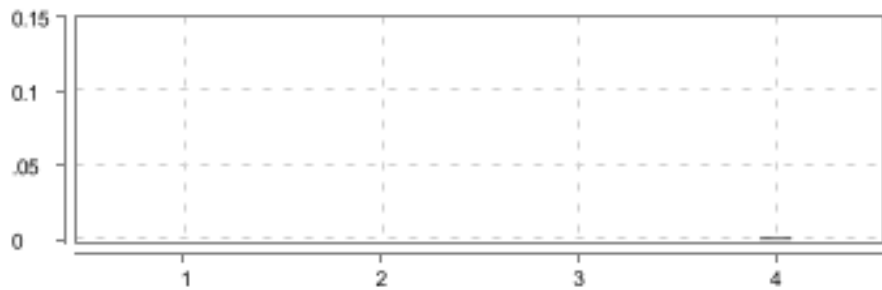

PASSED	DURATION - 18.330 s	Scenarios Total - 3 Pass - 3 Fail - 0 Skip - 0		Steps Total - 11 Pass - 11 Fail - 0 Skip - 0	
/ 2:26:28.411 pm // 2:26:46.741 pm /					

Verify User Should Navigate To DesktopsPage Successfully

PASSED	DURATION - 5.024 s		Steps	
/ 2:26:28.413 pm // 2:26:33.437 pm /			Total - 3	
Top Menu functionality			Pass - 3	
@smoke @regression @author_shraddha @sanity			Fail - 0	
			Skip - 0	

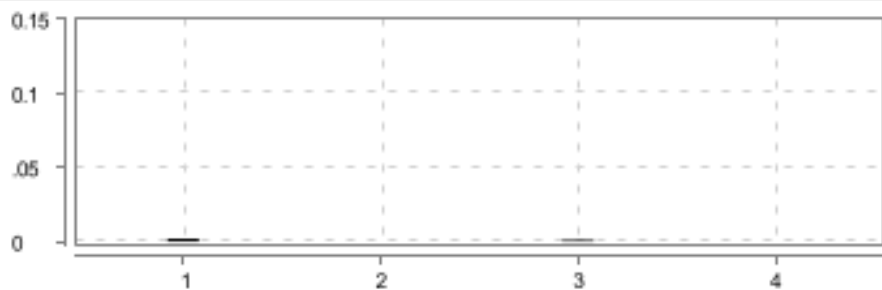

#	Step / Hook Details	Status	Duration
1	Given I am on homepage	PASSED	0.000 s
2	When Mouse hover on "Desktops" Tab and click all selectMenu method and pass the menu = "Show All Desktops"	PASSED	0.000 s
3	Then Verify the text 'Desktops'	PASSED	0.001 s

Verify User Should Navigate To LaptopsAndNotebooksPage Successfully

<div>PASSED</div>	<div>DURATION - 5.223 s</div>		<div>Steps</div> <div>Total - 4</div> <div>Pass - 4</div> <div>Fail - 0</div> <div>Skip - 0</div>	
/ 2:26:33.458 pm // 2:26:38.681 pm /				
Top Menu functionality				
@regression @author_shraddha				

#	Step / Hook Details	Status	Duration
1	Given I am on homepage	PASSED	0.000 s
2	When Mouse hover on "Laptops & Notebooks" Tab and click	PASSED	0.000 s
3	Then selectMenu method and pass the menu = "Show All Laptops & Notebooks"	PASSED	0.000 s
4	And Verify the text 'Laptops & Notebooks'	PASSED	0.001 s

Verify User Should Navigate To ComponentsPage Successfully

<div>PASSED</div>	<div>DURATION - 8.047 s</div>		<div>Steps</div> <div>Total - 4</div> <div>Pass - 4</div> <div>Fail - 0</div> <div>Skip - 0</div>	
/ 2:26:38.694 pm // 2:26:46.741 pm /				
Top Menu functionality				
@regression @author_shraddha				

#	Step / Hook Details	Status	Duration
1	Given I am on homepage	PASSED	0.002 s
2	When Mouse hover on "Components" Tab and click	PASSED	0.000 s
3	Then call selectMenu method and pass the menu = "Show All Components"	PASSED	0.001 s
4	And Verify the text 'Components'	PASSED	0.000 s