

PROJECT DATASET:-

The screenshot shows the phpMyAdmin interface for a database named 'admission_form'. The 'studentloginvalidation' table is selected, and the 'Browse' tab is active. The table contains 6 rows of data. The SQL query shown is 'SELECT * FROM `studentloginvalidation`'. The table structure is as follows:

	id	username	password
<input type="checkbox"/>	1	1800130001	abc@123
<input type="checkbox"/>	2	1800130002	abc@456
<input type="checkbox"/>	3	1800130003	abc@789
<input type="checkbox"/>	4	1800130004	abc@321
<input type="checkbox"/>	5	1800130005	abc@654
<input type="checkbox"/>	6	1800130006	abc@987

The screenshot shows the phpMyAdmin interface for the same database 'admission_form', but the 'registration' table is selected. The 'Browse' tab is active, displaying a table with 11 columns and 3 rows of data. The table structure is as follows:

cast	sub_cast	guardianse	freedom_fighter	hostel_facility	last_attended_institute	exam_seat_no	status	month_and_year	marks_obtain	total_marks	exam
Hindu	kumbhar	Balkrushna Shankar Gudekar	no	yes	Government Polytechnic, Ratnagiri	107228	Pass (Dist)	2019	416	600	1073
Hindu	Lingayat	Balasaheb Vijnath Lagdive	no	no	Government Polytechnic, Ratnagiri	107229	Pass (Dist)	2019	417	600	1073
Hindu	Maratha	Patil Ashutosh Anandrao	no	yes	Government Polytechnic, Ratnagiri	107227	Pass (first class)	2018	500	600	1073

localhost / 127.0.0.1 / admission_ x +

localhost/phpmyadmin/index.php?route=/sql&server=1&db=admission_form&table=registration&pos=0

Aaple Sarkar DBT YouTube Maps Gmail Online Bash Compil... window position

phpMyAdmin

Recent Favorites

- New
- adminlogin
- admission_form
 - New
 - annoucement
 - registration
 - studentlogin
 - studentloginvalidation
- information_schema
- mysql
- performance_schema
- phpmyadmin
- studentlogin
- studval
- test

Server: 127.0.0.1 » Database: admission_form » Table: registration

Browse Structure SQL Search Insert Export Import Privileges Operations Tracking Triggers

exam_seat_no1	status1	month_and_year1	marks_obtain1	total_marks1	exam_seat_no2	status2	month_and_year2	marks_obtain2	total_marks2	exam_seat_no4	sta
107394	Pass (Dist)	2020	516	800	0	0	0	0	0	0	0
107395	Pass (Dist)	2020	518	800	0	0	0	0	0	0	0
107395	Pass (first Class)	2019	518	800	106380	0	2019	500	600	106544	0

Console

Windows Taskbar: Type here to search, 8:58 AM 6/7/2021

localhost / 127.0.0.1 / admission_ x +

localhost/phpmyadmin/index.php?route=/sql&server=1&db=admission_form&table=registration&pos=0

Aaple Sarkar DBT YouTube Maps Gmail Online Bash Compil... window position

phpMyAdmin

Recent Favorites

- New
- adminlogin
- admission_form
 - New
 - annoucement
 - registration
 - studentlogin
 - studentloginvalidation
- information_schema
- mysql
- performance_schema
- phpmyadmin
- studentlogin
- studval
- test

Server: 127.0.0.1 » Database: admission_form » Table: registration

Browse Structure SQL Search Insert Export Import Privileges Operations Tracking Triggers

exam_seat_no2	status2	month_and_year2	marks_obtain2	total_marks2	exam_seat_no4	status4	month_and_year4	marks_obtain4	total_marks4	document	approved
0	0	0	0	0	0	0	0	0	0	Domacial 2021.pdf	1
0	0	0	0	0	0	0	0	0	0	Domacial 2021.pdf	
106380	0	2019	500	600	106544	0	2020	548	600	Domacial 2021.pdf	

Console

Windows Taskbar: Type here to search, 8:59 AM 6/7/2021

localhost / 127.0.0.1 / admission. x

localhost/phpmyadmin/index.php?route=/sql&server=1&db=admission_form&table=annoucement&pos=0

Aaple Sarkar DBT YouTube Maps Gmail Online Bash Compil... window position

phpMyAdmin

Recent Favorites

- New
- adminlogin
- admission_form
 - New
 - annoucement
 - registration
 - studentlogin
 - studentloginvalidation
- information_schema
- mysql
- performance_schema
- phpmyadmin
- studentlogin
- studval
- test

Server: 127.0.0.1 Database: admission_form Table: annoucement

Browse Structure SQL Search Insert Export Import Privileges Operations Tracking Triggers

Showing rows 0 - 0 (1 total, Query took 0.0016 seconds.)

```
SELECT * FROM `annoucement`
```

Profiling [Edit inline] [Edit] [Explain SQL] [Create PHP code] [Refresh]

Show all Number of rows: 25 Filter rows: Search this table

+ Options

subject	description
About Admission	Admission process is starts from 15/07/2021

Show all Number of rows: 25 Filter rows: Search this table

Query results operations

Print Copy to clipboard Export Display chart Create view

Bookmark this SQL query

Label: ☐ Let every user access this bookmark

Bookmark this SQL query

Activate Windows
Go to Settings to activate Windows.

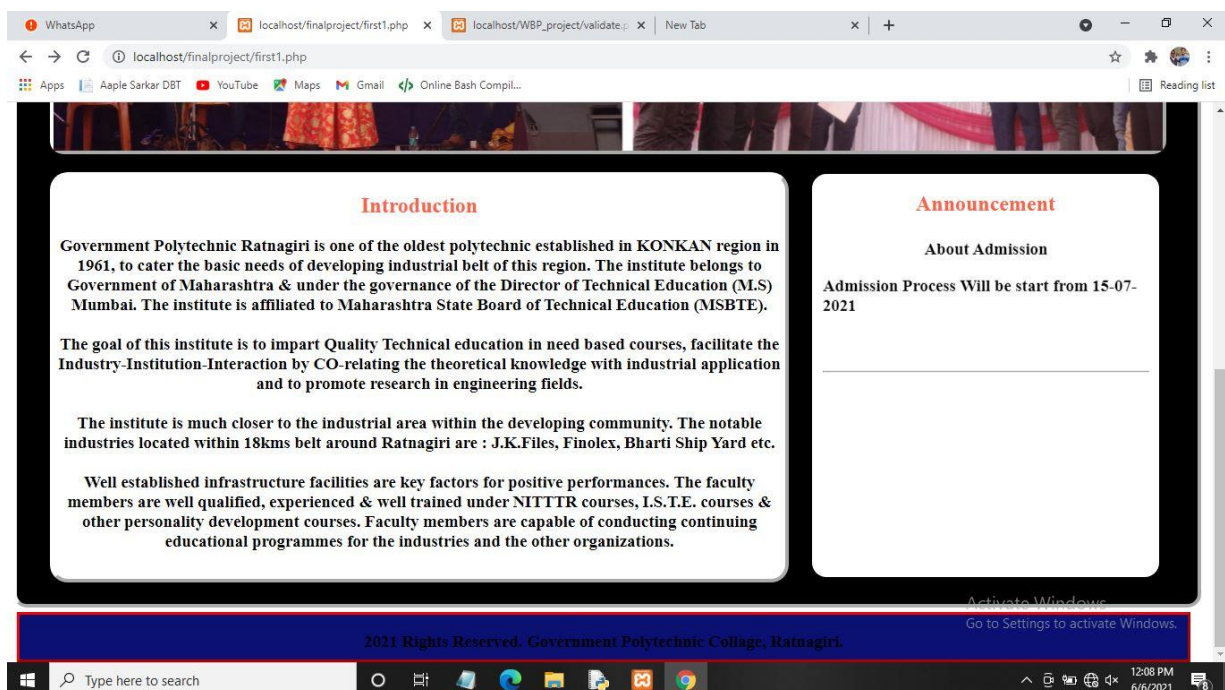
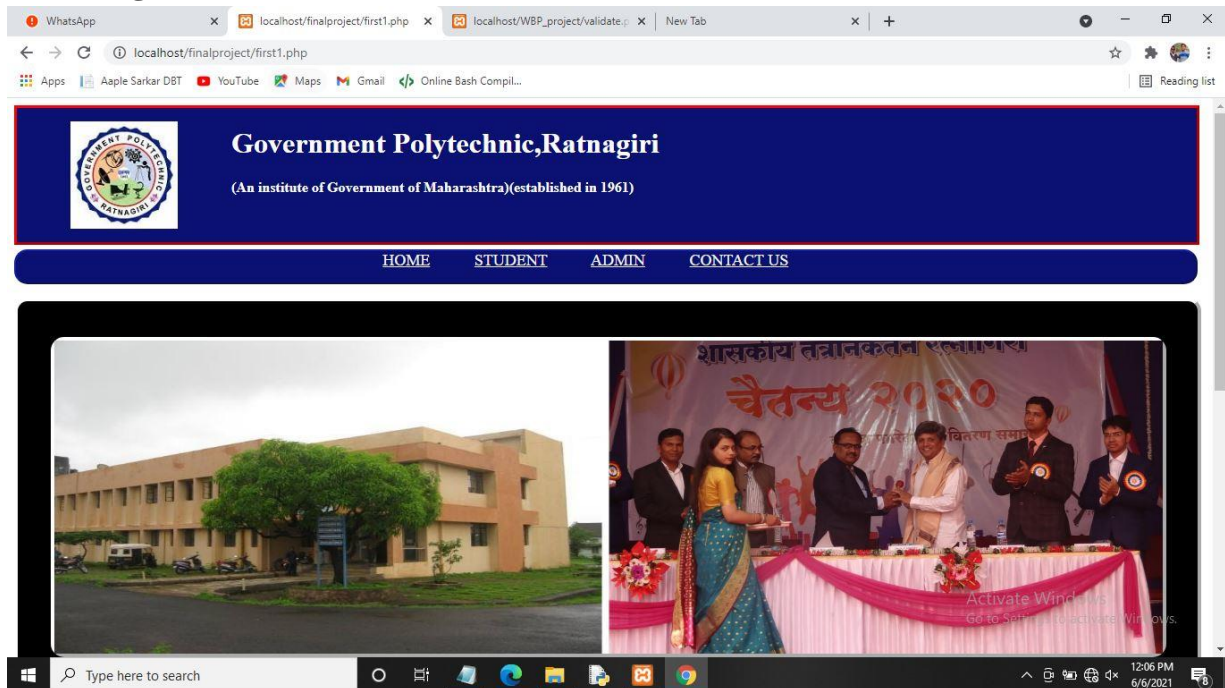
localhost/phpmyadmin/index.php

Type here to search

9:10 AM
6/7/2021

RESULT:-

Home Page:-



Student Login:-

WhatsApp x Student Login Form x localhost/WBP_project/validate. x New Tab

localhost/finalproject/validationstudentsample.php

Apps Aaple Sarkar DBT YouTube Maps Gmail Online Bash Compil... Reading list

Log In Here

Enrollment No
1800130001

Password
.....

Login

Student Features

- * Student can apply for any course by submitting the form online.
- * Student can print the form after submission.
- * Student can attach profile photo as well.
- * Upload coursework so that the supervisor can see and comment on your work.
- * See the exact supervisor assigned to him by the admin.
- * Logout the whole system.

Activate Windows
Go to Settings to activate Windows.

Type here to search 12:09 PM 6/6/2021

Student Dashboard:-

WhatsApp x localhost/finalproject/fram34.html x localhost/WBP_project/validate. x New Tab

localhost/finalproject/fram34.html

Apps Aaple Sarkar DBT YouTube Maps Gmail Online Bash Compil... Reading list

Government Polytechnic, Ratnagiri

STUDENT

Request For Admission

first fill admission form

Activate Windows
Go to Settings to activate Windows.

Type here to search 12:10 PM 6/6/2021


Admission Form:-


WhatsApp localhost/finalproject/fram34.html Student Login Form New Tab

localhost/finalproject/fram34.html


Apps Aaple Sarkar DBT YouTube Maps Gmail Online Bash Compil... Reading list

 **Government Polytechnic, Ratnagiri**


STUDENT
[Request For Admission](#)

 **Government Polytechnic, Ratnagiri**
APPLICATION FORM FOR ADMISSION
Year2020-21

UPLOAD PHOTO: Choose Files pic4.jpg



DIPLOMA COURSE IN: Mechanical Regular
YEAR: Second
FULL NAME: Patil Ashutosh Anandrao (max 30 character a-z or A-Z)

Activate Windows
Go to Settings to activate Windows


Type here to search


11:36 AM
6/6/2021

WhatsApp localhost/finalproject/fram34.html Student Login Form New Tab

localhost/finalproject/fram34.html

Apps Aaple Sarkar DBT YouTube Maps Gmail Online Bash Compil... Reading list

 **Government Polytechnic, Ratnagiri**


STUDENT
[Request For Admission](#)

FULL NAME: Patil Ashutosh Anandrao (max 30 character a-z or A-Z)
ENROLLMENT NO: 1800130005
LOCAL ADDRESS WITH PINCODE: At post Salashi, Tal-Shahuwadi, Dist-Kolhapur
PERMANANT ADDRESS WITH PINCODE: At post Salashi, Tal-Shahuwadi, Dist-Kolhapur
MOBILE NUMBER: 9130913703
DATE OF BIRTH: 01/06/2003
PLACE OF BIRTH: kolhapur
EMAIL ID: ashutoshpa4367@gmail.com
GENDER: ☒ MALE ☐ Female
CAST: Hindu
SUB-CAST: Maratha
GUARDIANSE FULL NAME WITH ADDRESS: Patil Anandrao Baburao-I

Activate Windows
Go to Settings to activate Windows

Type here to search

11:38 AM
6/6/2021

 Government Polytechnic, Ratnagiri


Government Polytechnic, Ratnagiri


View Response:-


WhatsApp | localhost/finalproject/fram44.php | localhost/WBP_project/validate... | Inbox (1,140) - ashutoshpa4367@... | +

localhost/finalproject/fram44.php


Apps | Aaple Sarkar DBT | YouTube | Maps | Gmail | Online Bash Compil... | Reading list

**Government Polytechnic, Ratnagiri**

**STUDENT**

**Government Polytechnic, Ratnagiri**
APPLICATION FORM FOR ADMISSION
Year2020-21

Your admission form is submitted successfully !

NAME	EMAIL	PHOTO	RESPONSE
Patil Ashutosh Anandrao	ashutoshpa4367@gmail.com		view

[Home Page](#)

Activate Windows
Go to Settings to activate Windows.
[Show all](#)

fram34111111.docx | fram341

Type here to search


12:30 PM
6/6/2021

Saved Filled Form:-

WhatsApp | localhost/finalproject/updat2.php | localhost/WBP_project/validate... | Inbox (1,140) - ashutoshpa4367@... | +

localhost/finalproject/updat2.php?%20en=1800130006&na=Patil%20Ashutosh%20Anandrao&co=mechanicalreg&se=second&la=At%20post%20Salashi%20Tal-Shahuvadi...

Apps | Aaple Sarkar DBT | YouTube | Maps | Gmail | Online Bash Compil... | Reading list

**Government Polytechnic, Ratnagiri**
(An institute of Government of Maharashtra)(established in 1961)

0

DIPLOMA COURSE IN:

SEMESTER:

FULL NAME: (max 30 character a-z or A-Z)

ENROLLMENT NO:

LOCAL ADDRESS WITH PINCODE:

PERMANANT ADDRESS WITH PINCODE:

MOBILE NUMBER:

DATE OF BIRTH:

PLACE OF BIRTH:

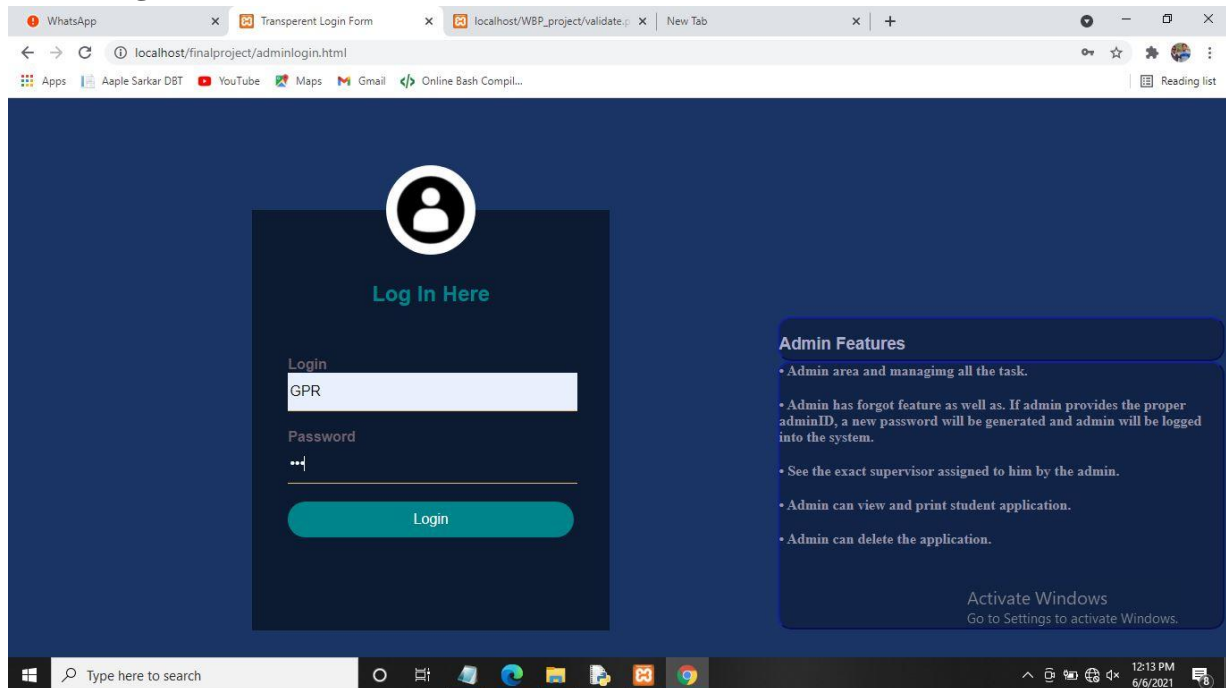
Activate Windows
Go to Settings to activate Windows.
[Show all](#)

fram34111111.docx | fram341

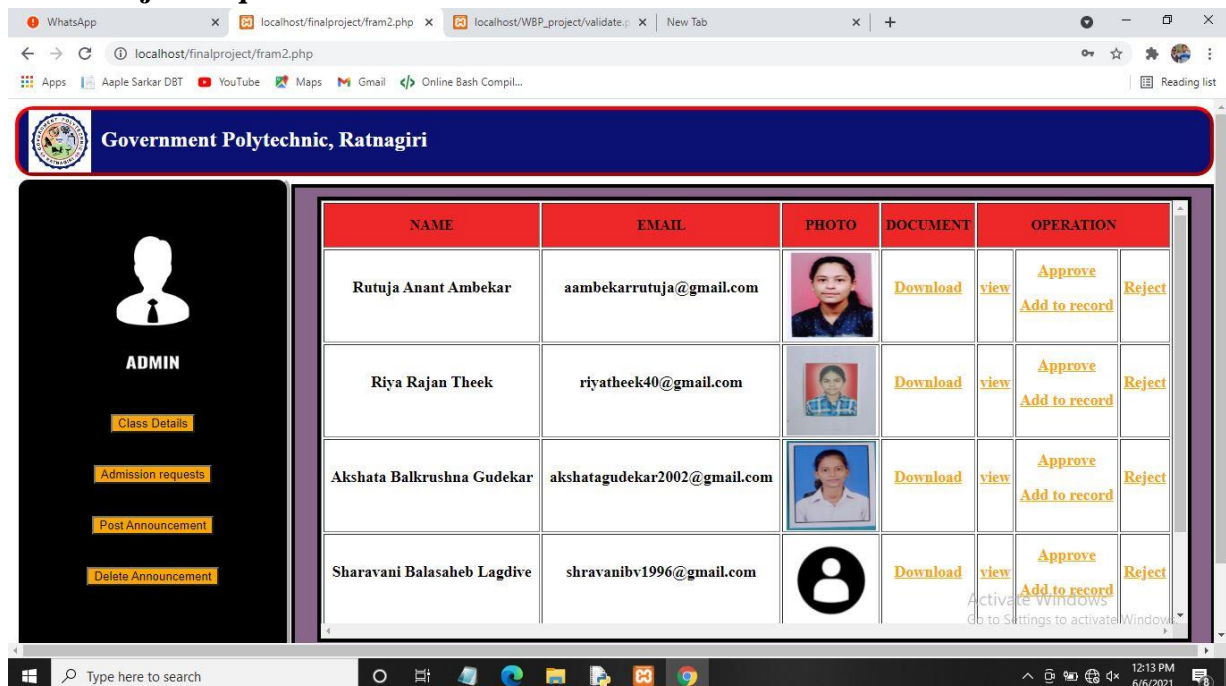
Type here to search

11:30 AM
6/6/2021

Admin login:-



View admission request/Download document/Approve request and Add to record/Reject request:-




View Form:-

What'sApp x localhost/finalproject/updat2.php x localhost/WBP_project/validate.php x New Tab

localhost/finalproject/updat2.php?%20en=1800130005&na=Patil%20Ashutosh%20Anandao&co=mechanicalreg&se=second&la=At%20post%20Salashi.%20Tal-Shahuvadi...

Apps Aaple Sarkar DBT YouTube Maps Gmail Online Bash Compil... Reading list



Government Polytechnic, Ratnagiri

(An institute of Government of Maharashtra)(established in 1961)

0

DIPLOMA COURSE IN:

SEMESTER:

FULL NAME: (max 30 character a-z or A-Z)

ENROLLMENT NO:

LOCAL ADDRESS WITH PINCODE:

PERMANANT ADDRESS WITH PINCODE:

MOBILE NUMBER:

DATE OF BIRTH:

PLACE OF BIRTH:

EMAIL ID:

GENDER:

CAST:

SUB-CAST:

Activate Windows
Go to Settings to activate Windows.

Type here to search

12:19 PM
6/6/2021

What'sApp x localhost/finalproject/updat2.php x localhost/WBP_project/validate.php x New Tab

localhost/finalproject/updat2.php?%20en=1800130005&na=Patil%20Ashutosh%20Anandao&co=mechanicalreg&se=second&la=At%20post%20Salashi.%20Tal-Shahuvadi...

Apps Aaple Sarkar DBT YouTube Maps Gmail Online Bash Compil... Reading list

MOBILE NUMBER:

DATE OF BIRTH:

PLACE OF BIRTH:

EMAIL ID:

GENDER:

CAST:

SUB-CAST:

GUARDIANSE FULL NAME WITH ADDRESS:

AS YOUR FATHER FREEDOM FIGHTER?

INSTITUTE LAST ATTENDED GOVERNMENT POLYTECHNIC:

QUALIFICATION:

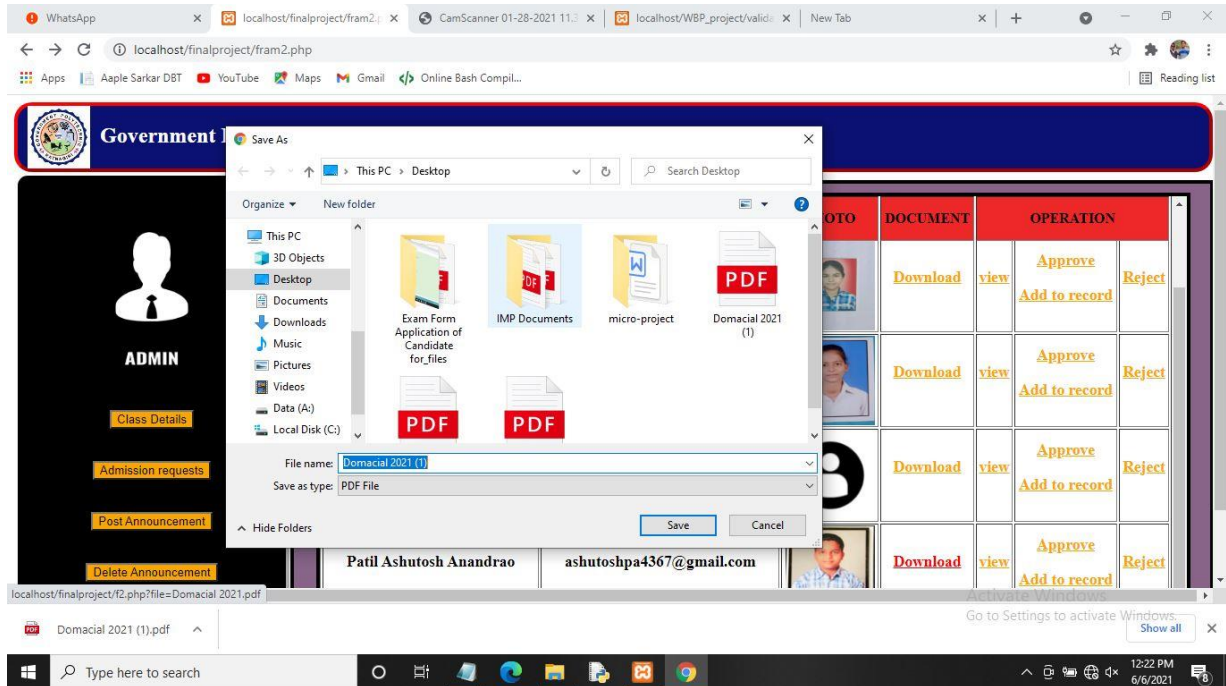
Year	Semester	Exam seat no.	Status	Month & year	Total marks obtained	Out of
1st	sem1	107230	Pass (first class)	2019	417	600
	sem2	107395	Pass (first Class)	2020	518	600
2nd	sem1	107230	0	0	0	0
	sem2	0	0	2019	417	0

REQUIRED HOSTEL FACILITY:

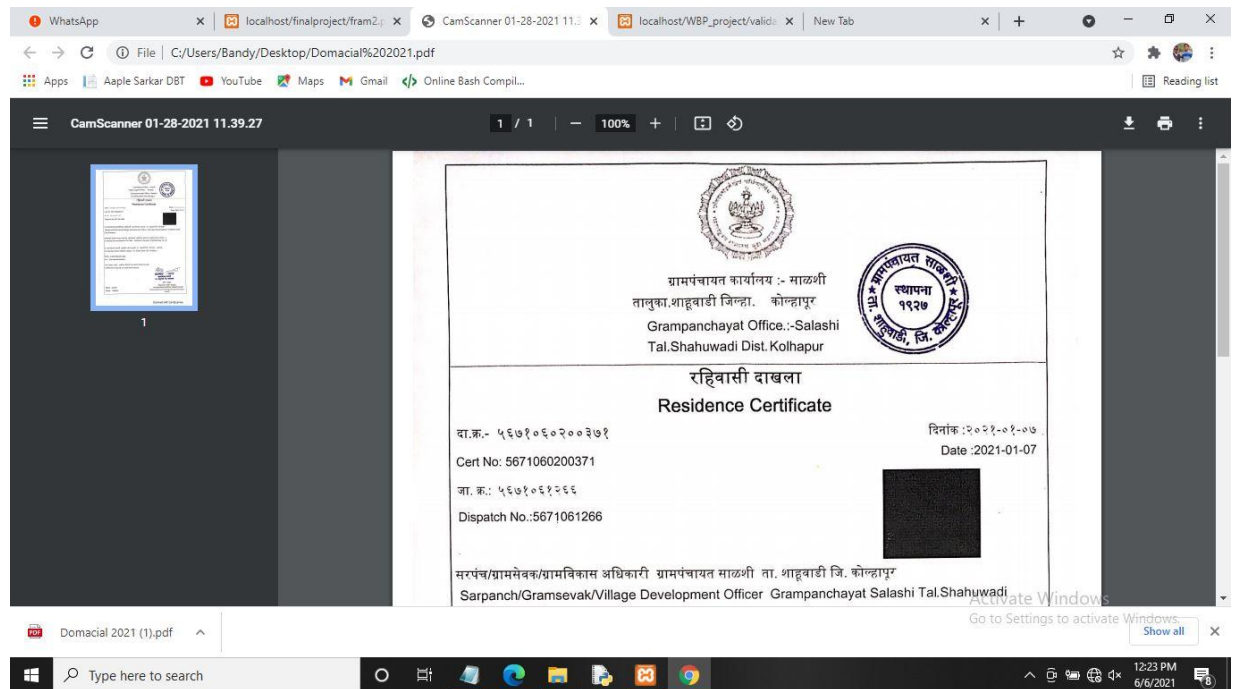
Type here to search

12:20 PM
6/6/2021

Download Documents PDF:-



Opened Download PDF:-



Send Approved Request Mail:-

The screenshot shows a web browser window with the URL `localhost/finalproject/index3.php?el=ashutoshpa4367@gmail.com&namea=Patil%20Ashutosh%20Anandrao`. The page header features the Government Polytechnic, Ratnagiri logo and name. The main content area displays a confirmation message: "Message Sent Successfully." followed by the heading "Send an Email". Below this, the form fields are populated with: Name: Patil Ashutosh Anandrao, Email: ashutoshpa4367@gmail.com, and Subject: Verification. A message box at the bottom states "Admission is done successfully!". The Windows taskbar at the bottom shows the time as 12:24 PM on 6/6/2021.

WhatsApp | localhost/finalproject/index3.php | localhost/WBP_project/validate | New Tab

localhost/finalproject/index3.php?el=ashutoshpa4367@gmail.com&namea=Patil%20Ashutosh%20Anandrao

Apps | Aaple Sarkar DBT | YouTube | Maps | Gmail | Online Bash Compil...

Reading list

Government Polytechnic, Ratnagiri

Message Sent Successfully.

Send an Email

Name Patil Ashutosh Anandrao

Email ashutoshpa4367@gmail.com

Subject Verification

Message

Admission is done successfully !

Activate Windows
Go to Settings to activate Windows.

Type here to search | 12:24 PM 6/6/2021

Reject Request:-

The screenshot shows a web browser window with the URL `localhost/finalproject/index2.php?el=akshatagudekar2002@gmail.com&namea=Akshata%20Balkrushna%20Gudekar`. The page header features the Government Polytechnic, Ratnagiri logo and name. The main content area displays a confirmation message: "Message Sent Successfully." followed by the heading "Send an Email". Below this, the form fields are populated with: Name: Akshata Balkrushna Gudeka, Email: akshatagudekar2002@gmail, and Subject: admission. A message box at the bottom states "document require". The Windows taskbar at the bottom shows the time as 12:25 PM on 6/6/2021.

WhatsApp | localhost/finalproject/index2.php | localhost/WBP_project/validate | New Tab

localhost/finalproject/index2.php?el=akshatagudekar2002@gmail.com&namea=Akshata%20Balkrushna%20Gudekar

Apps | Aaple Sarkar DBT | YouTube | Maps | Gmail | Online Bash Compil...

Reading list

Government Polytechnic, Ratnagiri

Message Sent Successfully.

Send an Email

Name Akshata Balkrushna Gudeka

Email akshatagudekar2002@gmail

Subject admission

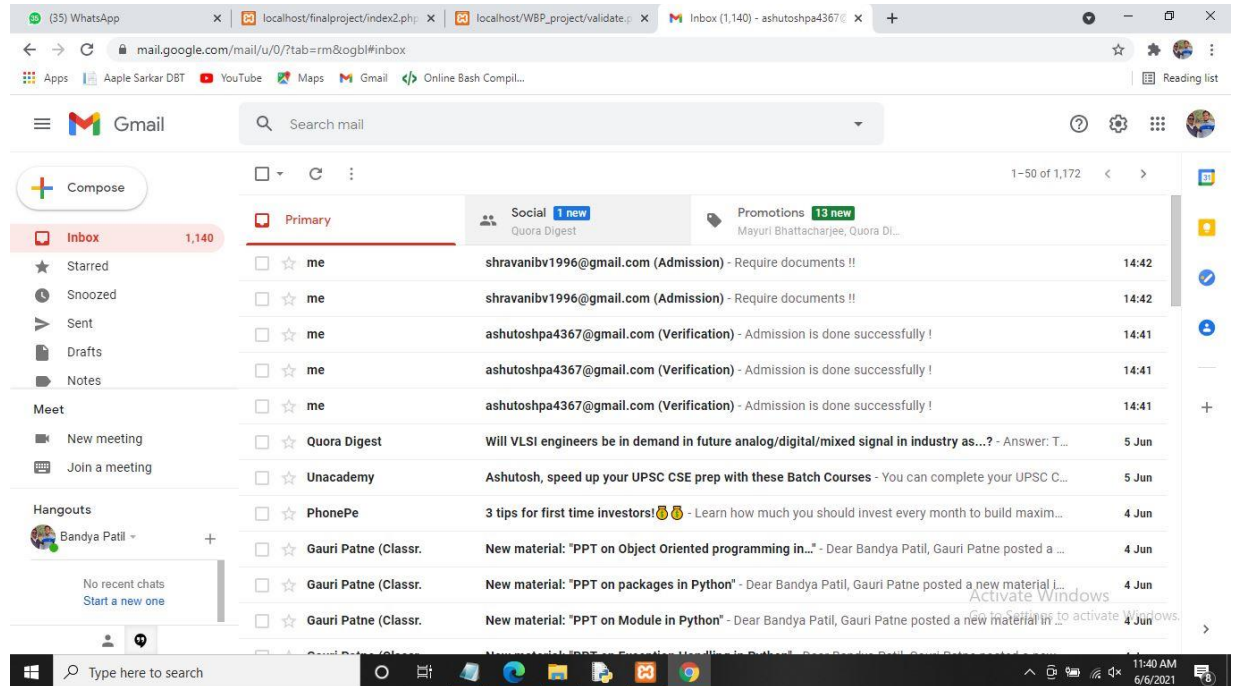
Message

document require

Activate Windows
Go to Settings to activate Windows.

Type here to search | 12:25 PM 6/6/2021

Mail Send Successfully:-



Class Detail/ Post Announcement/ Delete Announcement:-



Class Detail:-

The screenshot shows a web browser displaying the 'Class Detail' page of the Government Polytechnic, Ratnagiri. The page has a dark blue header with the institution's name and logo. On the left, a black sidebar contains an 'ADMIN' profile icon and buttons for 'Course', 'Year', and 'Display'. The main content area features a 'Total Students :-' label with a text input field containing the number '2'. Below this is a table with columns: NAME, EMAIL, PHOTO, DOCUMENT, and OPERATION. The table lists two students: Rutuja Anant Ambekar and Riya Rajan Theek. Each student entry includes a photo, a 'Download' link for the document, and a 'view' link for the operation. The Windows taskbar at the bottom shows the time as 12:26 PM on 6/6/2021.

NAME	EMAIL	PHOTO	DOCUMENT	OPERATION
Rutuja Anant Ambekar	aambekarrutuja@gmail.com		Download	view
Riya Rajan Theek	riyatheek40@gmail.com		Download	view

Post Announcement:-

The screenshot shows the 'Post Announcement' page of the Government Polytechnic, Ratnagiri. The header and sidebar are identical to the previous page. The sidebar buttons include 'Class Details', 'Admission requests', 'Post Announcement', and 'Delete Announcement'. The main content area has an orange background and contains two text input fields: 'ANNOUNCEMENT SUBJECT:' with the text 'About Admission' and 'ANNOUNCEMENT DESCRIPTION:' with the text 'Admission will be start from 15-07-2021'. A 'submit' button is located at the bottom of the form. The Windows taskbar at the bottom shows the time as 12:28 PM on 6/6/2021.

Delete Announcement:-

Government Polytechnic, Ratnagiri

SUBJECT	DESCRIPTION	OPERATION
About Admission	Admission Process Will be start from 15-07-2021	Delete
About Admission	Admission will be start from 15-07-2021	Delete

ADMIN

Activate Windows
Go to Settings to activate Windows.

Delete Announcement Successfully:-

Government Polytechnic, Ratnagiri

SUBJECT	DESCRIPTION	OPERATION
about Admission	Admission process started due to 15/07/2021	Delete

ADMIN

Activate Windows
Go to Settings to activate Windows.

Contact Page:-

