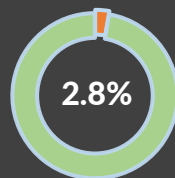


# ROAD ACCIDENT DATA

Fatal Casualties

2049



Serious Casualties

12842

Total Casualties By  
Vehicles Types



60084



6165



2025



172

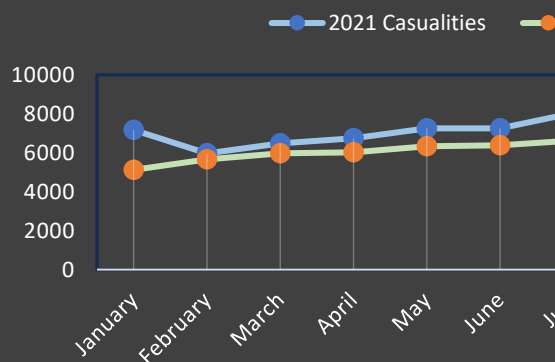


5497

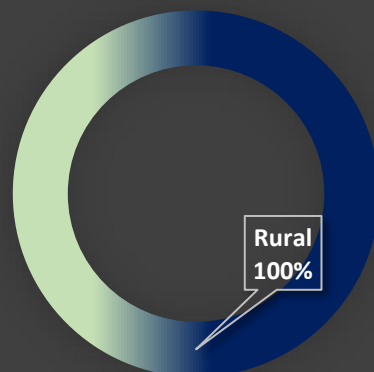


543

CY Casualties Vs PY Casualties



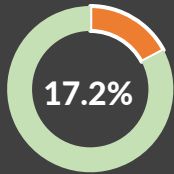
Casualties By Location



# DASHBOARD

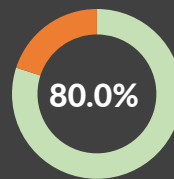
Total Casualties

Casualties



Slight Casualties

59595

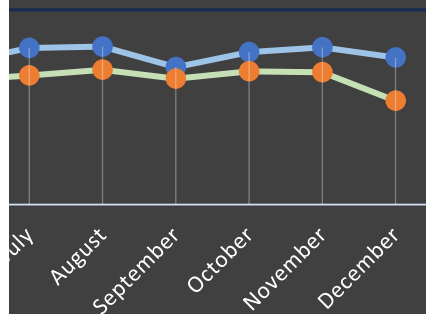


Casualties

6008

Casualties Monthly Trend

2022 Casualties



Casualties By Road Type

Single carriageway

Dual carriageway

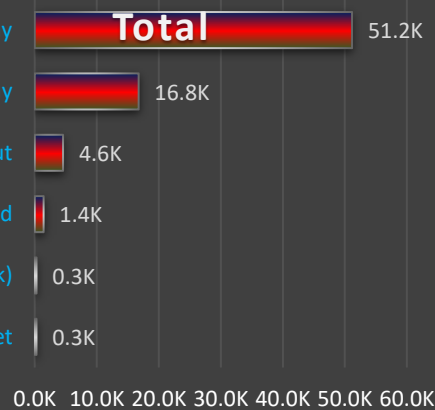
Roundabout

Slip road

(blank)

One way street

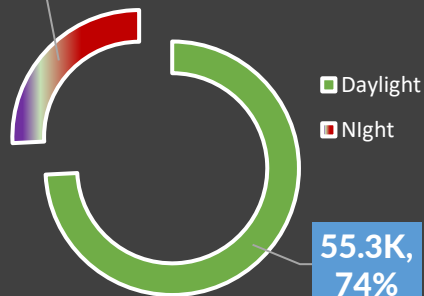
Total



Dry, 4563

Casualties By Day/Night

19.2K, 26%



Filter Panel

Accident Date


2022

YEARS

2021

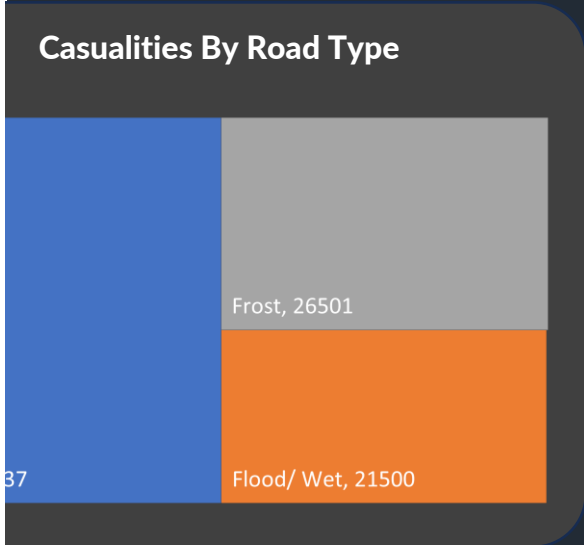
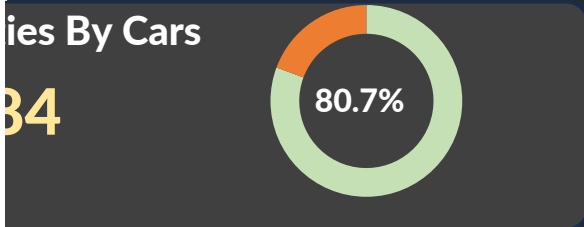
2022

2023



Rural

s **74486**



Urban\_or\_Rural\_Area

▼

Rural

Urban

▶

Speed\_limit

60

70