

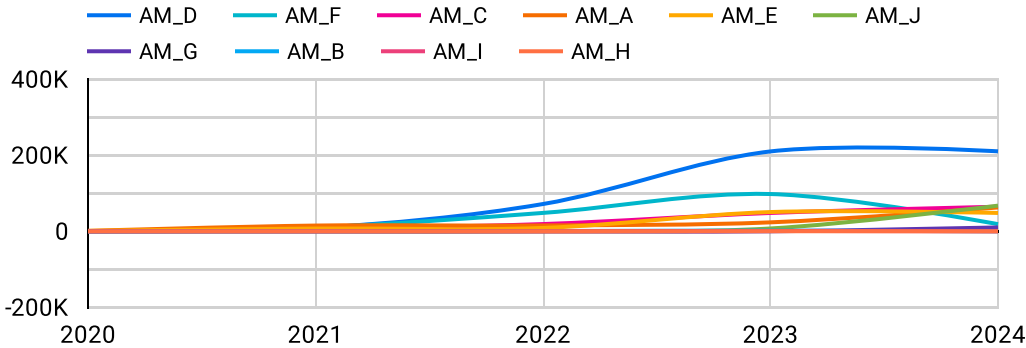
Account Manager Performance

Individual Performance

Account Managers
10

Cumulated Profit
1.1M

Total Revenue
25.2M



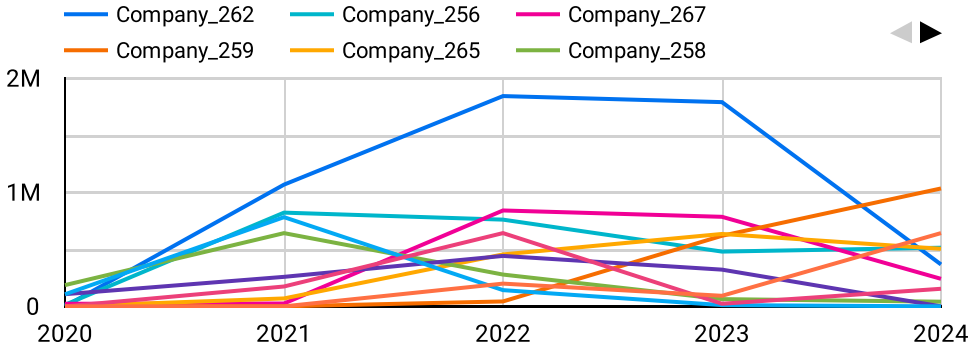
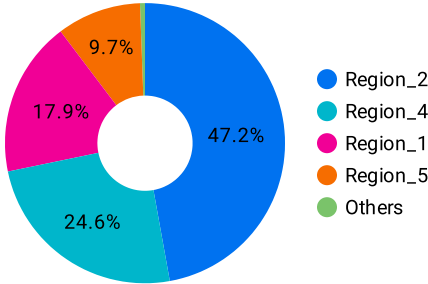
	Account Manager	Profit
1.	AM_D	
2.	AM_F	
3.	AM_C	
4.	AM_A	
5.	AM_E	
6.	AM_J	
7.	AM_G	
8.	AM_B	
9.	AM_I	
10.	AM_H	

Select date range

Company Analysis

Select Company's

Total Company
38



	Buyer Company	Region	Revenue
1.	Company_262	Region_2	
2.	Company_256	Region_1	
3.	Company_267	Region_2	
4.	Company_259	Region_5	
5.	Company_265	Region_4	
6.	Company_258	Region_2	
7.	Company_254	Region_4	
8.	Company_266	Region_1	
9.	Company_247	Region_4	
10.	Company_257	Region_2	
11.	Company_261	Region_4	