

HR ANALYTICS DASHBOARD

Associates Degree

Bachelor's Degree

Doctoral Degree

High School

Master's Degree

Sum of Employee count

1470

Attrition

237

Attrition_rate

16.12%

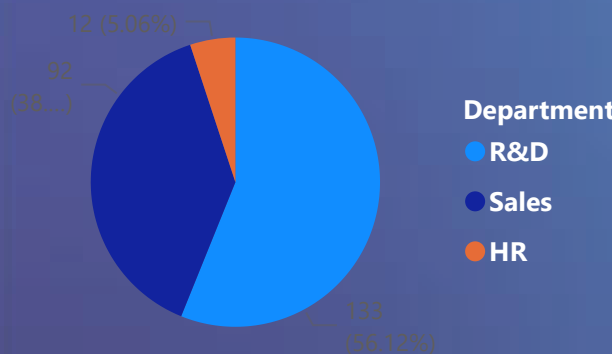
Active Employees

1233

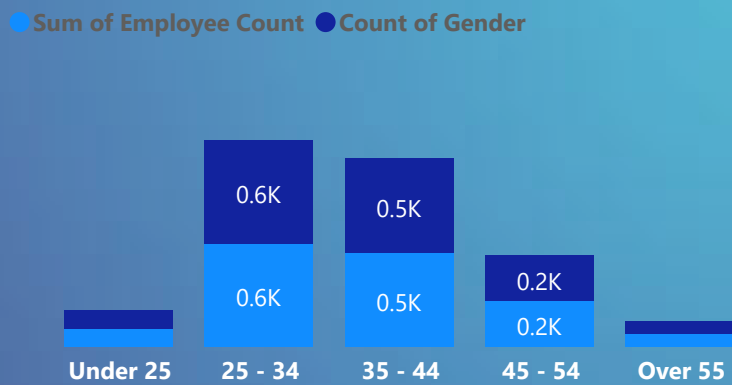
Average_age

37

Department wise Attrition



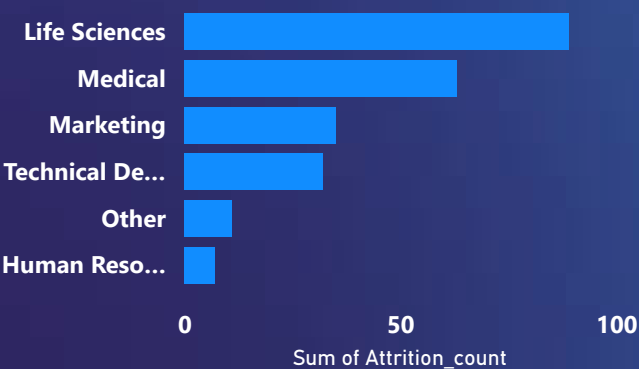
Employee graph based on age and gender



Job satisfaction

Job Role	1	2	3	4	Total
Sales Executive	69	54	91	11	326
Research Scientist	54	53	90	95	292
Laboratory Technician	56	48	75	80	259
Manufacturing Director	26	32	49	38	145
Healthcare Representative	26	19	43	43	131
Manager	21	21	27	33	102
Sales Representative	12	21	27	23	83

Sum of Attrition_count by Education Field



Attrition rate by Gender for different age group

