



IDFC FIRST
Bank

Avg Open Price

53.10

Avg Close Price

53.00

IDFC High

100.70

IDFC Low

17.65

Date

08-07-2019



05-07-2024



Latest Date

05 July 2024

Opening Price

81.00

High Price

82.07

Low Price

80.61

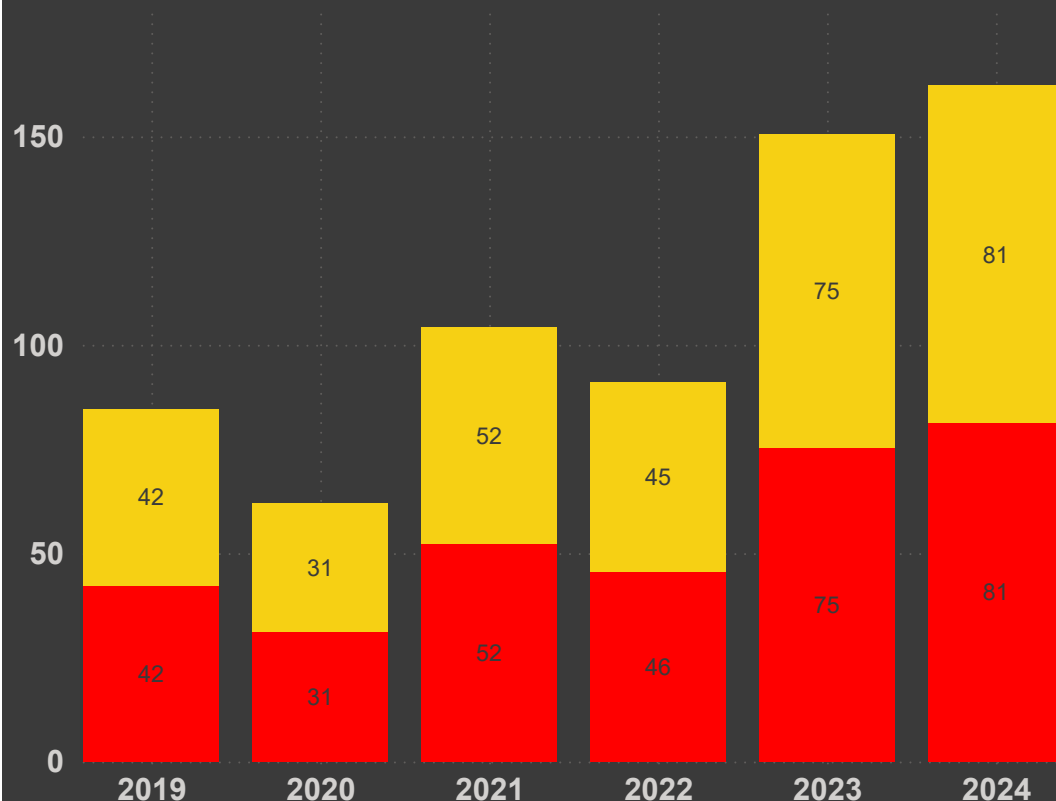
Closing Price

81.19

Quick measure

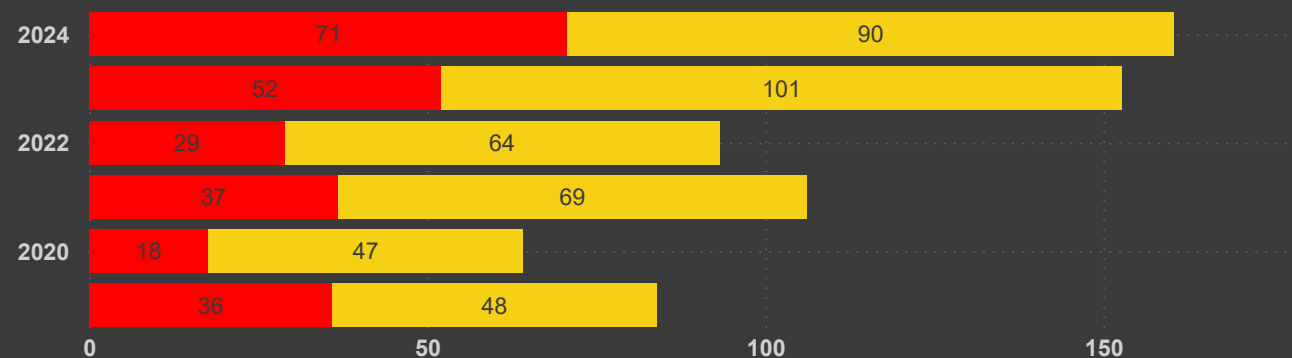
IDFC First Bank Market Summary

● Average of Open ● Average of Adj Close



IDFC First Bank High & Low over Market Summary

● Min of Low ● Max of High



| Year | Quarter | Month | Day | Open | High | Low | Close |
|---------------|---------|---------|-----|-------|-------|-------|-------|
| 2024 | Qtr 1 | January | 1 | 88.80 | 88.90 | 87.60 | 87.80 |
| 2024 | Qtr 1 | January | 2 | 87.90 | 87.95 | 85.60 | 86.10 |
| 2024 | Qtr 1 | January | 3 | 86.00 | 86.75 | 84.55 | 86.10 |
| 2024 | Qtr 1 | January | 4 | 86.20 | 87.20 | 86.20 | 87.05 |
| 2024 | Qtr 1 | January | 5 | 87.30 | 87.55 | 85.90 | 86.70 |
| 2024 | Qtr 1 | January | 8 | 86.75 | 86.80 | 85.15 | 85.45 |
| Total Average | | | | 53.10 | 53.87 | 52.18 | 53.00 |

Years

| | |
|------|------|
| 2019 | 2022 |
| 2020 | 2023 |
| 2021 | 2024 |

Quarter

| | |
|---|---|
| 1 | 3 |
| 2 | 4 |

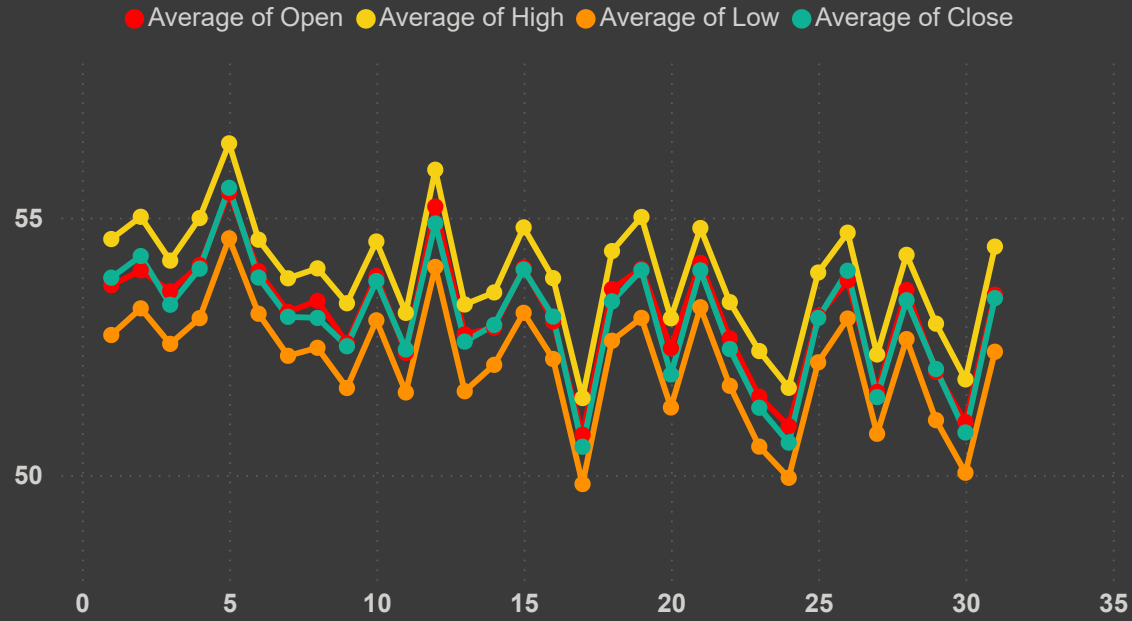
Month

| | |
|---|----|
| 1 | 7 |
| 2 | 8 |
| 3 | 9 |
| 4 | 10 |
| 5 | 11 |
| 6 | 12 |

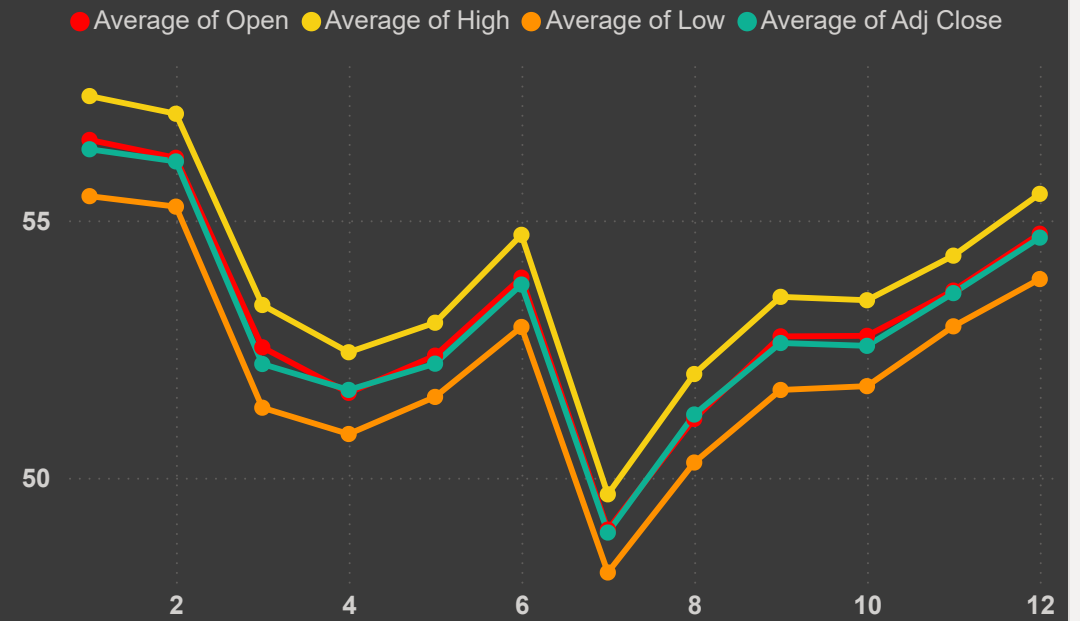
Date

| | |
|-----|---|
| All | ▼ |
|-----|---|

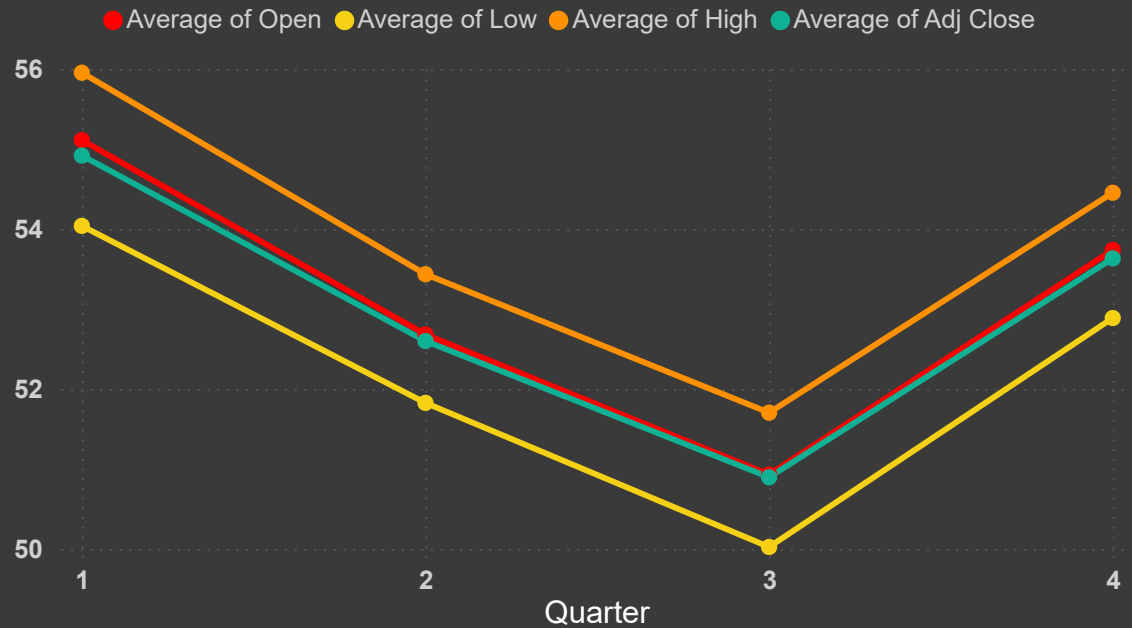
IDFC First Bank Stock by Days



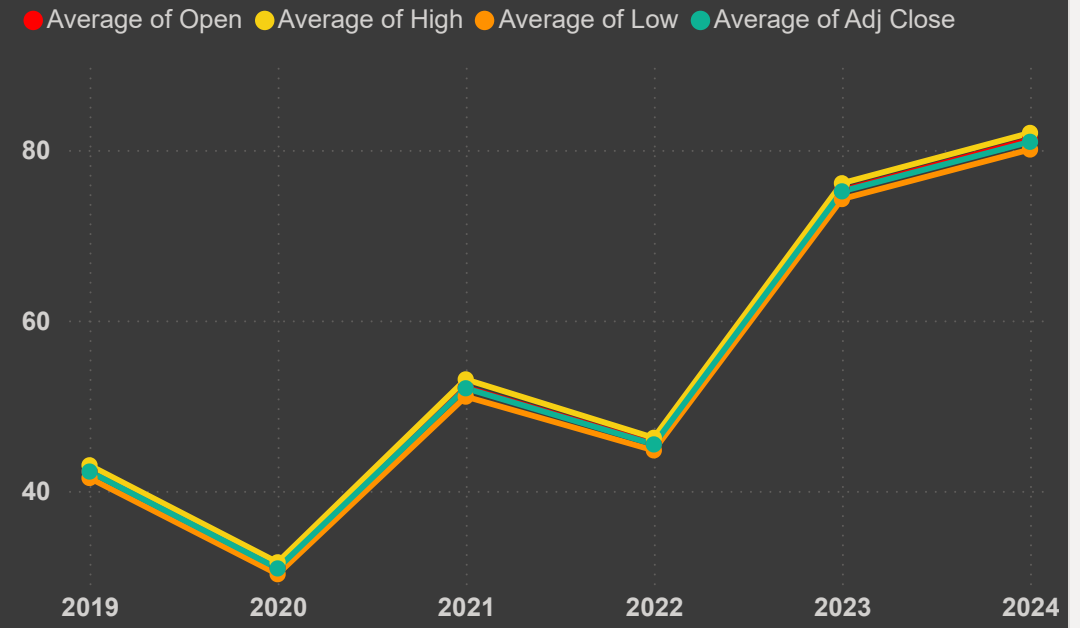
IDFC First Bank Stock by Month



IDFC First Bank Stock by Quarter



IDFC First Bank Stock by Years





HISTORICAL STOCK PRICE

CURRENT PRICE

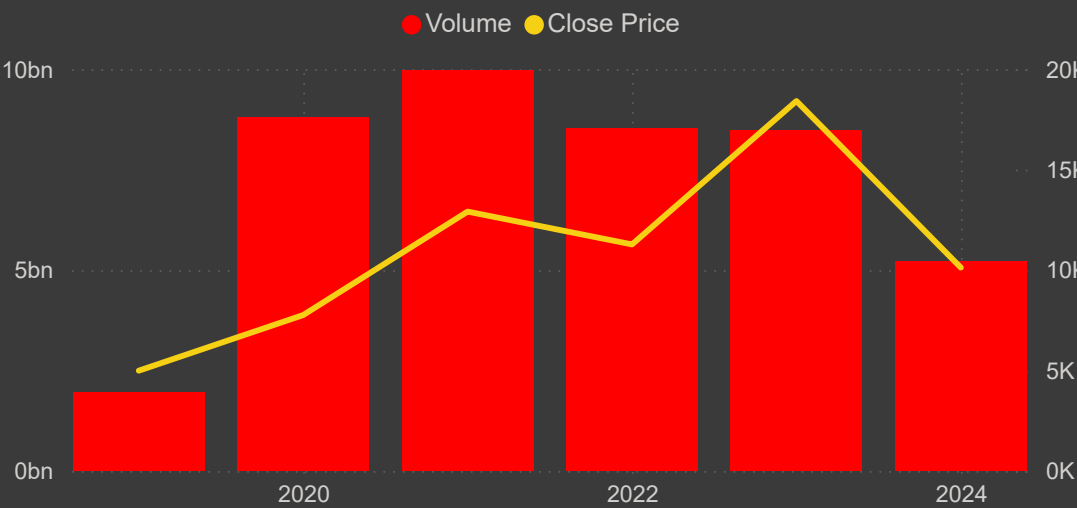
81.19

Quick measure

Closing Price by Years




Volume and Closing Price by Years



Date

08-07-2019 05-07-2024



High, Low and Open by Year

