



SALES REPORT

Multiple selections

Sales by Category



Total Sales

\$12M

Total Quantity

1.30K

Total Profit

\$806K

Avg ProfitPerUnit

\$587

Sales by Country



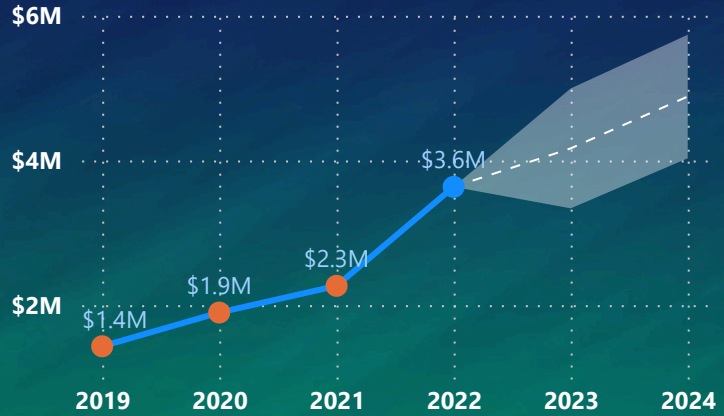
Sales By Payment Method



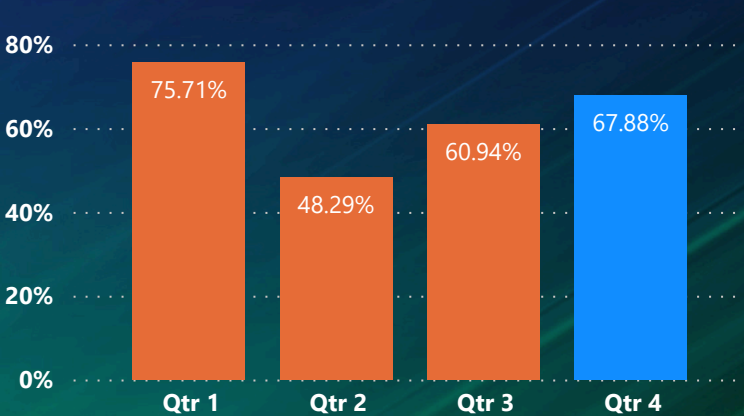
Top Distributors



Sales & Forecast



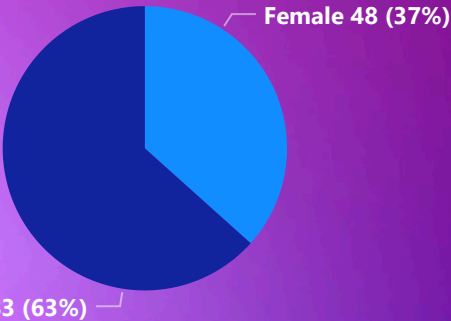
Sales Growth





HR REPORT

Average of Age by Department



Total Employees
131

47%

Emp StayingFar

53%

Emp StayingNear


Job Satisfaction by Experience

YearsinService	3	4	5	Total
4 years		4		4
5 years	6	2		8
6 years	9	6		15
7 years	5	6		11
8 years	3	8	10	21
9 years	3	13	11	27
10 years	7	10	18	35
11 years	6	4		10
Total	39	53	39	131


Employees by Education



Promotion Status



Average Job Satisfaction



Ask a question about your data



Try one of these to get started

what is the average age of employees by emp ID

top years in services by average job satisfaction

what is the average age of employees by employee grade

what is the average job satisfaction by years in service

what is the total production cost col measure X by sale payment ID

Show all suggestions