

Credit Card Transaction Report

Q4

Q3

Q2

Q1

Week_Start_Date

All

Total Revenue

56.5M

Total Interest

8.0M

Transaction
Amount

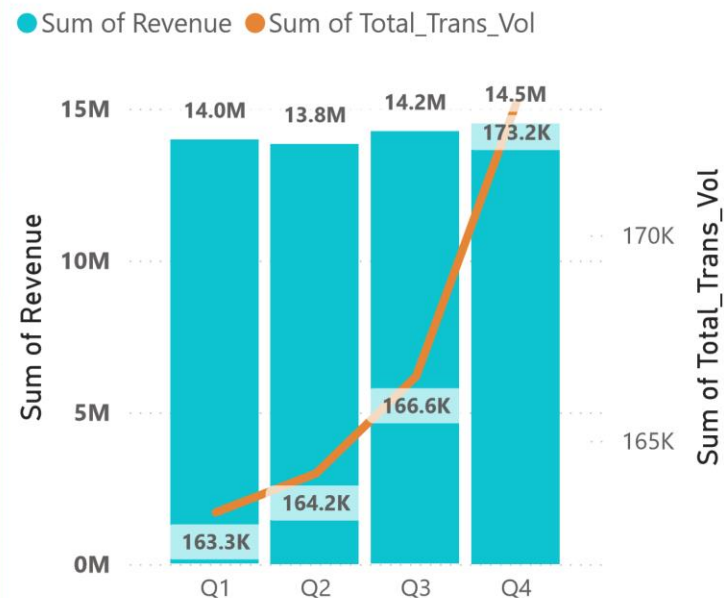
45.5M

Transaction
Count

667K

Card_Category	Sum of Revenue	Sum of Total_Trans_Amt	Sum of Interest_Earned
Blue	47188612	37840749	6614173
Silver	5659109	4647596	821923
Gold	2533682	2091362	384755
Platinum	1135608	953314	161629
Total	56517011	45533021	7982480

QTR Revenue and total trans count



F

M

Gold

Silver

Blue

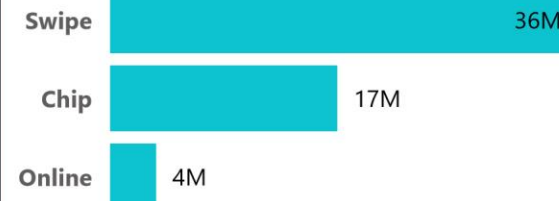
Platinum

Low

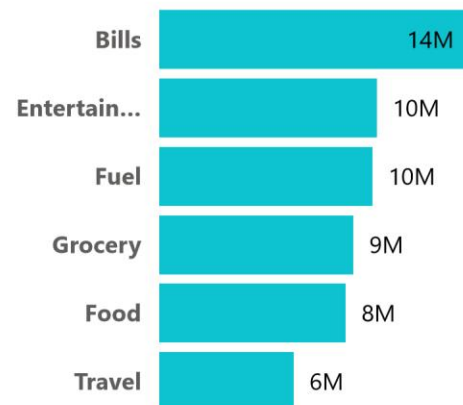
Med

High

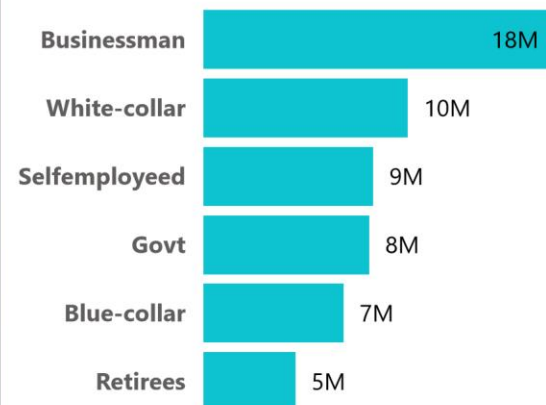
Revenue by Use-Chip



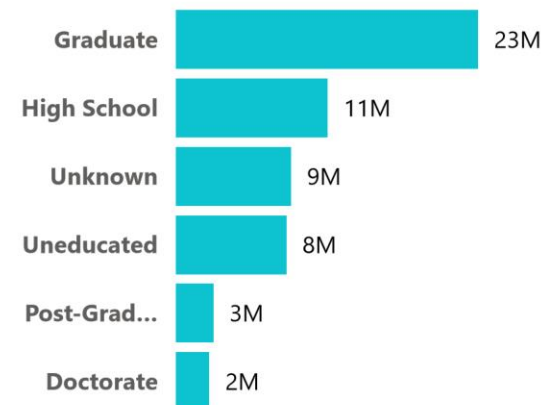
Revenue by Exp Type



Revenue by Job



Revenue by Education



Revenue by Card Category

