

Credit Card Transaction Dashboard

Revenue
55M

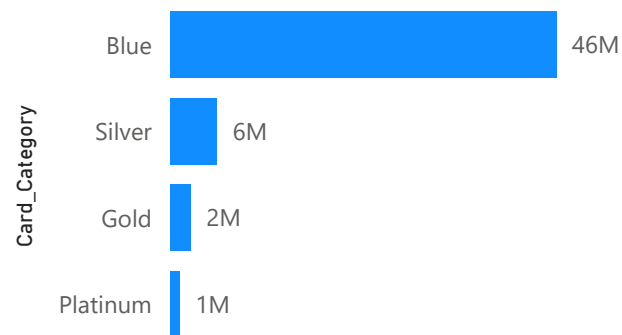
Total amount
45M

Tans Count
656K

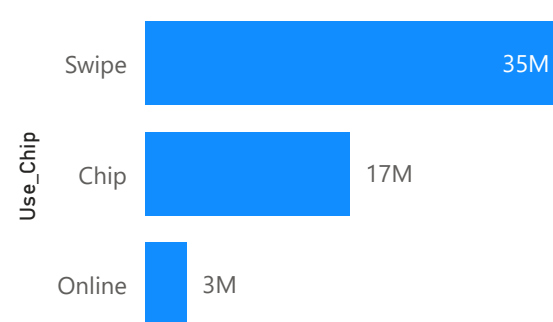
Int Earned
7.8M

Card_Category	Sum of Revenue	Sum of Total_Trans_Amt	Sum of Interest_Earned
Blue	46139398	36957875	6,495,887.74
Silver	5586332	4586746	812,081.28
Gold	2454072	2024078	373,784.16
Platinum	1135608	953314	161,629.05
Total	55315410	44522013	7,843,382.23

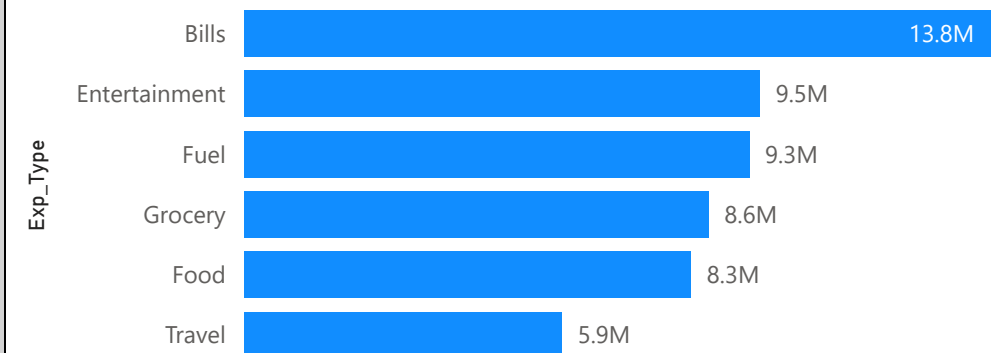
Sum of Revenue by Card_Category



Sum of Revenue by Use_Chip



Sum of Revenue by Exp_Type



Week_Start_Date

All

Q4

796.68M

Q3

734.04M

Q2

715.38M

Q1

710.63M

F

739.01M

M

739.01M

Silver

740.41M

Blue

738.99M

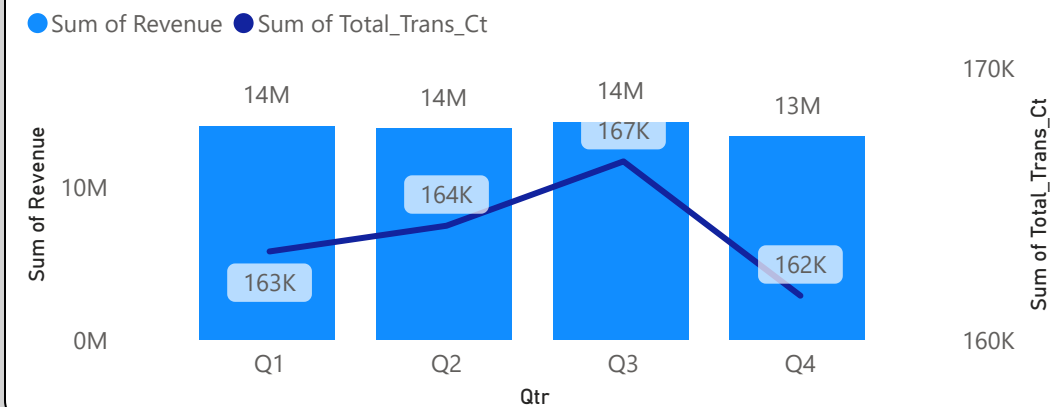
Gold

738.42M

Platinum

729.88M

QTR Revenue and Sum of Total_Trans_Ct



Credit Card Transaction Dashboard

Revenue

55M

CSS

3.49

Income

12M

Int Earned

7.8M

Week_Start_Date

All

Q4

796.68M

Q3

734.04M

Q2

715.38M

Q1

710.63M

F

739.01M

M

739.01M

Silver

740.41M

Blue

738.99M

Gold

738.42M

Platinum

729.88M

Sum of Revenue by AgeGroup and Gender

Gender

F

M



Card_Category

Sum of Revenue

Sum of Total_Trans_Amt

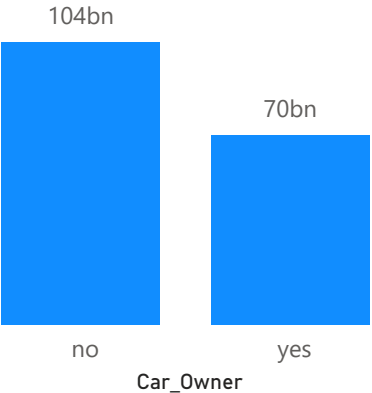
Sum of Interest_Earned

Blue	46139398	36957875	6,495,887.74
Silver	5586332	4586746	812,081.28
Gold	2454072	2024078	373,784.16
Platinum	1135608	953314	161,629.05
Total	55315410	44522013	7,843,382.23

Sum of Revenue by IncomeGroup



Sum of Client_Num by Car_Owner



Sum of Revenue by Customer_Job

