



HR ANALYTICS DASHBOARD

Human Resources

Research & Devel...

Sales

Count of Employee

1413

Attrition

210

Attrition Rate

14.9%

Avg Age

38

Avg Salary

6.7K

Avg Years

7.2

Attrition by Gender

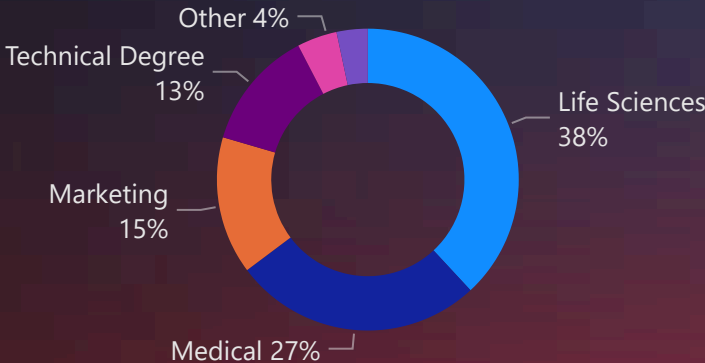
Male

127

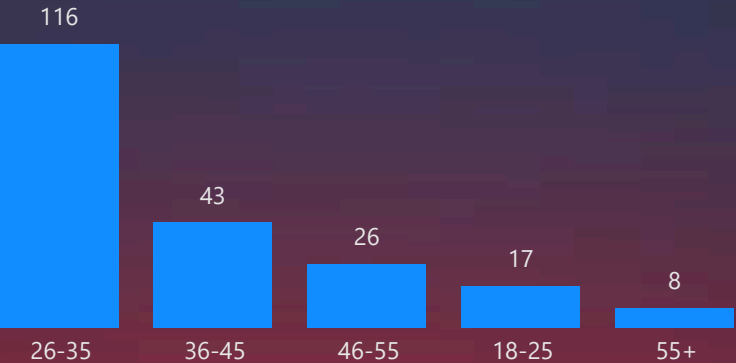
Female

65

Attrition by Education



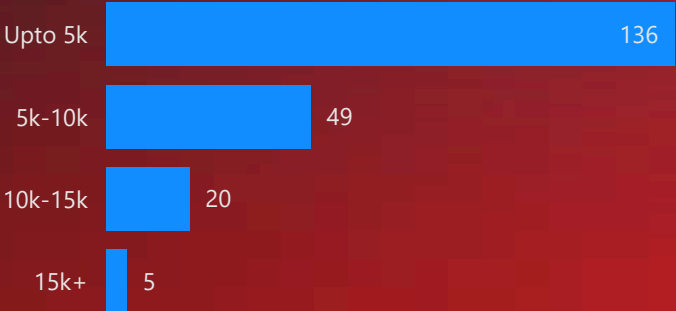
Attrition by Age



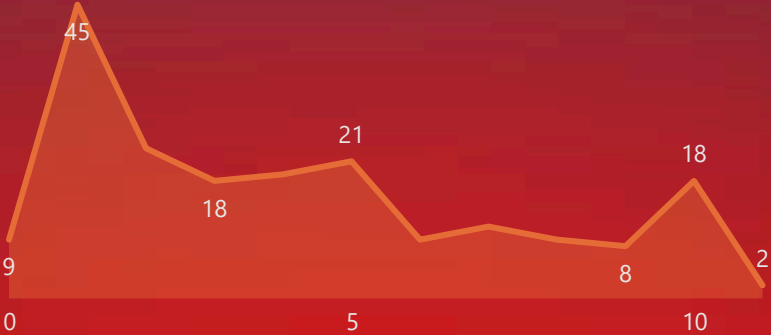
JobRole

| | 1 | 2 | 3 | 4 | Total |
|---------------------------|----|----|----|----|-------|
| Healthcare Representative | 2 | 2 | 1 | 4 | 9 |
| Human Resources | 5 | 2 | 3 | 1 | 11 |
| Laboratory Technician | 17 | 8 | 17 | 11 | 53 |
| Manager | 1 | 2 | 1 | 1 | 5 |
| Manufacturing Director | 2 | 2 | 3 | 2 | 9 |
| Research Director | 0 | 1 | 1 | 0 | 2 |
| Research Scientist | 12 | 8 | 14 | 7 | 41 |
| Sales Executive | 16 | 9 | 18 | 14 | 57 |
| Sales Representative | 6 | 5 | 7 | 5 | 23 |
| Total | 61 | 39 | 65 | 45 | 210 |

Attrition by Salary Slab



Attrition by Years At Company



Attrition by Job Role

