

GLOBAL SUPERSTORE DASHBOARD

Order Prior... Low

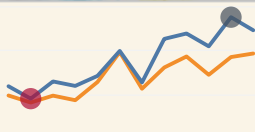
Category A... Furniture

Breakfast

Total Sales

\$ 4,292K

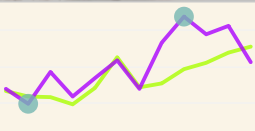
▲ 26.60%



Total Profit

\$ 500K

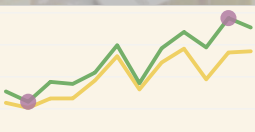
▲ 22.53%



Total QTY

# 60K

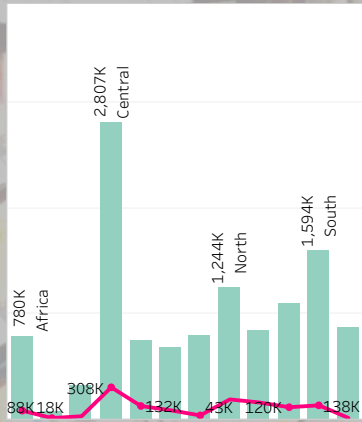
▲ 25.28%



Sales Data On Months With Priority

Sub-Catego..	Order Date											
	January	Febru..	March	April	May	June	July	August	Septe..	October	Nove..	Decem..
Accessories	328	271	56	2,798	1,805	2,588	951	6,367	3,720	1,812	6,081	3,443
Appliances	6,899	1,625	1,356	615	1,752	3,871	307	5,558	9,639	71	3,335	5,161
Art	1,134	1,102	356	331	1,012	1,994	1,025	2,803	2,055	1,596	2,217	1,632
Binders	927	597	1,987	4,028	934	1,498	832	1,156	1,711	5,720	3,679	4,766
Bookcases	4,017	1,278	1,405	1,516	7,213	7,095	3,592	12,162	10,076	4,309	13,740	8,504
Chairs	1,600	5,401	1,353	3,116	6,949	5,853	7,099	7,623	6,026	6,164	5,810	6,335
Copiers	2,001	3,794	2,538	4,346	4,501	7,579	3,740	8,261	10,460	2,537	7,534	4,087
Envelopes	267	225	173	187	210	441	311	1,430	1,015	837	1,154	1,155
Fasteners	76	366	342	389	355	664	245	569	204	322	381	430
Furnishings	1,569	118	882	515	334	1,734	1,216	2,156	1,693	646	2,959	1,426
Labels	238	66	264	281	125	387	16	297	328	449	489	222
Machines	495	724	1,315	215	1,370	5,995	190	6,441	4,555	3,069	10,660	2,742
Paper	203	349	538	749	790	742	363	781	507	1,538	1,513	1,835
Phones	4,069	2,761	2,403	4,216	2,465	7,827	7,142	9,594	5,058	4,484	9,981	3,984
Storage	2,703	1,792	2,639	3,148	4,710	5,582	2,050	3,889	8,423	6,125	6,809	3,664
Supplies	481	769	1,810	541	501	904	827	1,493	897	476	1,563	1,195
Tables	2,797	387	643	4,697	6,987	6,742	1,058	6,635	2,333	1,644	4,847	818

Sales And Profit Data On Regions



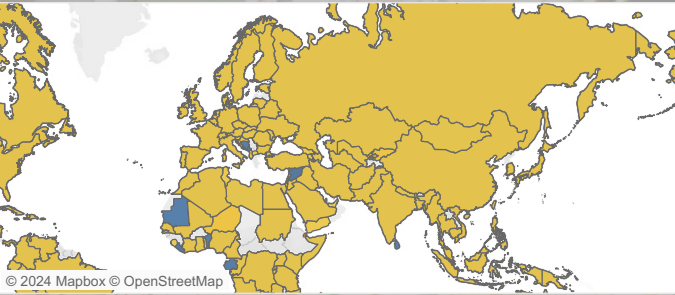
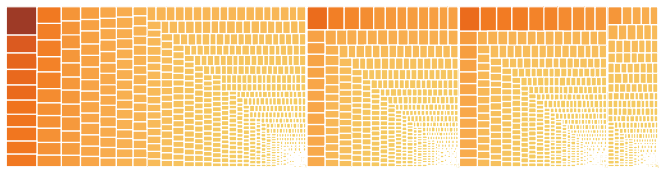
Quantity Ordered And Discount Given On Years



Year of Order Date

2011  
2012

Product Name With Shipping-Cost And Shipping Cost With Category



Profit Data On Months With Priority

Sub-Category	Order Date											
	January	Febru..	March	April	May	June	July	August	Septe..	Octob..	Nove..	Dece..
Accessories	98	-47	15	471	142	519	-37	678	1,111	351	722	761
Appliances	-226	360	408	173	220	766	99	1,266	4,308	15	868	857
Art	253	227	38	21	163	262	128	108	428	442	408	410
Binders	282	154	668	1,196	-28	212	-46	222	-337	2,050	79	597
Bookcases	1,159	396	-456	-289	1,005	885	316	2,122	1,508	344	3,720	1,501
Chairs	64	-178	6	268	504	479	469	1,441	881	1,025	277	1,213
Copiers	-10	-201	-238	594	-246	1,848	343	604	1,331	825	894	-38
Envelopes	78	86	28	4	36	57	142	87	382	121	257	329
Fasteners	-8	109	30	74	67	56	-55	129	51	136	8	93
Furnishings	191	-15	105	102	58	-121	351	232	382	-69	417	78
Labels	34	21	63	65	22	85	5	70	90	94	46	26
Machines	-35	-447	143	76	211	918	51	1,699	713	-286	-6,484	155
Paper	67	107	209	200	176	60	159	147	3	333	453	645
Phones	1,086	110	170	460	-111	997	2,288	67	625	213	1,453	294
Storage	708	-139	-231	-277	362	436	179	42	-22	932	785	358
Supplies	88	134	-188	-51	55	-75	-11	203	-26	34	-67	142
Tables	0	-186	11	-1,147	347	-1,739	338	-988	350	-402	-194	118