

Superstore sales - USA

5900
Total Sales

\$1.57M
Total Revenue

\$175.26K
Total Profit

Select Region

All

Select State

All

Select City

All

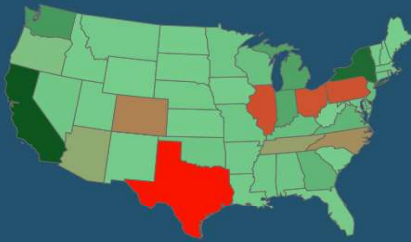
Select Category

All

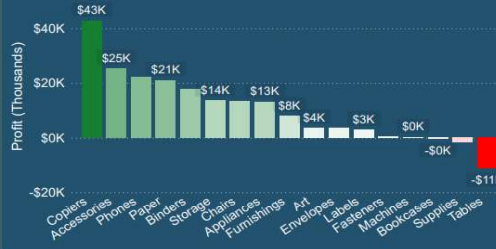
Select Sub-Category

All

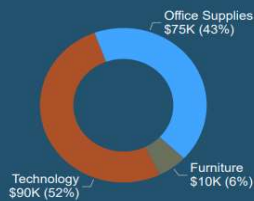
Profit and Revenue by State



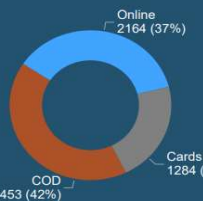
Total Profit by Category and Sub-Category



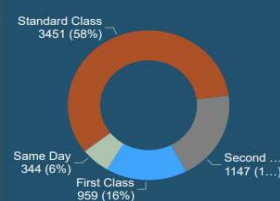
Total Profit by Category



Total Orders by Payment Mode



Total Orders by Ship Mode



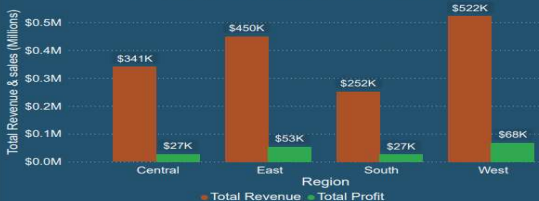
Select Date Range

From 1/5/2019 To 1/5/2021

Profit by Consumer segment

Consumer	Corporate
\$81.34K	\$57.81K
	Home Office
	\$36.12K

Total Revenue & Profit by Region, State & City



Timeline of Total Revenue & Profit



Help Q&A understand people better by adding synonyms.

Add synonyms now

Ask a question about your data

Try one of these to get started

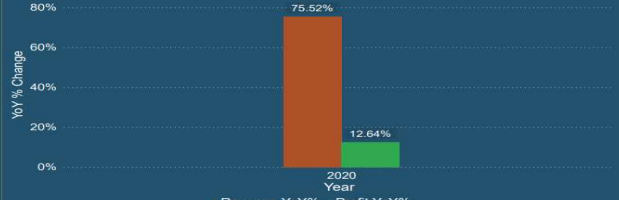
what is the profit YoY% by category

what is the profit YoY% by sub-category

top superstore sale cities by profit YoY%

top superstore sale states by profit YoY%

Year on Year % change in Profit and Revenue



SuperStore Sales Forecast- 15 Days Forecast

Sales Forecast- 15 Days



Sales Forecast- 15 Days



Sales by States

