

HR Analysis - Presence Dashboard

Apr 22

May 22

Jun 22

91.83%

10.00

1.10

Presence %

WFH %

SL %

Employee Name

Presence %

WFH %

SL %

Aditya Walls	93.33%	7.14	0.00
Adriel Pace	98.21%	5.45	0.00
Adyson Moyer	98.21%	10.91	0.00
Alexander Davenport	100.00%	100.00	0.00
Alyson Huber	100.00%	0.00	0.00
Ana Little	76.36%	0.00	1.82
Andrew Cummings	95.24%	40.00	0.00
April Ayers	96.43%	0.00	1.79
Athena Rios	90.00%	7.41	0.00
Ayanna Atkins	58.93%	9.09	10.71
Bo Cordova	83.93%	23.40	1.79
Total	91.83%	10.00	1.10

Employee Name

01 April 2022

04 April 2022

05

Aditya Walls
Adriel Pace
Adyson Moyer
Alexander Davenport
Alyson Huber
Ana Little
Andrew Cummings
April Ayers
Athena Rios

P

P

P

P

P

P

P

P

HPI

P

P

P

P

P

P

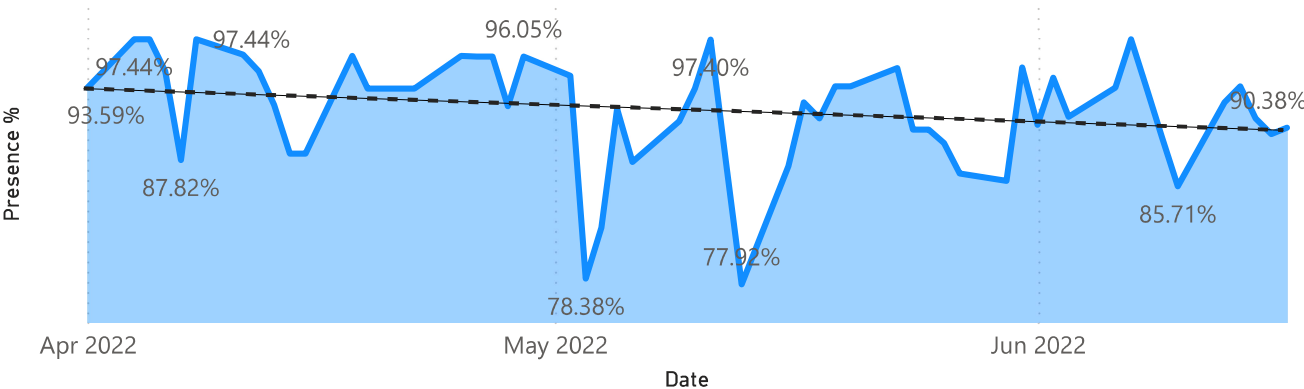
Total

HML

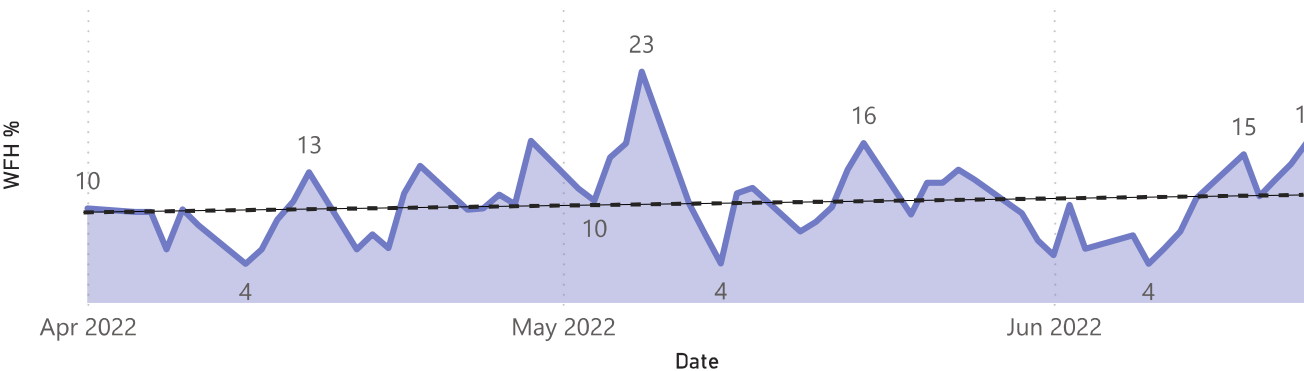
HPL

HP

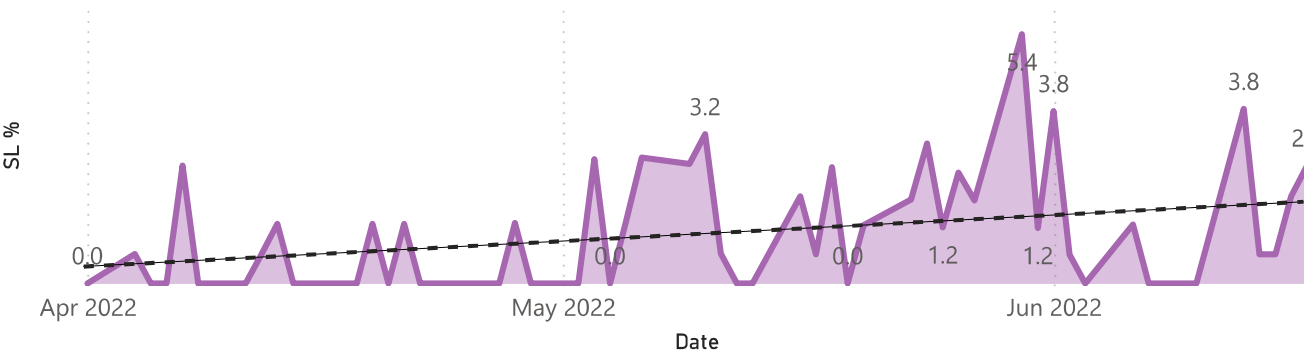
Presence % by Date



WFH % by Date



SL % by Date



day Presence %

Wed 92.11%

Tue 93.03%

Thu 90.72%

Mon 93.21%

Fri 90.19%

Total 91.83%

day WFH %

Wed 8.43

Tue 8.11

Thu 11.51

Mon 8.77

Fri 13.01

Total 10.00

day SL %

Wed 0.93

Tue 1.22

Thu 1.05

Mon 1.62

Fri 0.70

Total 1.10

HR Analysis - Presence Dashboard

Apr 22

May 22

Jun 22

01-04-2022

17-06-2022

94.05%

Presence %

9.08

WFH %

0.43

SL %

Employee Name

Presence %

WFH %

SL %

Adriel Pace	100.00%	0.00	0.00
Adyson Moyer	100.00%	4.76	0.00
Ana Little	71.43%	0.00	4.76
Andrew Cummings	95.24%	40.00	0.00
April Ayers	95.24%	0.00	0.00
Ayanna Atkins	95.24%	5.00	0.00
Bo Cordova	66.67%	21.43	0.00
Boston Morse	100.00%	0.00	0.00
Briley Orr	100.00%	4.76	0.00
Cason David	95.24%	5.00	2.38
Cavlee Meadows	90.48%	15.79	0.00
Total	94.05%	9.08	0.43

Employee Name

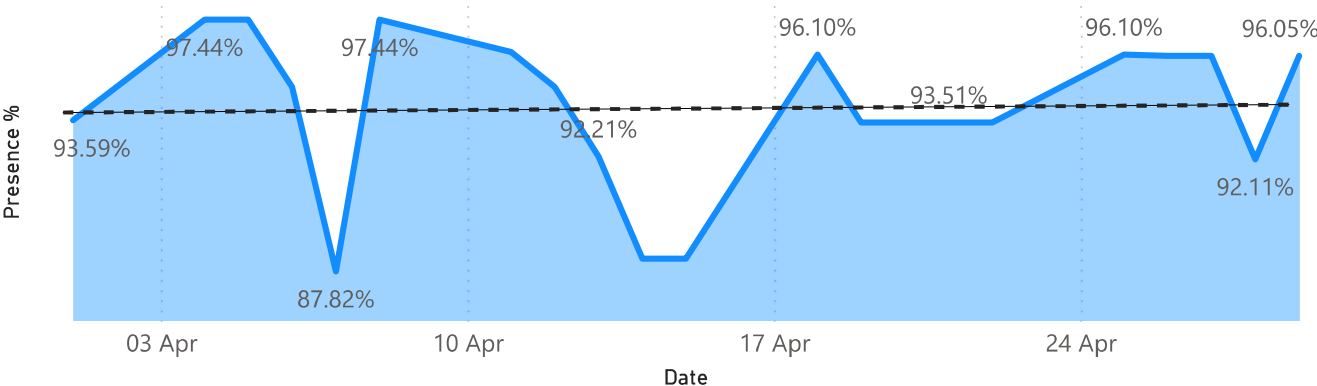
01 April 2022

04 April 2022

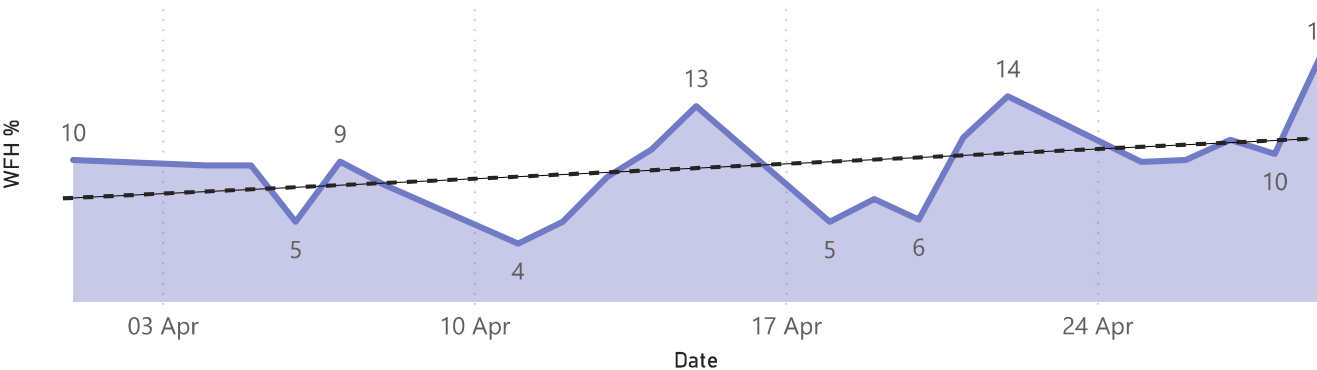
05 April 2022

Adriel Pace	P	P	P
Adyson Moyer	P	P	P
Ana Little	P	P	HPL
Andrew Cummings	P	P	P
April Ayers	P	P	P
Ayanna Atkins	WFH	P	P
Bo Cordova	P	P	P
Boston Morse	P	P	P
Briley Orr	P	P	P
Total	HML	HPL	HPI

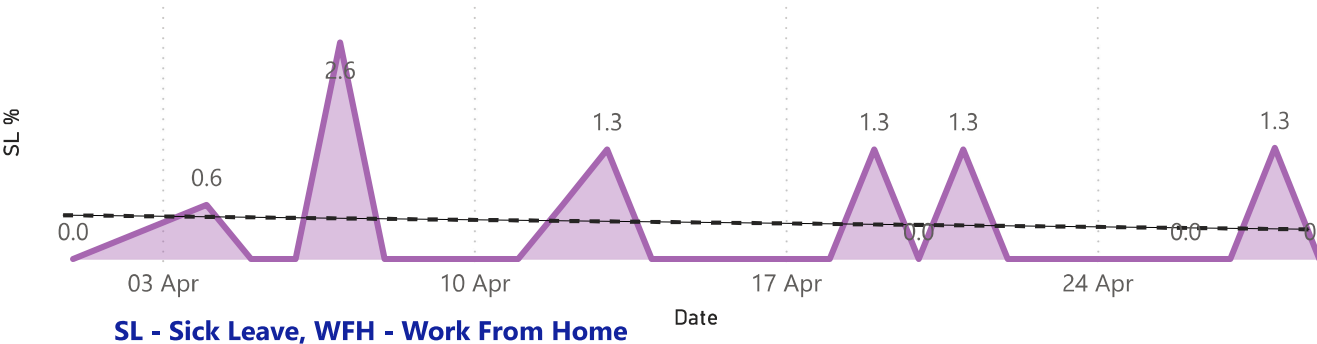
Presence % by Date



WFH % by Date



SL % by Date



SL - Sick Leave, WFH - Work From Home

day Presence %

Wed	94.16%
Tue	95.47%
Thu	90.42%
Mon	96.46%
Fri	93.78%
Total	94.05%

day WFH %

Wed	7.59
Tue	7.80
Thu	10.23
Mon	7.00
Fri	12.15
Total	9.08

day SL %

Wed	0.32
Tue	0.49
Thu	1.30
Mon	0.16
Fri	0.00
Total	0.43

HR Analysis - Presence Dashboard

Apr 22

May 22

Jun 22

01-04-2022

17-06-2022

89.75%

11.23

1.68

Presence %

WFH %

SL %

Employee Name

Presence %

WFH %

SL %

Aditya Walls 88.24% 13.33 0.00

Adriel Pace 95.45% 9.52 0.00

Adyson Moyer 95.45% 23.81 0.00

Ana Little 86.36% 0.00 0.00

April Ayers 95.45% 0.00 4.55

Athena Rios 94.12% 6.25 0.00

Ayanna Atkins 59.09% 15.38 22.73

Bo Cordova 95.45% 14.29 0.00

Boston Morse 90.91% 0.00 0.00

Briley Orr 86.36% 10.53 0.00

Cason David 95.45% 0.00 0.00

Total 89.75% 11.23 1.68

Employee Name

02 May 2022

03 May 2022

04 May 2022

Aditya Walls

Adriel Pace

Adyson Moyer

Ana Little

April Ayers

Athena Rios

Ayanna Atkins

Bo Cordova

Boston Morse

Total

P

P

P

P

P

P

P

P

HPL

P

P

P

P

P

P

P

P

FFL

P

P

PL

P

P

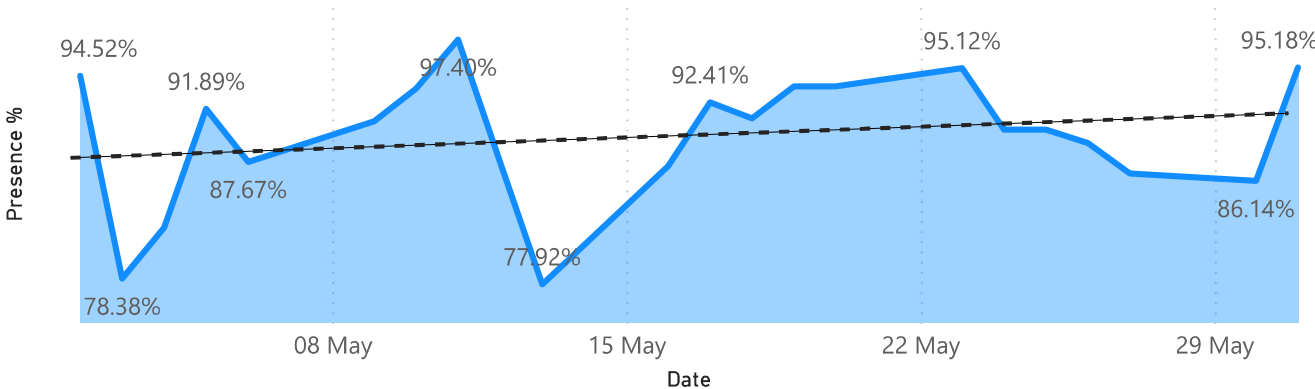
P

P

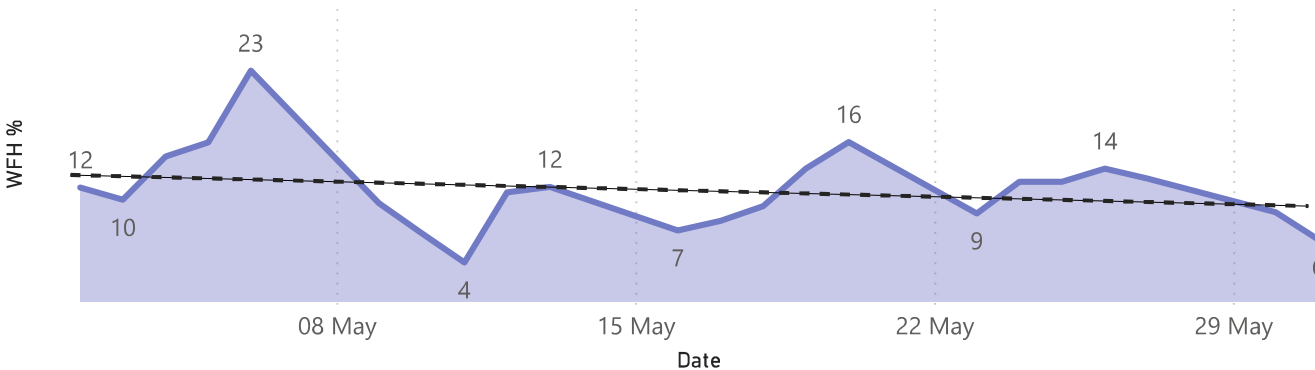
P

HPL


Presence % by Date



WFH % by Date



SL % by Date



SL - Sick Leave, WFH - Work From Home

day Presence %

Wed 90.38%

Tue 90.13%

Thu 90.58%

Mon 90.74%

Fri 86.54%

Total 89.75%

day WFH %

Wed 9.93

Tue 8.71

Thu 13.58

Mon 9.37

Fri 15.93

Total 11.23

day SL %

Wed 1.12

Tue 2.15

Thu 0.96

Mon 2.41

Fri 1.44

Total 1.68

HR Analysis - Presence Dashboard

Apr 22

May 22

Jun 22

01-04-2022

17-06-2022

91.82%

9.44

1.18

Presence %

WFH %

SL %

Employee Name

Presence %

WFH %

SL %

Aditya Walls	100.00%	0.00	0.00
Adriel Pace	100.00%	7.69	0.00
Adyson Moyer	100.00%	0.00	0.00
Alexander Davenport	100.00%	100.00	0.00
Alyson Huber	100.00%	0.00	0.00
Ana Little	66.67%	0.00	0.00
April Ayers	100.00%	0.00	0.00
Athena Rios	84.62%	9.09	0.00
Ayanna Atkins	0.00%	0.00	7.69
Bo Cordova	92.31%	41.67	7.69
Boston Morse	100.00%	0.00	0.00
Total	91.82%	9.44	1.18

Employee Name

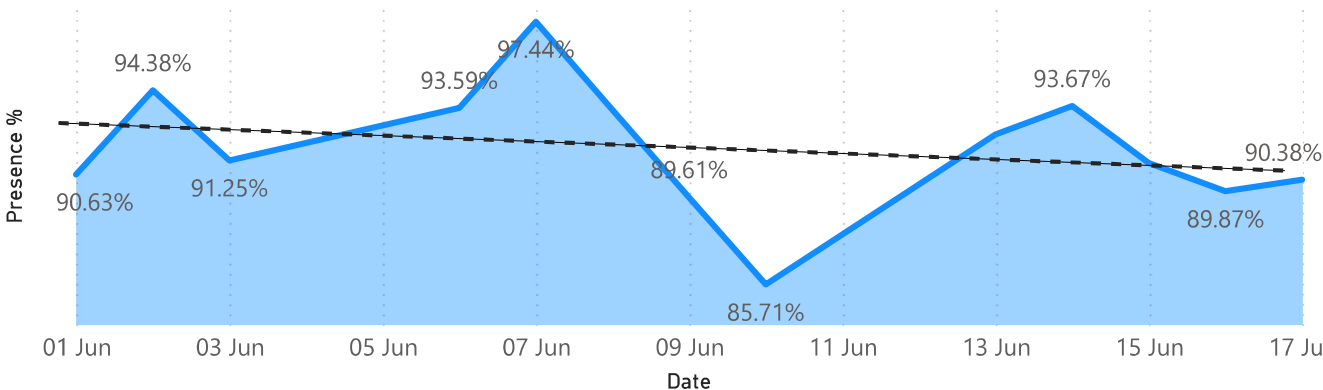
01 June 2022

02 June 2022

03 June 2022

Aditya Walls	P	P	P
Adriel Pace	P	P	P
Adyson Moyer	P	P	P
Alexander Davenport	WFH	WFH	WFH
Alyson Huber	P	P	P
Ana Little	PL	P	P
April Ayers	P	P	P
Athena Rios	P	P	P
Ayanna Atkins	HSL	HSL	HLV
Total	HSL	HLWP	BL

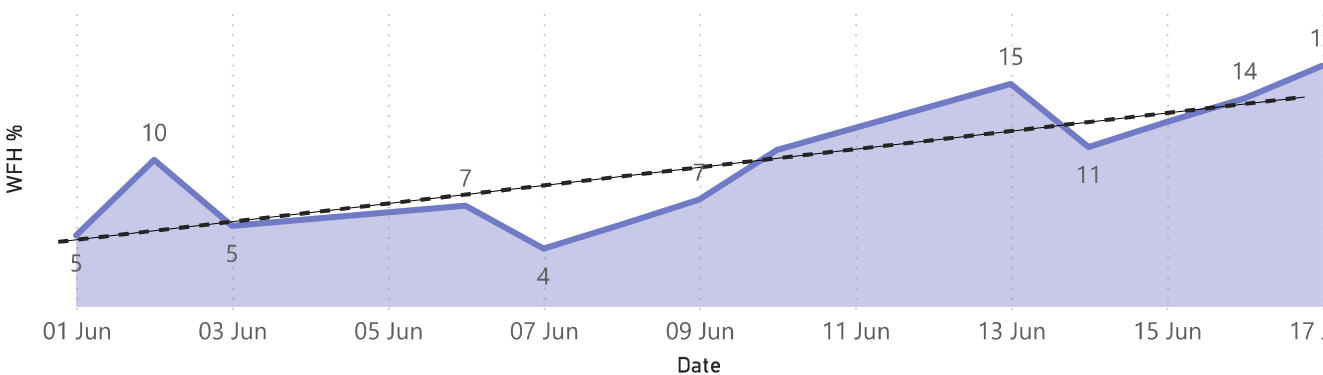
Presence % by Date



day Presence %

Wed	91.74%
Tue	95.54%
Thu	91.31%
Mon	92.99%
Fri	89.15%
Total	91.82%

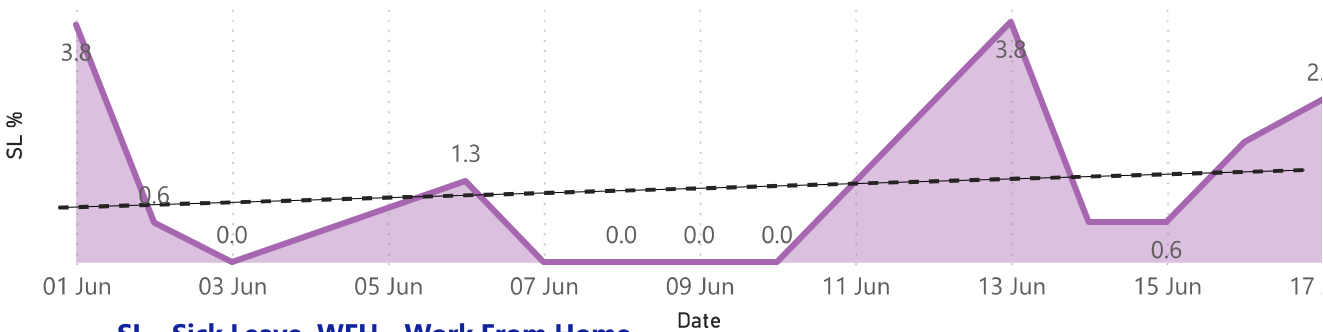
WFH % by Date



day WFH %

Wed	7.62
Tue	7.33
Thu	10.44
Mon	10.96
Fri	10.74
Total	9.44

SL % by Date



day SL %

Wed	1.48
Tue	0.32
Thu	0.85
Mon	2.55
Fri	0.85
Total	1.18

SL - Sick Leave, WFH - Work From Home