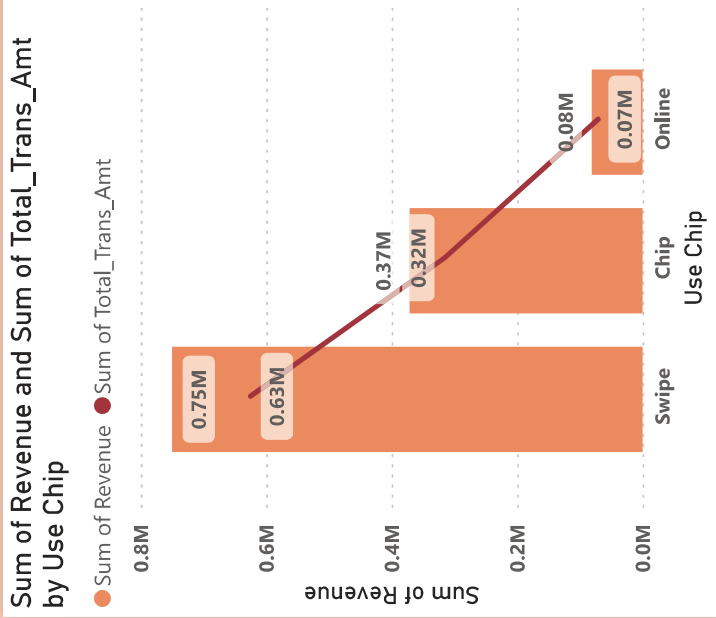
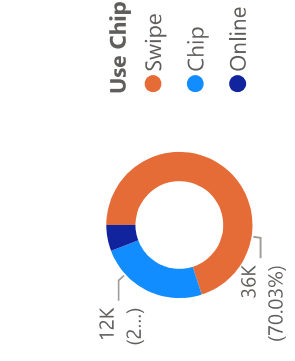


Credit Card Transaction Reports

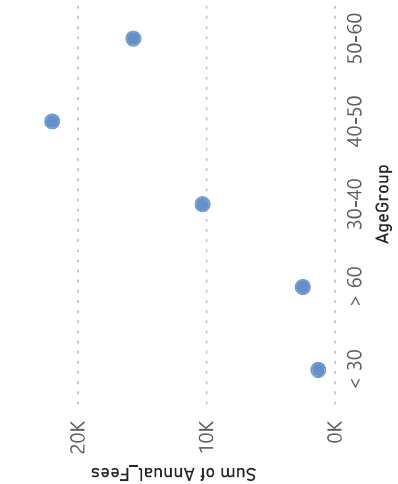
AgeGroup	Card_Category	Sum of Revenue	Sum of Total_Trans_Amt	Sum of Interest_Earned
< 30	Blue	12670	9537.0	2,068.45
> 60	Blue	31201	24403.0	4,357.67
30-40	Blue	227003	187376.0	30,176.76
40-50	Blue	409324	342748.0	45,535.97
50-60	Blue	369016	318810.0	36,146.03
30-40	Gold	18047	15476.0	2,476.16
50-60	Gold	61563	51808.0	8,494.84
< 30	Silver	2335	1756.0	403.88
30-40	Silver	16525	13236.0	2,588.54
40-50	Silver	40159	34335.0	4,924.10
50-60	Silver	13758	11523.0	1,925.18
Total		1201601	1011008.0	1,39,097.58



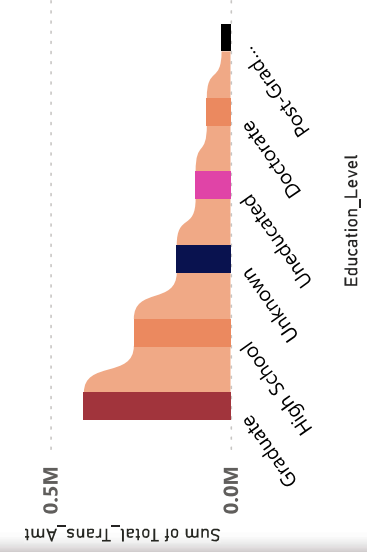
Sum of Annual_Fees by Use Chip



Sum of Annual_Fees by AgeGroup



Sum of Total_Trans_Amt by Education_Level



Count of AgeGroup by Use Chip and Gender

