

Credit Card Transaction Report

Revenue

56.5M

Total Amounts

45.5M

Total Interest

8.0M

Count

667.2K

Q4

Q3

Q2

Q1

F

M

Week_Start_Date

All

Gold

Silver

Blue

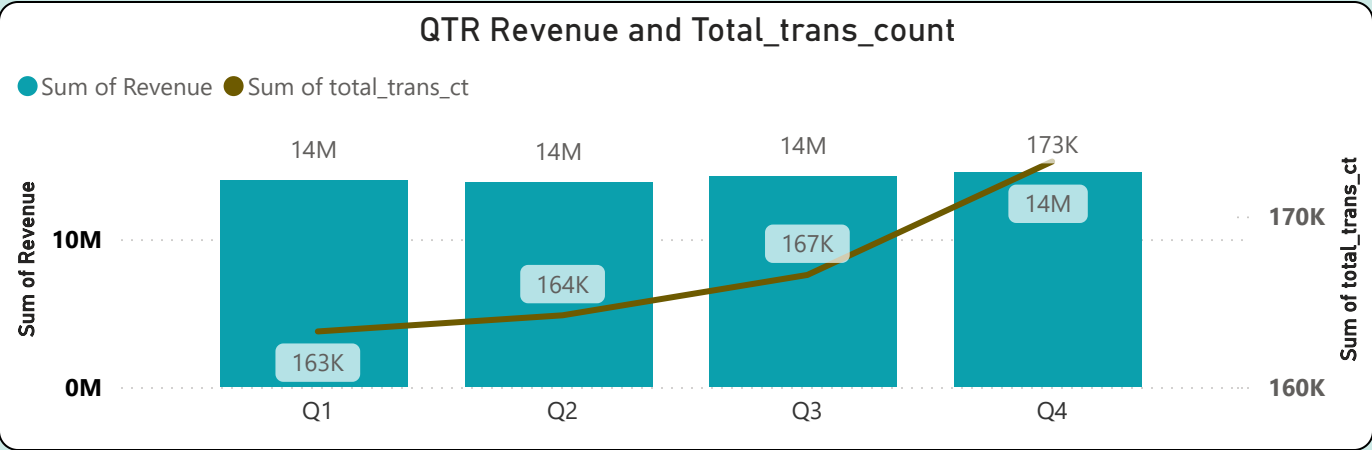
Platinum

Low

Medium

High

card_category	Sum of Revenue	Sum of total_trans_amt	Sum of interest_earned
Blue	47188612	37840749	6614173
Gold	2533682	2091362	384755
Platinum	1135608	953314	161629
Silver	5659109	4647596	821923
Total	56517011	45533021	7982480



Revenue by Education level

Education level	Revenue (M)
Graduate	23M
High school	11M
Unknown	9M
Uneducated	8M
Postgraduate	3M
Doctorate	2M

Revenue by exp_type

exp_type	Revenue (M)
Bills	14M
Entertainment	10M
Fuel	10M
Grocery	9M
Food	8M
Travel	6M

Revenue by Use Chip

Use Chip	Revenue (M)
Swipe	36M
Chip	17M
Online	4M

Revenue by Card category

Card category	Revenue (M)
Blue	47M
Silver	6M
Gold	3M
Platinum	1M

Revenue by Customer Job

Customer Job	Revenue (M)
Business	18M
White-collar	10M
Self-employed	9M
Govt	8M
Blue-collar	7M
Retirees	5M

Credit Card Customer Report

Revenue

57M

Sum of Income

588M

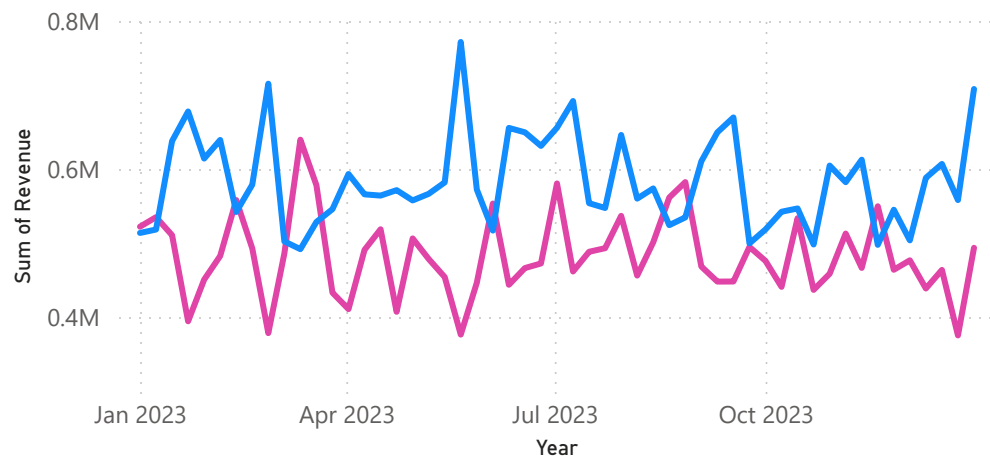
Total Interest

8M


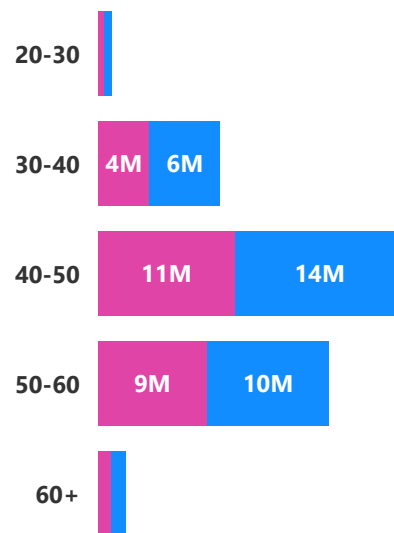
CSS

3.19

Revenue by Week



Revenue by Age Group



Week_Start_Date

All

Swipe

Online

Chip

Gold

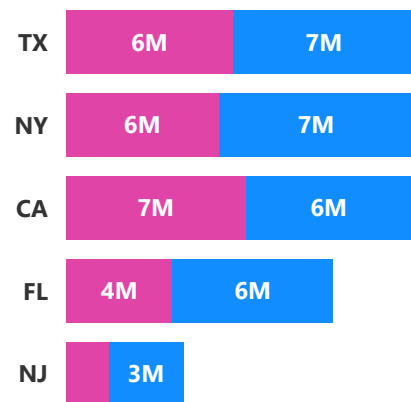
Silver

Blue

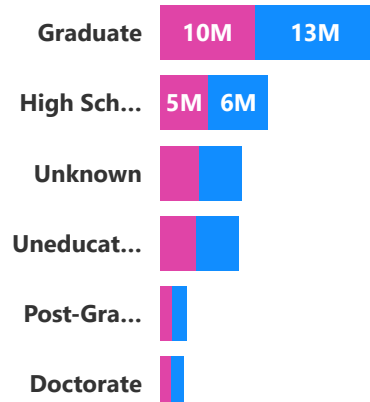
Platinum

customer_job	Sum of Revenue	Sum of interest_earned	Sum of income
Blue-collar	7040606	967751	73516911
Businessman	17697472	2584604	190350431
Govt	8335534	1182231	90834727
Retirees	4617448	641692	49619308
Selfemployeed	8542826	1141510	77659931
White-collar	10283124	1464691	105618475
Total	56517011	7982480	587599783

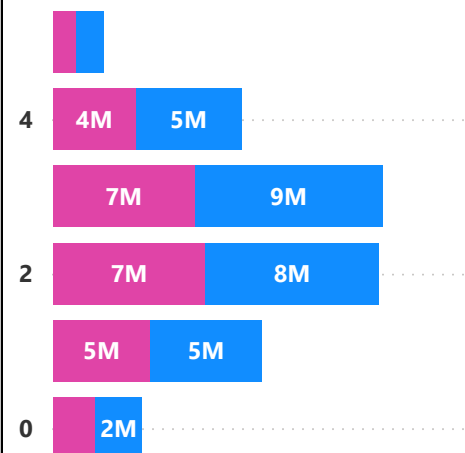
Revenue by Top 5 State



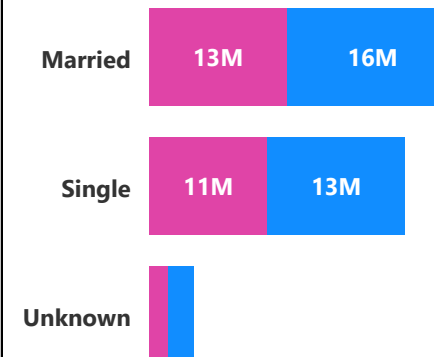
Revenue by Education



Revenue by Dependent Count



Revenue by Marital Status



Revenue by Income

