

HR ANALYTICS DASHBOARD

Human Resources

Research &
Development

Sales

Attrition by
Gender

Count of Employee

1416

Attrition

229

Attrition Rate

16.2%

Avg Salary

37

Avg Age

6.5K

Avg Years

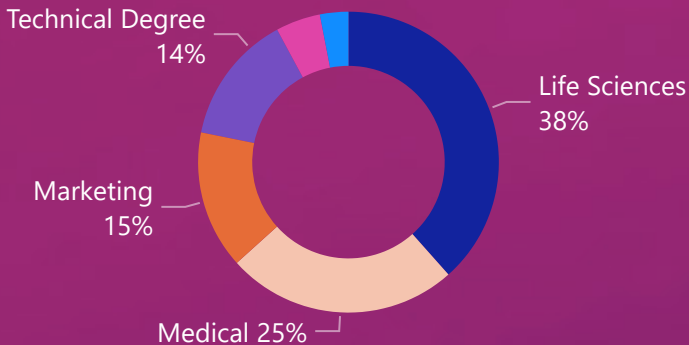
7.0

Male

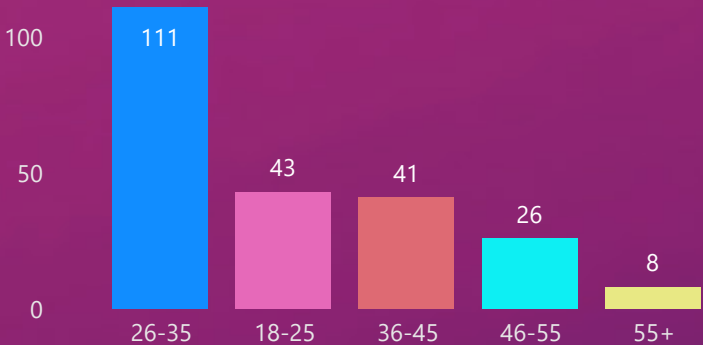
136

Female

Attrition by Education

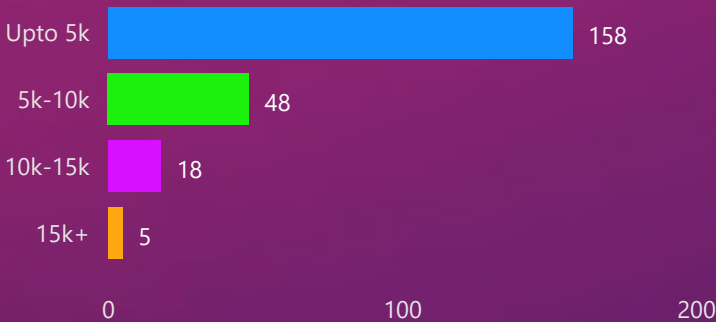


Attrition by Age

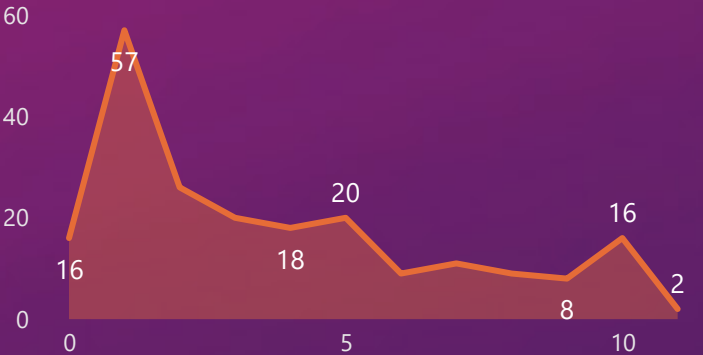


JobRole	1	2	3	4	Total
Sales Representative	7	10	9	7	33
Sales Executive	16	9	18	12	55
Research Scientist	11	10	14	9	44
Research Director	0	1	1	0	2
Manufacturing Director	2	2	3	2	9
Manager	1	2	1	1	5
Laboratory Technician	18	8	21	13	60
Human Resources	5	2	3	2	12
Healthcare Representative	2	2	1	4	9
Total	62	46	71	50	229

Attrition by Salary Slab



Attrition by Years At Company



Attrition by job role

