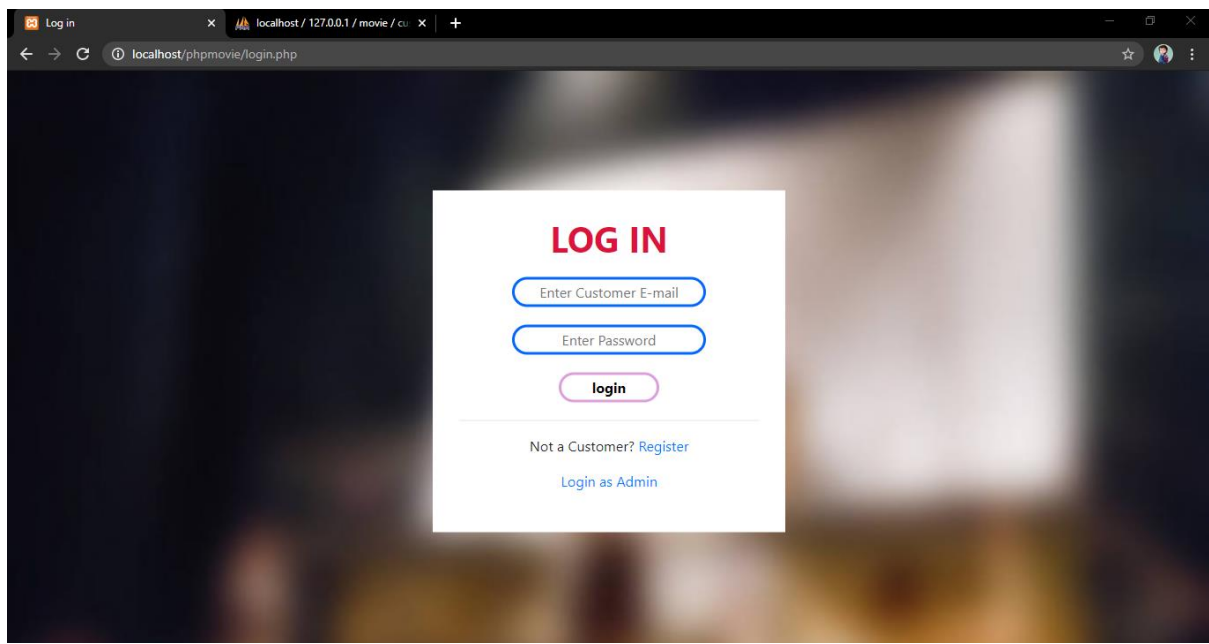


## CUSTOMER LOGIN PAGE:



A screenshot of a web browser displaying the login page. The browser's address bar shows 'localhost/phpmovie/login.php'. The page features a central white login form with a blurred background image of a person. The form has a title 'LOG IN' in red, followed by input fields for 'Enter Customer E-mail' and 'Enter Password', and a 'login' button. Below the form, there are links for 'Register' and 'Login as Admin'.

Log in

localhost / 127.0.0.1 / movie / cu

localhost/phpmovie/login.php

### LOG IN

Enter Customer E-mail

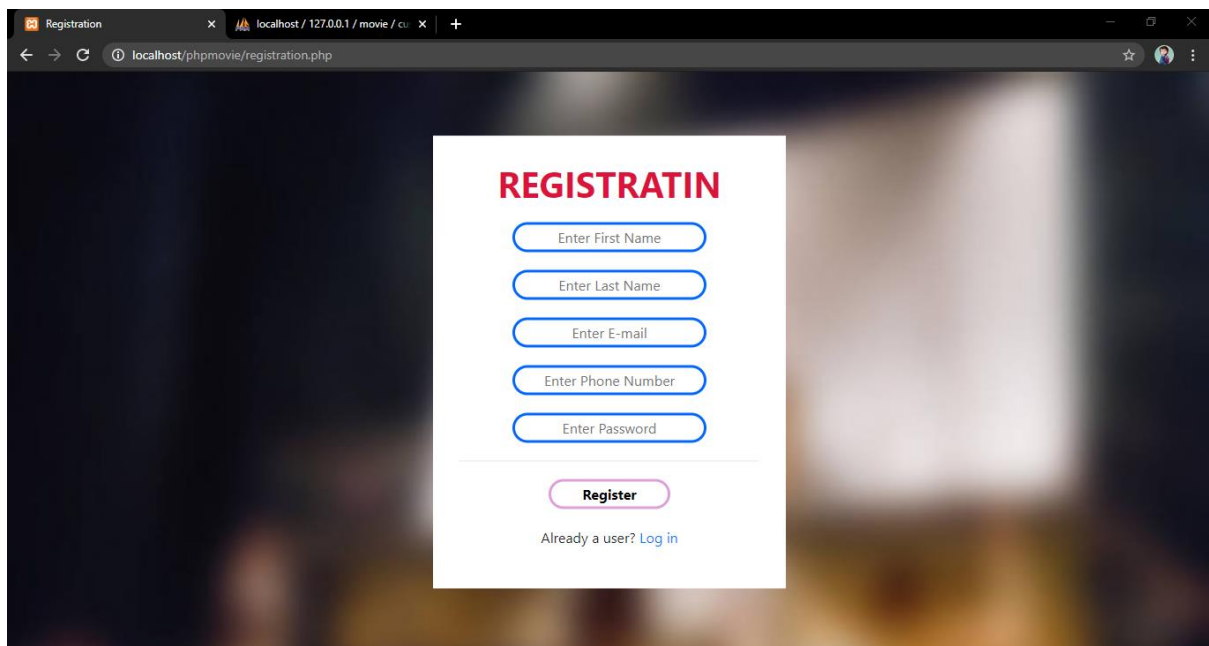
Enter Password

login

Not a Customer? [Register](#)

[Login as Admin](#)

## CUSTOMER REGISTRATION PAGE:



A screenshot of a web browser displaying the registration page. The browser's address bar shows 'localhost/phpmovie/registration.php'. The page features a central white registration form with a blurred background image of a person. The form has a title 'REGISTRATIN' in red, followed by input fields for 'Enter First Name', 'Enter Last Name', 'Enter E-mail', 'Enter Phone Number', and 'Enter Password', and a 'Register' button. Below the form, there is a link for 'Log in'.

Registration

localhost / 127.0.0.1 / movie / cu

localhost/phpmovie/registration.php

### REGISTRATIN

Enter First Name

Enter Last Name

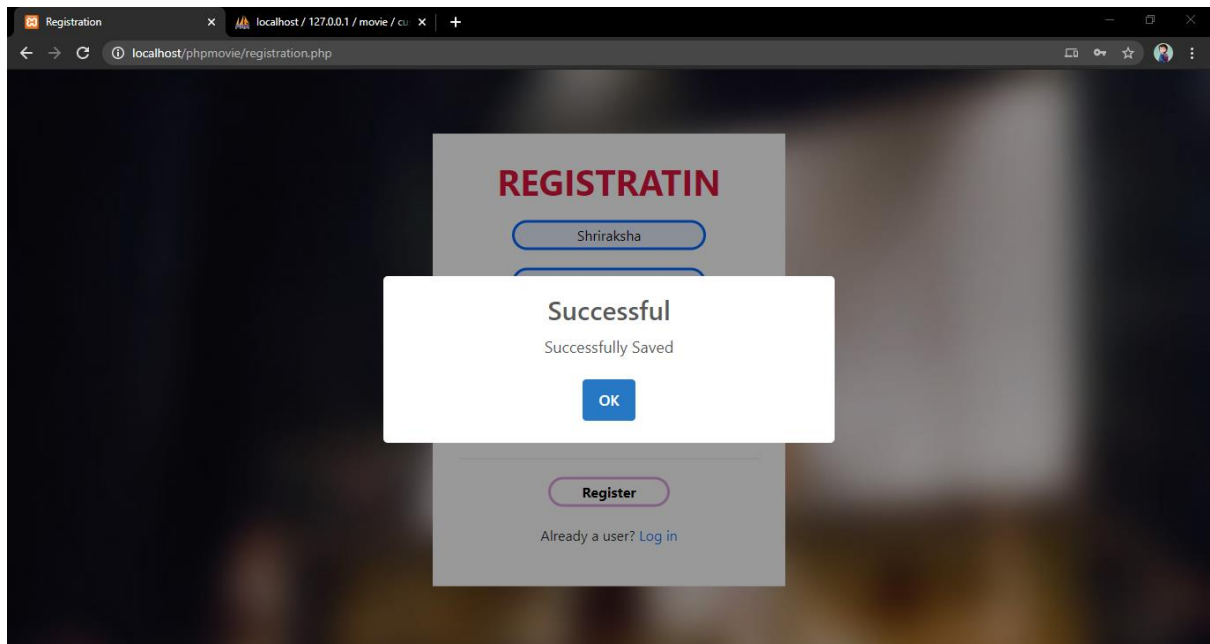
Enter E-mail

Enter Phone Number

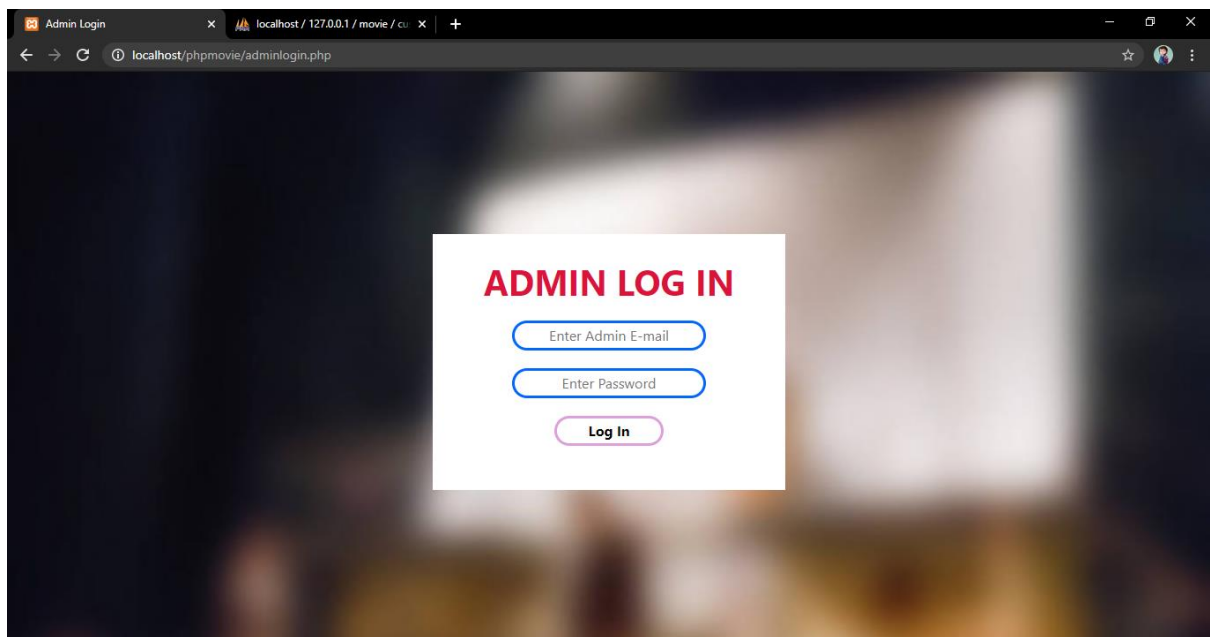
Enter Password

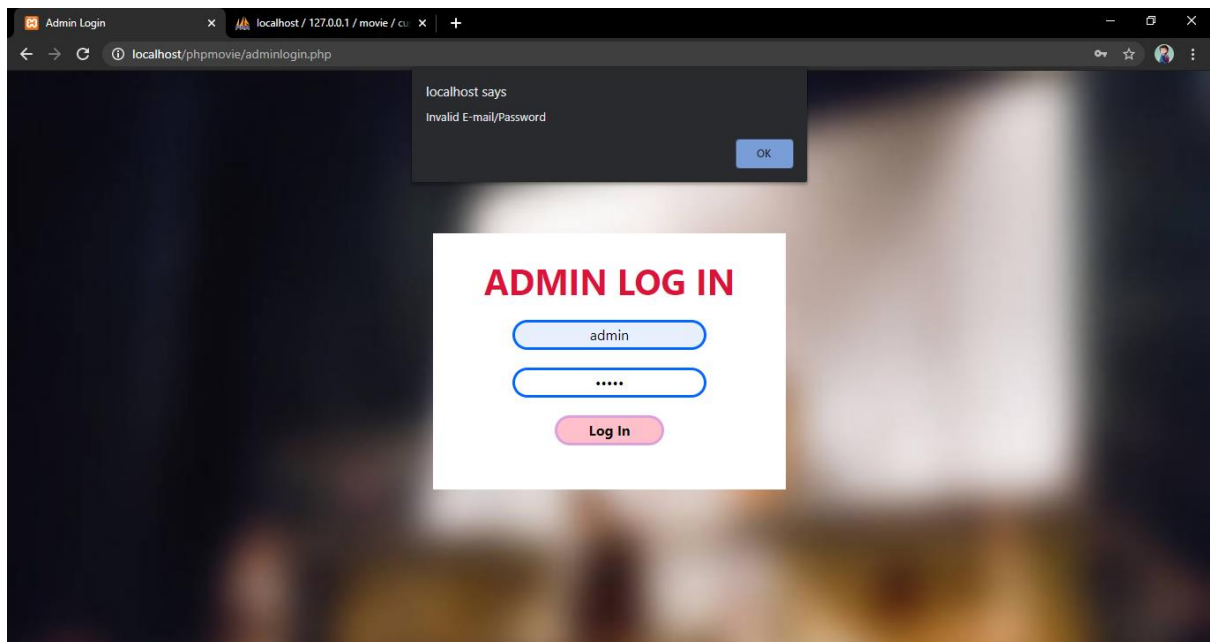
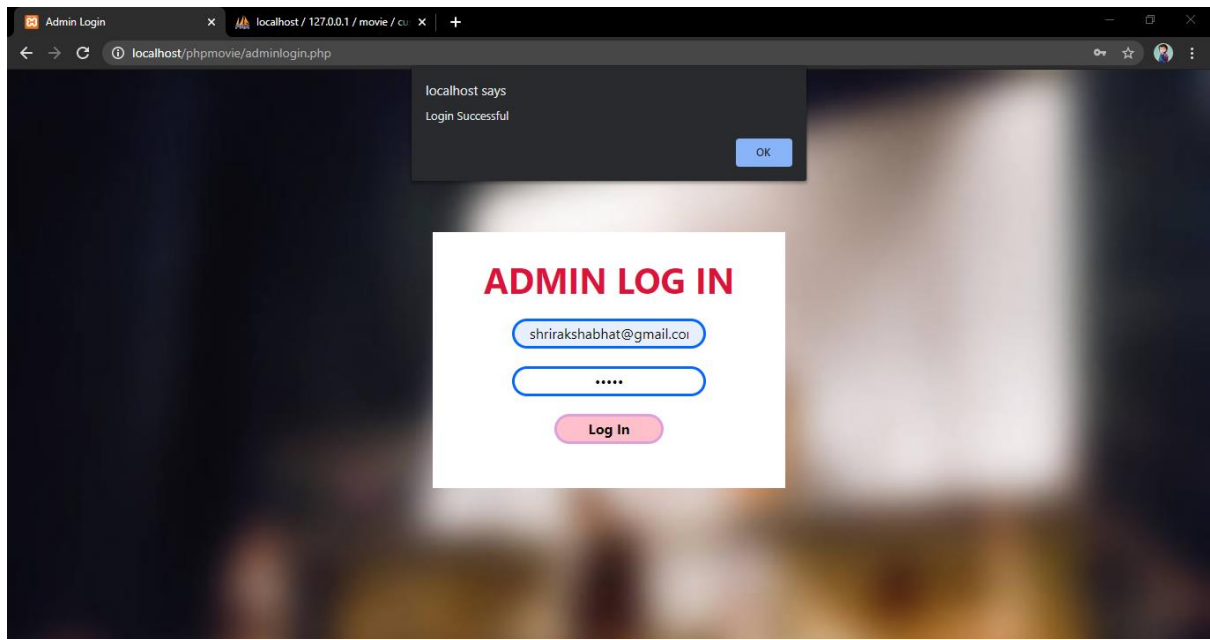
Register

Already a user? [Log in](#)

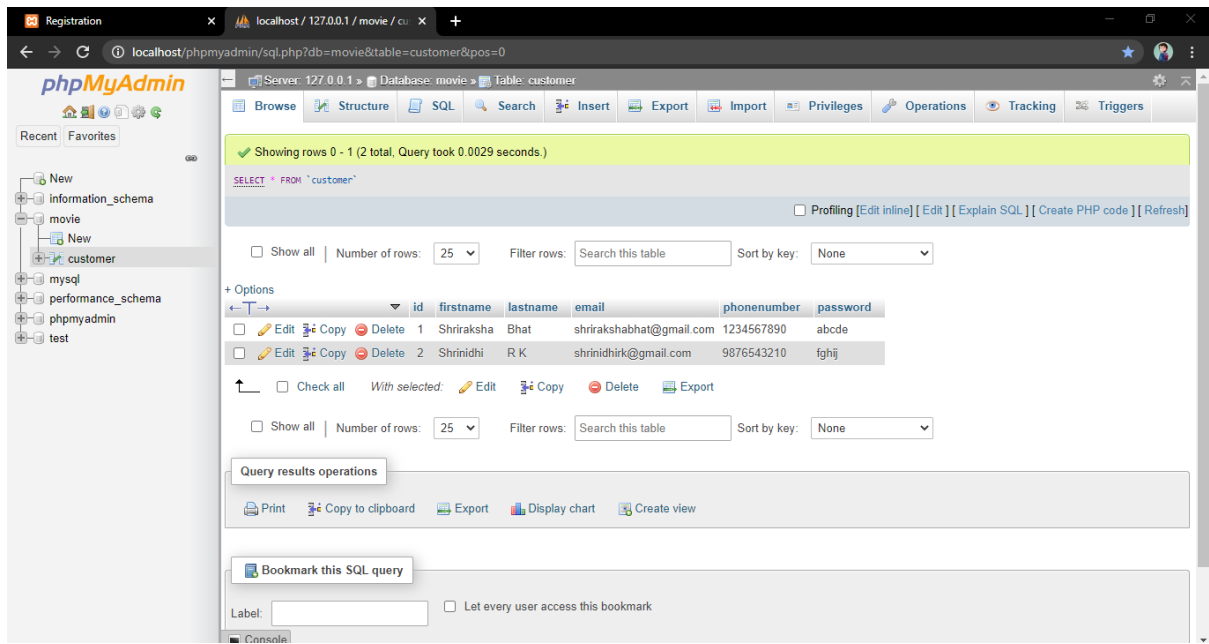


### ADMIN LOGIN PAGE:





## DATABASE:



The screenshot displays the phpMyAdmin web interface. The browser address bar shows the URL: `localhost/phpmyadmin/sql.php?db=movie&table=customer&pos=0`. The interface is divided into several sections:

- Left Sidebar:** Contains a tree view of the database structure. The 'movie' database is selected, and the 'customer' table is highlighted.
- Top Navigation Bar:** Includes tabs for 'Browse', 'Structure', 'SQL', 'Search', 'Insert', 'Export', 'Import', 'Privileges', 'Operations', 'Tracking', and 'Triggers'.
- Main Content Area:**
  - A green status bar indicates: "Showing rows 0 - 1 (2 total, Query took 0.0029 seconds)".
  - A SQL query is displayed: `SELECT * FROM `customer``. Below it are links for 'Profiling', 'Edit inline', 'Edit', 'Explain SQL', 'Create PHP code', and 'Refresh'.
  - Filter and sorting options: 'Show all', 'Number of rows: 25', 'Filter rows: Search this table', and 'Sort by key: None'.
  - A table of results with columns: `id`, `firstname`, `lastname`, `email`, `phononumber`, and `password`.

	id	firstname	lastname	email	phononumber	password
<input type="checkbox"/>	1	Shriraksha	Bhat	shrirakshabhat@gmail.com	1234567890	abcde
<input type="checkbox"/>	2	Shrinidhi	R K	shrinidhirk@gmail.com	9876543210	fghij
  - Below the table are options: 'Check all', 'With selected: Edit', 'Copy', 'Delete', and 'Export'.
  - Another set of filter and sorting options is present.
  - A 'Query results operations' section includes links for 'Print', 'Copy to clipboard', 'Export', 'Display chart', and 'Create view'.
  - A 'Bookmark this SQL query' section with a 'Label' input field and a checkbox 'Let every user access this bookmark'.
  - A 'Console' tab is visible at the bottom.