

18

Total

3

Hired

--

Declined

7

Rejected

8

In Discussion

--

Offers Pending

4

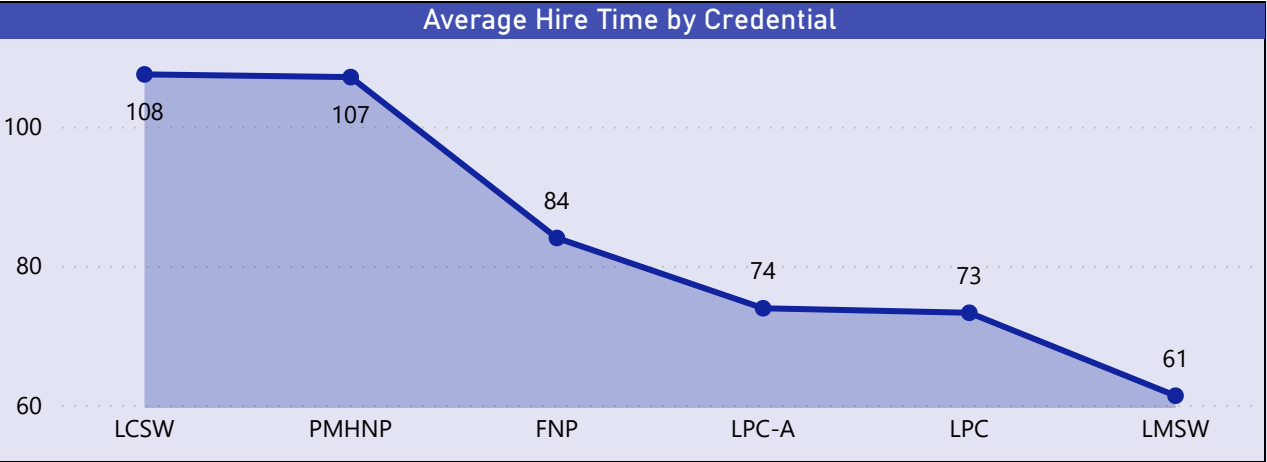
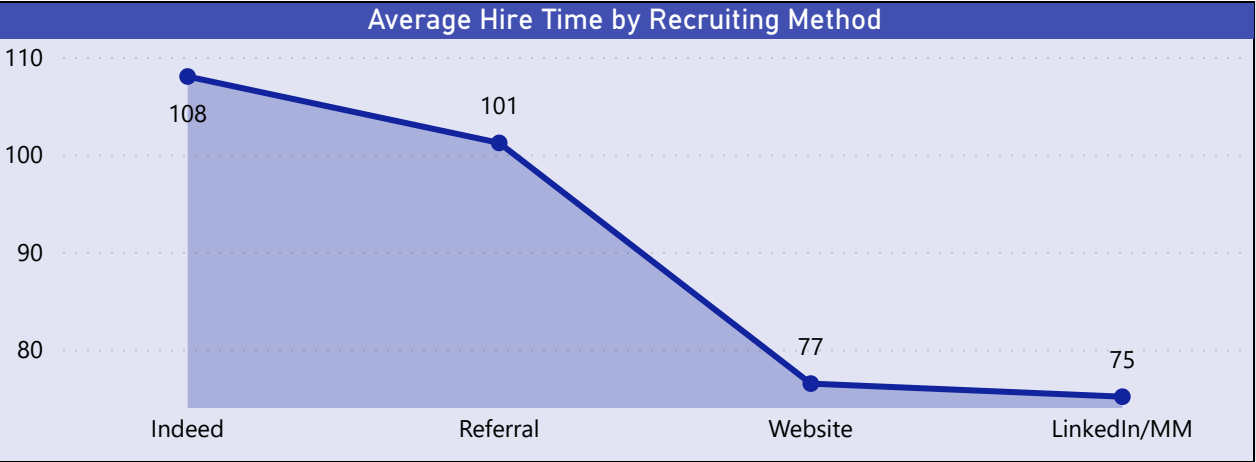
Started Last Month

Date

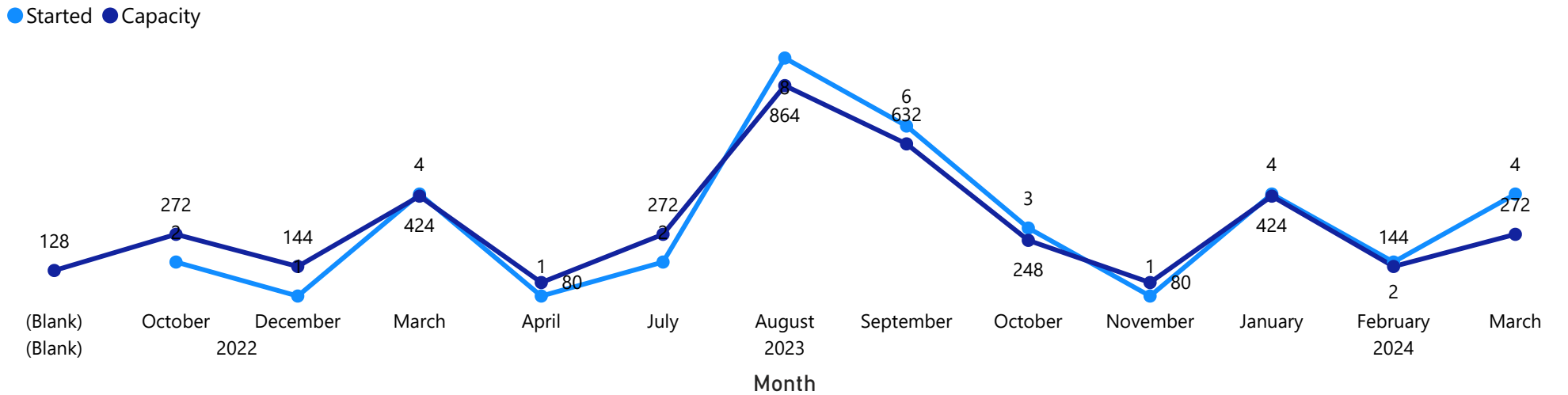
January 2024

Month Summary by Recruiting Method								
Recruiting	Total	Rejected	Declined	In Discussion	Offers Pending	Hired	% Hired	Acceptance Rate
LinkedIn/MM	7	1		4		2	29%	100%
Website	7	5		2				
LinkedIn/MM	1			1				
Referral	3	1		1		1	33%	100%
Total	18	7		8		3	17%	100%

Month Summary by Credential Type								
Credential	Total	Rejected	Declined	In Discussion	Offers Pending	Hired	% Hired	Acceptance Rate
LPC	5	1		4				
LCSW	3			2		1	33%	100%
LPC-A	3	1		2				
LMSW	3	2				1	33%	100%
Operational	1	1						
PMHNP	3	2				1	33%	100%
Total	18	7		8		3	17%	100%



Providers Started and Capacity Added by Month



Year, Month

2024 (Year) + January (Month)

Credential Type

Select all

Counseling

Psych

4

Started

424

Capacity added @ Full Ramp

3

Full Time Hired

1

Part Time Hired

49

In Discussion

--

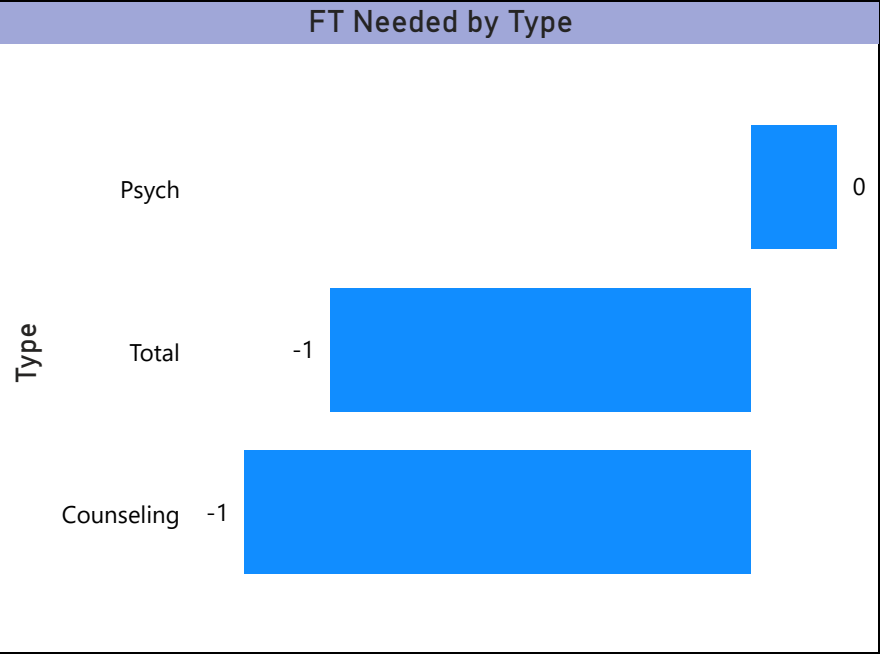
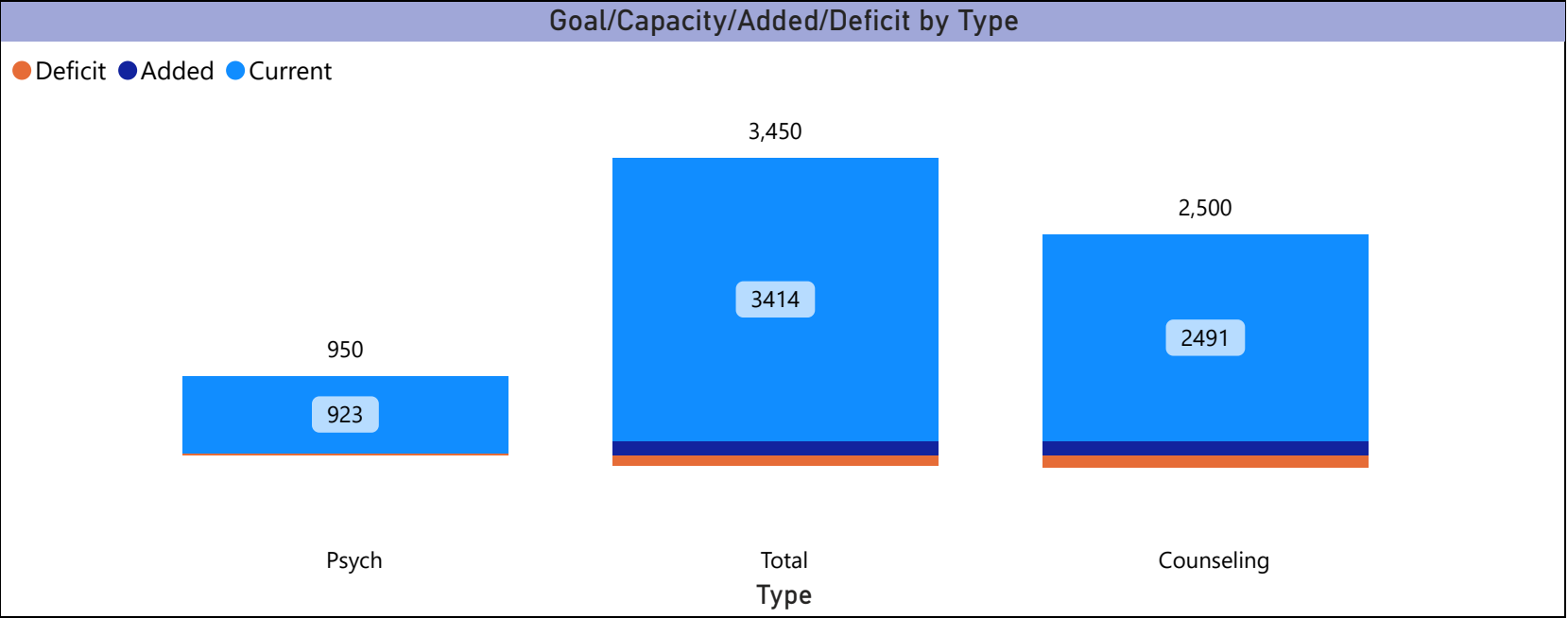
Offers Pending

Providers - Hired

Credential Type	Name	Credentials	Recruiting Method	Capacity Added @ Full Ramp	Hours PW
Counseling	Montoyia Key	LPC	Referral	128	32
	Peter Moore	LCSW	LinkedIn/MM	40	10
	Total			168	42
Psych	Becky Hamner	FNP	Referral	128	32
	Kateri Hendrickson	PMHNP	Referral	128	32
	Total			256	64
Total				424	106

Providers - In Pipeline

Credential Type	Name	Status	Credentials	Recruiting Method	Hours PW	Capacity added @ Full Ramp
	Ijeoma Ikeh	Discussion	PMHNP	LinkedIn/MM	20	80
	Sabah Choudry	Discussion	PMHNP	LinkedIn/MM	32	128
	Total				52	208
Counseling	Corey Lohr	Discussion	LPC-A	Website	20	80
	Dianne Watt	Discussion	LPC-A	refferal	16	64
	Ebony Blue	Discussion	LPC	LinkedIn/MM	32	128
	Eddie Reyes	Discussion	LPC	LinkedIn/MM	20	80
	Elacha Roman	Discussion	LMSW	Referral	16	64
	Habiba Salim	Discussion	LPC	LinkedIn/MM	20	80
	Jesse Dellis	Discussion	LPC	Website	20	80
	Joy snooky	Discussion	LPC	LinkedIn/MM	32	128
	Kelly Maney	Discussion	LMSW	LinkedIn/MM	16	64
	Kira Rilev	Discussion	LMSW	Referral	32	128



Year	Counseling Initial	Counseling F/Up	Total_Counselling	Psych Initial	Psych F/Up	Total_Psych	Total
☐ 2022	143.07	609.93	753	332.89	406.86	740	1,492.75
December	143.07	609.93	753	332.89	406.86	740	1,492.75
☐ 2023	2,980.48	14,471.77	17452	4,763.39	6,169.36	10933	28,385.00
January	159.93	681.82	842	296.55	362.45	659	1,500.75
February	155.70	709.30	865	301.84	368.91	671	1,535.75
March	194.04	883.96	1078	378.45	462.55	841	1,919.00
April	253.18	1,079.33	1333	425.70	520.30	946	2,278.50
May	186.06	1,142.94	1329	475.65	581.35	1057	2,386.00
June	158.34	972.66	1131	485.76	618.24	1104	2,235.00
July	132.21	884.79	1017	452.98	576.52	1030	2,046.50
August	237.12	1,244.88	1482	480.70	611.80	1093	2,574.50
September	274.40	1,440.60	1715	407.44	518.56	926	2,641.00
October	499.10	1,996.40	2496	461.70	564.30	1026	3,521.50
November	400.86	1,826.14	2227	346.20	519.30	866	3,092.50
December	329.55	1,608.96	1939	250.43	465.08	716	2,654.00
☐ 2024	1,313.35	7,703.17	9016	1,715.65	2,617.35	4333	13,335.55
Total	4,363.91	22,874.84	27239	6,442.30	9,224.20	15667	42,905.25