

MADHAV EMCOMMERCE SALES DASHBOARD

Qtr 1

Qtr 2

Qtr 3

Qtr 4

All

Sum of Amount

438K

Sum of Quantity

6K

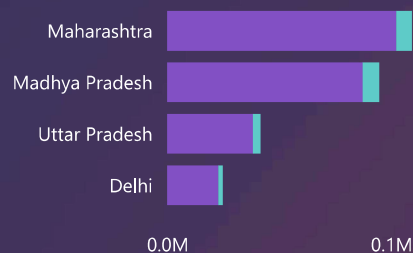
Sum of Profit

37K

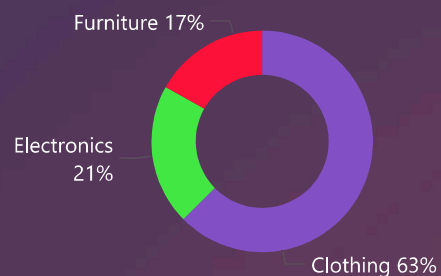
Sum of AOV

121K

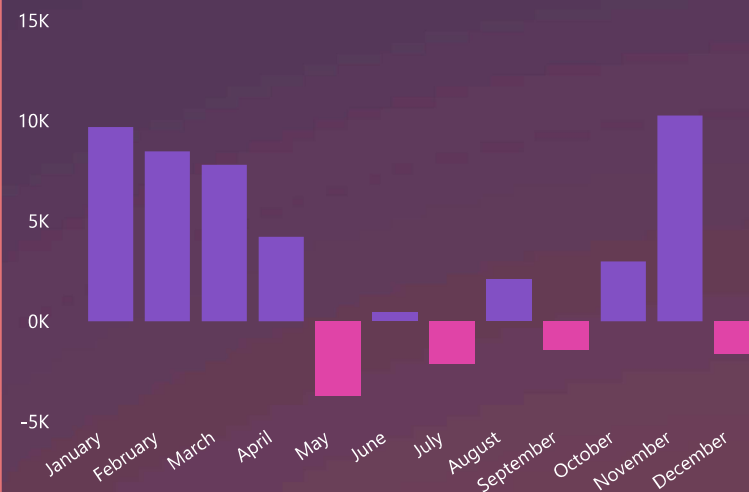
Sum of Amount and Sum of Profit by State



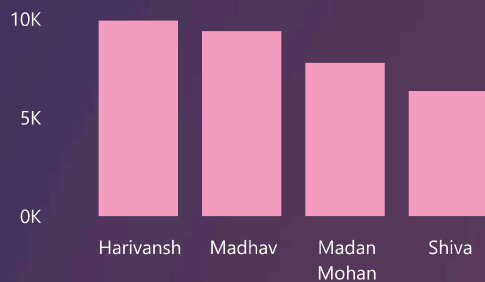
Sum of Quantity by Category



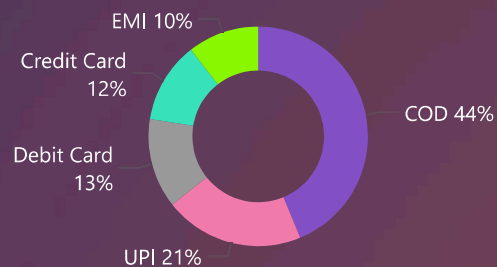
Sum of Profit by Month



Sum of Amount by CustomerName



Sum of Quantity by PaymentMode



Sum of Profit by Sub-Category

