

Credit Card Transaction Report

Revenue
55.3M

Total Interest
7.8M

Count
656K

Amount
44.5M

Q4

Q3

Q2

Q1

Week_Start_Date

All

Silver

Blue

Gold

Plati...

F

M

Med

Low

High

Card_Category	Sum of Revenue	Sum of Total_Trans_Amt	Sum_Interest_Earned
---------------	----------------	------------------------	---------------------

Blue	46139398	36957875	6495888
------	----------	----------	---------

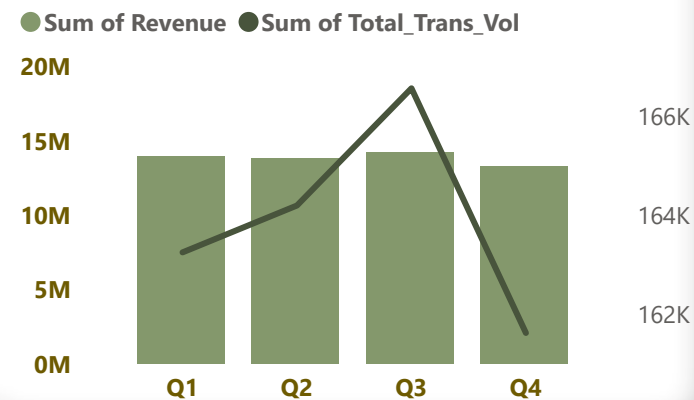
Silver	5586332	4586746	812081
--------	---------	---------	--------

Gold	2454072	2024078	373784
------	---------	---------	--------

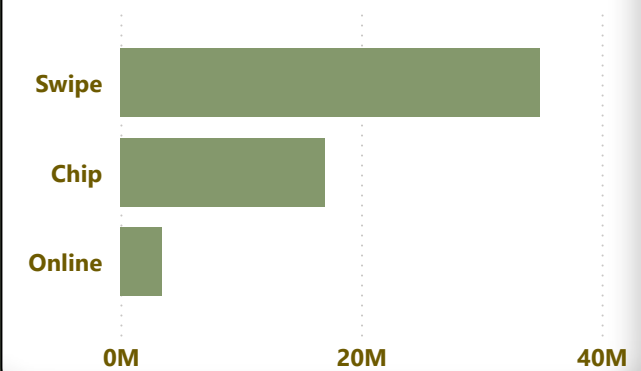
Platinum	1135608	953314	161629
----------	---------	--------	--------

Total	55315410	44522013	7843382
-------	----------	----------	---------

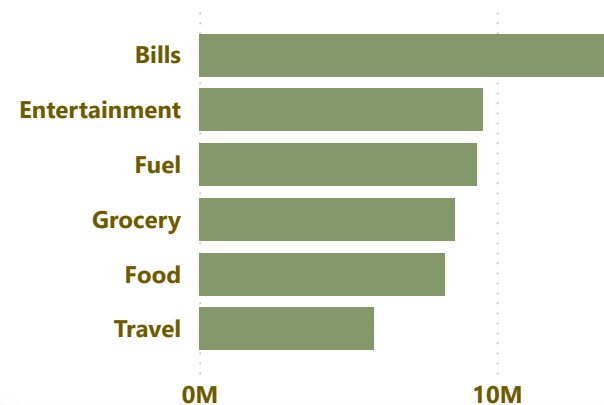
Sum of Revenue and Sum of Total_Trans_Vol by Qtr



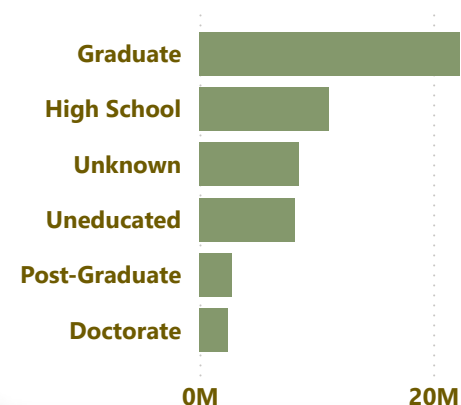
Sum of Revenue by Use Chip



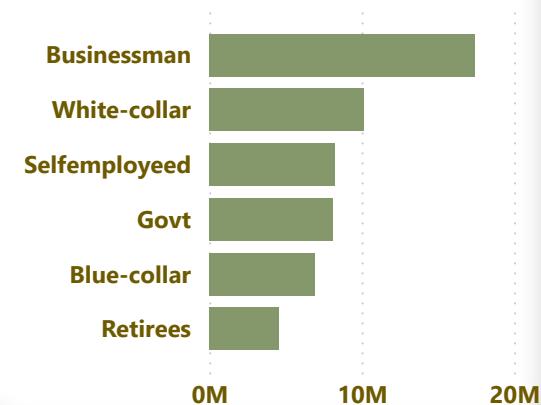
Sum of Revenue by Exp Type



Sum of Revenue by Education_Level



Sum of Revenue by Customer_Job



Sum of Revenue by Card_Category

