

Credit Card Customer Report

Revenue	Amount	Income	CSS
111M	89M	576M	3.19

Q2	Q3	Q1	Q4
----	----	----	----

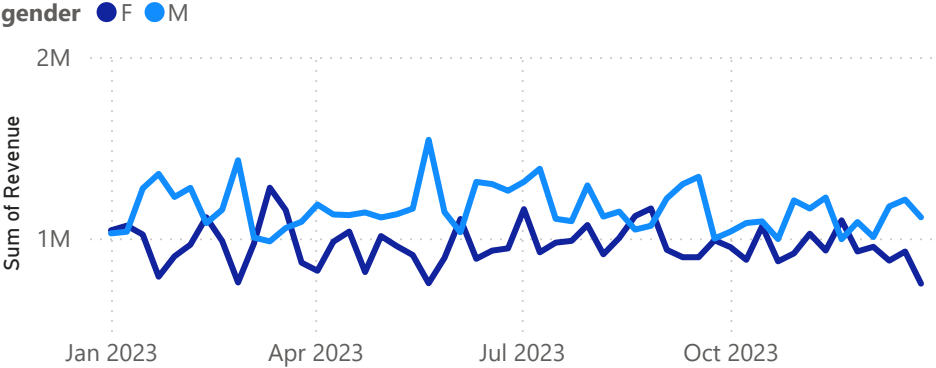
week_start_date

All

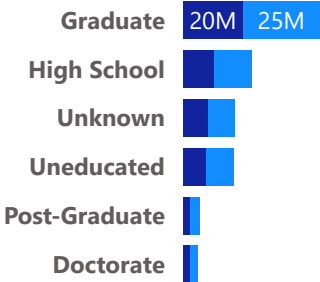
Silver	Blue	Gold	Platinum
--------	------	------	----------

M	F
60.44M	50.19M

Sum of Revenue by Year, Month, Day and gender

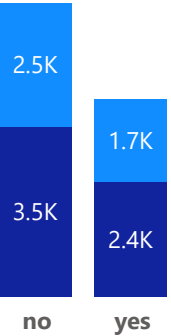


Sum of Revenue by education_level and gender

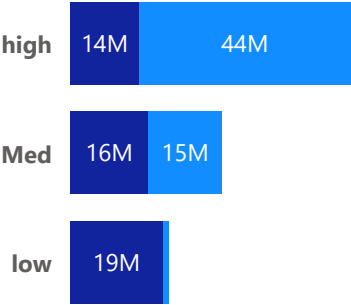


customer_job	Sum of Revenue	Sum of total_trans_amt	Sum of interest_earned
Blue-collar	13808557	10977676	19,05,601.14
Businessman	34775665	28570824	50,78,780.62
Govt	16223403	13015750	23,20,032.74
Retirees	9070368	7246240	12,60,718.48
Selfemployee	16523516	12790052	22,39,483.62
Total	110630820	89044026	1,56,86,764.46

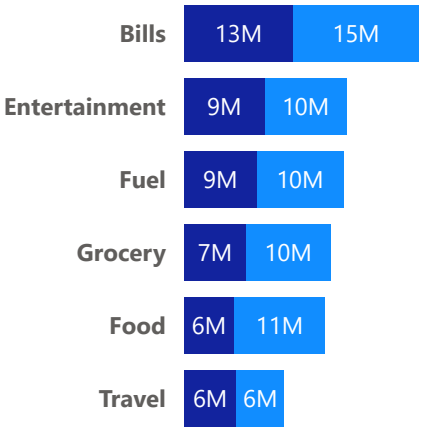
Count of client_num by car_owner and gender



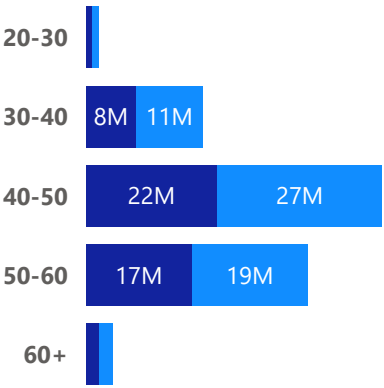
Sum of Revenue by income_group and gender



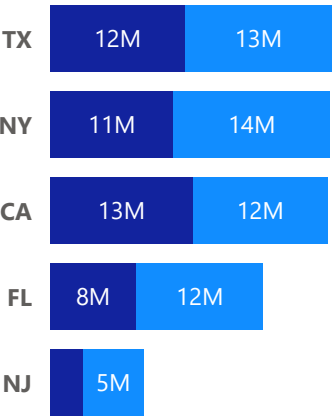
Revenue by exp_type



Sum of Revenue by Age_group and gender



Top 5 States



Sum of Revenue by dependent_coun...

