



BANK LOAN REPORT | SUMMARY



SUMMARY

OVERVIEW

DETAILS

GRADE

All

STATE

All

PURPOSE

All

TOTAL LOAN APPLICATIONS

38.6K

MTD

4.3K

MoM

6.9%

TOTAL FUNDED AMOUNT

\$435.8M

MTD

\$54.0M

MoM

13.04%

TOTAL AMOUNT RECIEVED

\$473.1M

MTD

\$58.1M

MoM

15.84%

AVG INTEREST RATE

12.05%

MTD

12.4%

MoM

3.47%

AVG DTI

13.33%

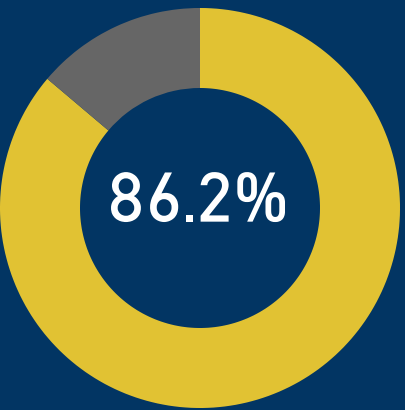
MTD

13.7%

MoM

2.73%

Total Good Loan Issued



Good Loan Applications

33.2K

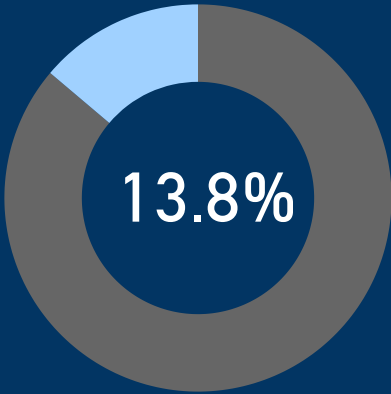
Good Loan Amount Received

\$435.8M

Good Loan Funded Amount

\$370.2M

Total Bad Loan Issued



Bad Loan Applications

5.3K

Bad Loan Amount Received

\$37.3M

Bad Loan Funded Amount

\$65.5M

LOAN STATUS

loan_status	Total Loan Applications	Total Funded Amount	Total Amount Received	MTD Funded Amount	MTD amount Received	Avg Interest Rate	AVG DTI
Current	1098	\$1,88,66,500	\$2,41,99,914	\$39,46,625	\$49,34,318	15.10%	14.72%
Charged Off	5333	\$6,55,32,225	\$3,72,84,763	\$87,32,775	\$53,24,211	13.88%	14.00%
Fully Paid	32145	\$35,13,58,350	\$41,15,86,256	\$4,13,02,025	\$4,78,15,851	11.64%	13.17%
Grand	38576	\$43,57,57,075	\$47,30,70,933	\$5,39,81,425	\$5,80,74,38	12.05%	13.33%



BANK LOAN REPORT | OVERVIEW



SUMMARY

OVERVIEW

DETAILS

SELECT MEASURE

Total Loan Applications

GRADE

All

STATE

All

GOOD VS BAD LOAN

All

TOTAL LOAN APPLICATIONS

38.6K

MTD

4.3K

MoM

6.9%

TOTAL FUNDED AMOUNT

\$435.8M

MTD

\$54.0M

MoM

13.04%

TOTAL AMOUNT RECIEVED

\$473.1M

MTD

\$58.1M

MoM

15.84%

AVG INTEREST RATE

12.05%

MTD

12.4%

MoM

3.47%

AVG DTI

13.33%

MTD

13.7%

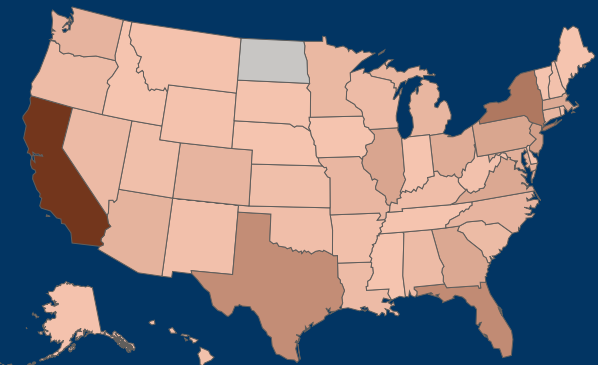
MoM

2.73%

Total Loan Applications by Month

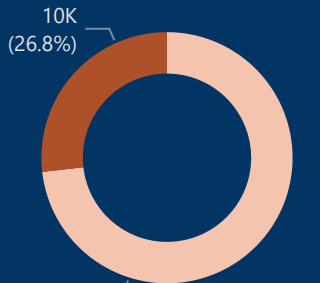


Total Loan Applications by State

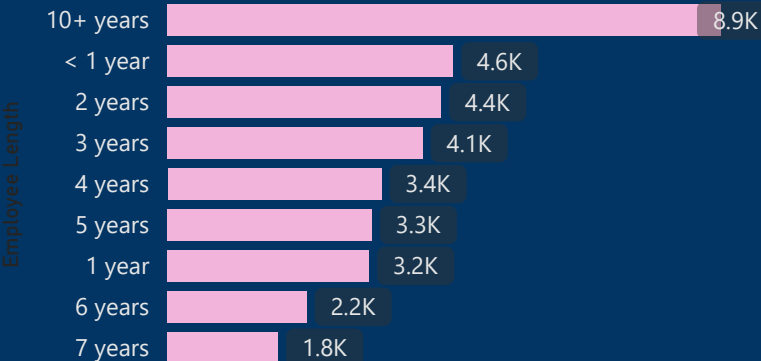


Total Loan Applications by Term

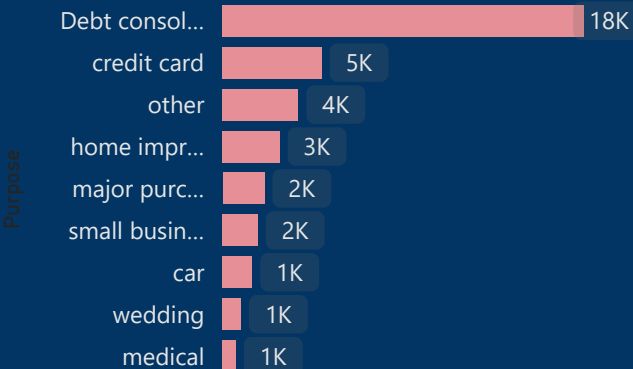
Term 36 months 60 months



Total Loan Applications by Employee Length



Total Loan Applications by Purpose



Total Loan Applications by Home Ownership





BANK LOAN REPORT | DETAILS



SUMMARY

OVERVIEW

DETAILS

SELECT MEASURE

Total Loan Applications

GRADE

All

STATE

All

GOOD VS BAD LOAN

All

TOTAL LOAN APPLICATIONS

38.6K

MTD

4.3K

MoM

6.9%

TOTAL FUNDED AMOUNT

\$435.8M

MTD

\$54.0M

MoM

13.04%

TOTAL AMOUNT RECIEVED

\$473.1M

MTD

\$58.1M

MoM

15.84%

AVG INTEREST RATE

12.05%

MTD

12.4%

MoM

3.47%

AVG DTI

13.33%

MTD

13.7%

MoM

2.73%

id	Home Ownership	Purpose	Grade	Sub Grade	Issue Date	Total Funded Amount	Sum of Interest Rate	Total Amount Received	Sum of installment
802401	RENT	Debt consolidation	F	F1	11 July 2021	\$35,000	0.20	\$23,396	1,305.19
737345	OWN	Debt consolidation	G	G1	11 April 2021	\$35,000	0.20	\$6,457	1,302.69
741236	MORTGAGE	Debt consolidation	E	E5	11 May 2021	\$35,000	0.20	\$39,727	1,295.21
810107	RENT	Debt consolidation	E	E4	11 July 2021	\$35,000	0.19	\$27,049	1,288.10
872736	MORTGAGE	Debt consolidation	E	E4	11 September 2021	\$35,000	0.19	\$45,955	1,288.10
1038229	RENT	Debt consolidation	E	E2	11 December 2021	\$35,000	0.19	\$46,206	1,283.50
879702	RENT	Debt consolidation	E	E1	11 September 2021	\$35,000	0.19	\$45,958	1,276.60
936915	RENT	Debt consolidation	E	E1	11 October 2021	\$35,000	0.19	\$37,414	1,276.60
1025160	MORTGAGE	Debt consolidation	E	E1	11 November 2021	\$35,000	0.19	\$45,279	1,276.60
755241	RENT	credit card	E	E2	11 May 2021	\$35,000	0.18	\$44,791	1,272.20
971188	MORTGAGE	Debt consolidation	D	D5	11 October 2021	\$35,000	0.18	\$45,710	1,269.73
988119	MORTGAGE	Debt consolidation	D	D5	11 November 2021	\$35,000	0.18	\$36,545	1,269.73
991612	RENT	credit card	D	D5	11 October 2021	\$35,000	0.18	\$36,864	1,269.73
995368	RENT	Debt consolidation	D	D5	11 October 2021	\$35,000	0.18	\$42,529	1,269.73
796251	OWN	Debt consolidation	E	E1	11 July 2021	\$35,000	0.18	\$45,546	1,265.16
700298	MORTGAGE	small business	E	E5	11 March 2021	\$35,000	0.18	\$45,476	1,263.23
880667	MORTGAGE	Debt consolidation	D	D4	11 September 2021	\$35,000	0.18	\$44,914	1,257.98
965848	MORTGAGE	house	D	D4	11 October 2021	\$35,000	0.18	\$43,300	1,257.98
758869	MORTGAGE	Debt consolidation	D	D5	11 May 2021	\$35,000	0.17	\$44,450	1,256.40