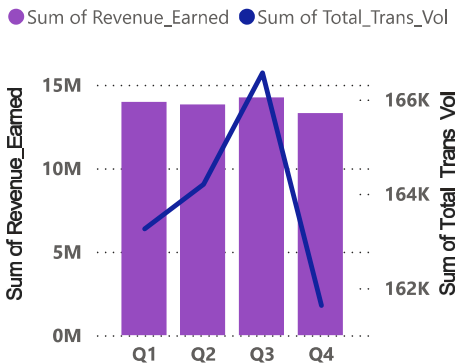


Credit Card Transactions

Starting Date of Week

All

Revenue_Earned and Total_Trans_Vol by Qtr



Q4 Q3 Q2 Q1

F M

Silver Blue Gold Platinum

Medium income Low income High income

Earned Revenue

55M

Earned Interest

7.84M

Transaction Amount

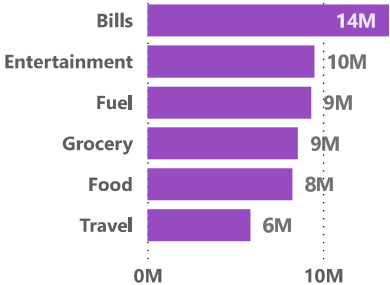
45M

Transaction Count

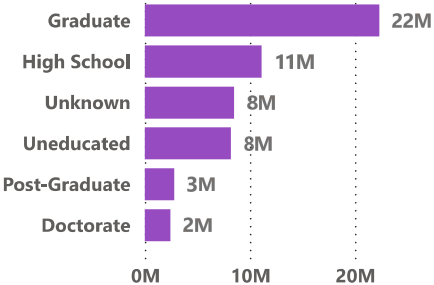
656K

Card_Category	Sum of Revenue_Earned	Sum of Total_Trans_Amt	Sum of Interest_Earned
Blue	46139398	36957875	64,95,887.74
Gold	2454072	2024078	3,73,784.16
Platinum	1135608	953314	1,61,629.05
Silver	5586332	4586746	8,12,081.28
Total	55315410	44522013	78,43,382.23

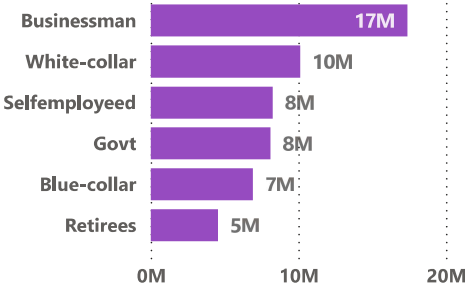
Revenue_Earned by Expenditure



Revenue_Earned by Education Basis



Revenue_Earned by Job



Revenue_Earned by Card Category

