



Employee Attrition Analysis

Number of employees
1470

Attrition Count
237

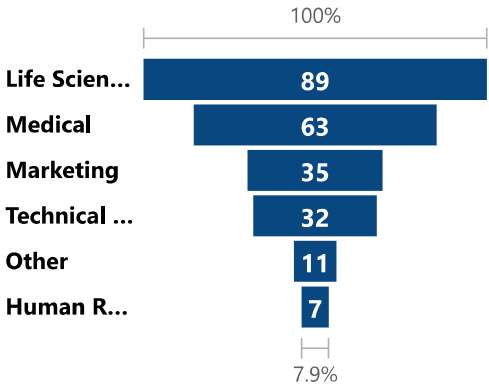
Attrition Rate
16.1%

Average Age
36.9

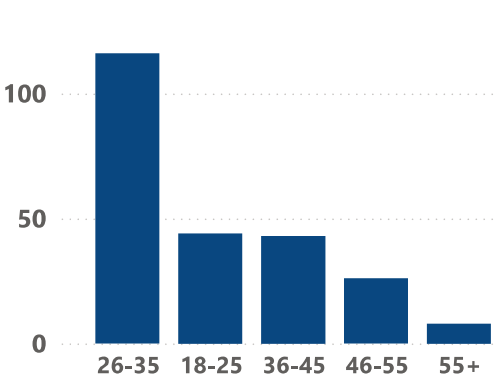
Average Monthly Income
6.5K

Average year at company
7.0

Attrition% by EducationField



Attrition% byAge



JobRole	1	2	3	4	Total
Healthcare Representative	2	2	1	4	9
Human Resources	5	2	3	2	12
Laboratory Technician	20	8	21	13	62
Manager	1	2	1	1	5
Manufacturing Director	2	2	4	2	10
Research Director	0	1	1	0	2
Research Scientist	13	10	15	9	47
Sales Executive	16	9	18	14	57
Sales Representative	7	10	9	7	33
Total	66	46	73	52	237

Department

All

Gender

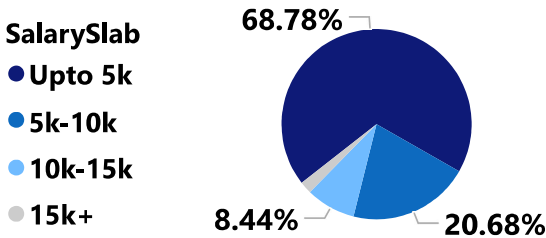
Male

150

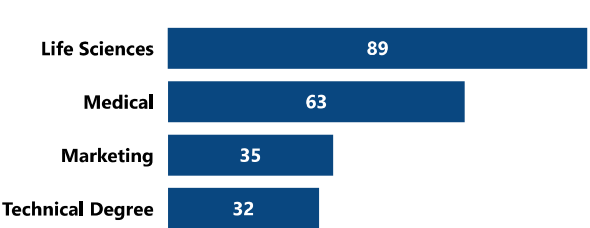
Female

87

Attrition% by Salary Slab



Attrition% by Education



Attrition% by Year of employment

